# NORTH DAKOTA BOARD OF NURSING



## NURSING EDUCATION ANNUAL REPORT

FISCAL YEAR 2020-2021

The North Dakota Board of Nursing is recognized by the United States Department of Education as the state approval agency for nurse education in North Dakota.

www.ndbon.org

### FISCAL YEAR 2020-2021 ANNUAL REPORT OF NORTH DAKOTA BOARD OF NURSING APPROVED NURSING EDUCATION PROGRAMS

Section 1 Page 3	Nursing Program Statistics
Tage 5	Nursing Program Approval and Accreditation Status
	<ul> <li>Admissions Data         <ul> <li>Practical Nursing Program Application and Admissions</li> <li>Practical Nursing Program Admission Trends</li> <li>Associate Degree Nursing Program Application and Admissions</li> <li>Associate Degree Nursing Program Admission Trends</li> <li>Baccalaureate Nursing Program Applications and Admissions</li> <li>Baccalaureate Nursing Program Admission Trends</li> </ul> </li> </ul>
	<ul> <li>Enrollment History Data</li> <li>Practical Nursing Program Enrollment History</li> <li>Registered Nursing Program Enrollment History</li> <li>Master's Nursing Program Enrollment History</li> <li>Doctorate Level Nursing Program Enrollment History</li> </ul>
	<ul> <li>Detailed Enrollment for ND Nursing Programs         <ul> <li>Ladder Enrollment</li> <li>Detailed Certificate PN Program Enrollment</li> <li>Detailed Associate Degree PN Program Enrollment</li> <li>Detailed Baccalaureate Degree Nursing Program Enrollment</li> <li>Detailed Associate Degree Nursing Program Enrollment</li> <li>Detailed Master's Degree Program Enrollment</li> <li>Detailed Doctoral Degree Program Enrollment</li> </ul> </li> </ul>
	<ul> <li>Graduates <ul> <li>Certificate Practical Nurse Graduates</li> <li>Graduation Trends</li> </ul> </li> <li>Associate Degree Practical Nurse Program <ul> <li>Basic &amp; LPN to AASPN</li> <li>Five Year Graduation Trends</li> </ul> </li> <li>Associate Degree Graduates for RN Licensure <ul> <li>LPN/AASPN-ASN</li> <li>LPN/PN-AASN</li> <li>Graduation Trends</li> </ul> </li> <li>Baccalaureate Degree Graduates for RN Licensure <ul> <li>Basic</li> <li>LPN to BSN</li> <li>Diploma to BSN</li> <li>ADN to BSN</li> <li>Five Year Graduation Trends</li> </ul> </li> </ul>

- Graduate Level Program Graduates
  - -
  - Master's Program Graduation Trends -
  - -Doctorate Program Graduation Trends

#### **Program NCLEX® Pass Rates**

- Fiscal Year PN Program First Time Candidate Pass Rates
- Fiscal Year RN Program First Time Candidate Pass Rates

#### **Nursing Faculty Data Summary** •

- Highest Level of Faculty Preparation -
- Faculty Position Openings -
- Faculty Demographic Information -
- **Clinical Practice Sites** •

Section 2

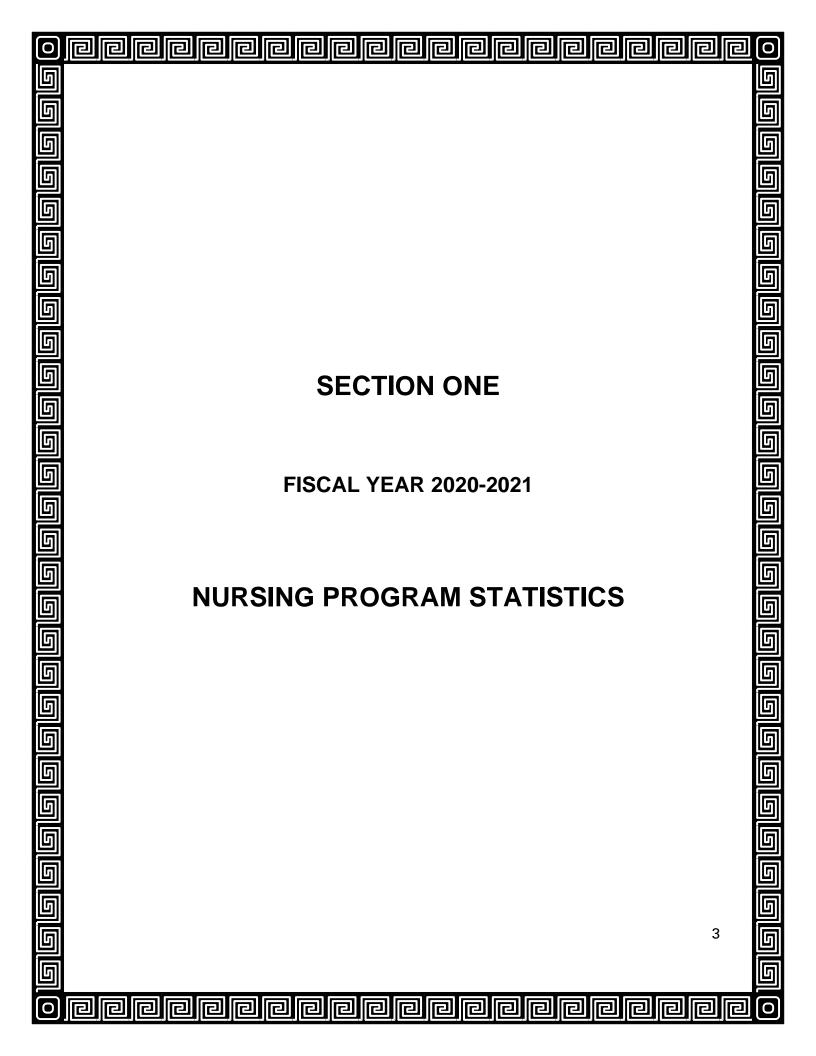
#### **Board Approved Nursing Education Programs**

Page 37

- Overview of Data Collected for Report: NDAC, NDCC, USDOE . Requirements
- Summary of Major Programmatic Changes •
- Summary of Survey/Compliance Reports •
- Budgetary Overview Summary •
- Program Specific Comments

Section 3 Page 45

**Board Recognized Distance Nursing Education Programs** 



### Nursing Program Approval and Accreditation Status

Nursing Program Approval and Accreditation Status									
Program	NDBON Approval Term	COA Accreditation	CCNE Accreditation	ACEN Accreditation	Year of Initial	Most Recent Action	Next National Evaluation		
Dakota Nursing Program Consortium (Certificate PN) WSC, LRSC, DCB, BSC	April 2019- 2024 Onsite Survey								
Dakota Nursing Program Consortium (ADN) WSC, LRSC, DCB, BSC	April 2019- 2024 Onsite Survey			LRSC X BSC X	2015 2015	2021 2021	Fall 2028 Fall 2028		
Dickinson State University (AASPN)	November 2016- January 2022 Onsite Survey			Х	1995	2018	Fall 2023		
Dickinson State University (BSN)	November 2016- January 2022 Onsite Survey			Х	1989	2018	Fall 2021		
Minot State University (BSN)	April 2021- 2026 Onsite Survey		Х		2020 Previously accredited by ACEN starting 1981	2020	Spring 2025		
North Dakota State College of Science (AASPN)	April 2021- 2026 Paper/Interim Survey			Х	1991	2020	Fall 2027		
North Dakota State College of Science (ASN)	April 2021- 2026 Paper/Interim Survey			Х	2017	2018	Fall 2022		
North Dakota State University (BSN)	May 2017- July 2022 Onsite Survey		Х		2006	2015	Fall 2025		

Program	NDBON Approval Term	COA Accreditation	CCNE Accreditation	ACEN Accreditation	Year of Initial	Most Recent Action	Next National Evaluation
North Dakota State University (DNP)	May 2017- July 2022 Onsite Survey		Х		2011	2015	Fall 2025
Rasmussen University (BSN)	October 2020-2025 Onsite		х		2014	2019	Spring 2029
Sitting Bull College (ASPN)	January 2021-2026 Onsite Survey						
University of Jamestown (BSN)	January 2020-2025 Onsite Survey		X		2017 Previously accredited by ACEN starting 1971	2017	Fall 2022
University of Mary (BSN)	January 2017- 2022 Onsite Survey		Х		2003	2018	Spring 2028
University of Mary (DNP)	January 2017- 2022 Onsite Survey		Х		2015	2020	Fall 2030
University of North Dakota (BSN)	January 2021-2026 Paper/Interim Survey		Х		2001	2020	Spring 2030
University of North Dakota (MSN)	January 2021-2026 Paper/Interim Survey		X		2001	2020	Fall 2030
University of North Dakota (DNAP)	January 2021-2026 Paper/Interim	Х				2011	December 2020

Information obtained from <u>CCNE: Find Accredited Programs (aacnnursing.org)</u> and <u>https://www.acenursing.org/</u> and program catalogs and handbooks. This information does not include candidacy status.

### ADMISSIONS DATA

### ASSOCIATE DEGREE AND CERTIFCATE PRACTICAL NURSING PROGRAM APPLICATIONS AND ADMISSIONS

PRACTICAL NURSING PROGRAM APPLICATIONS AND ADMISSIONS	Dickinson State University	ND State College of Science	Sitting Bull College	Dakota Nursing Program - BSC	Dakota Nursing Program –DCB	Dakota Nursing Program-LRSC	Dakota Nursing Program - WSC	Totals
Total number of admission slots	50	88	10	72	80	56	40	396
Basic applications received	102	95	3	111	95	74	53	533
Total number of qualified Applicants	86	69	3	75	57	54	44	388
Basic qualified applicants accepted	86	69	3	69	57	54	37	375
Basic qualified applicants not accepted	16	0	0	6	2	0	9	33
Qualified applicants accepted but declined admission	37	7	0	8	6	4	3	65
Total number of qualified applicants who were accepted enrolled in the program	49	55	3	61	49	50	41	308
Number of Qualified Advanced Standing Applicants (paramedic to certificate PN)	0	0	0	0	0	4	0	4
Total Number of Qualified Advanced Standing Applicants to be admitted	0	0	0	0	0	4	0	4
Total Number of Qualified Advanced Standing Applicants Accepted	0	0	0	0	0	4	0	4
Total Number of Qualified Advanced Standing Applicants Not Accepted	0	0	0	0	0	0	0	0
Total Number of Qualified Advanced Standing Applicants Accepted, but declined admission	0	0	0	0	0	0	0	0
Total Number of Qualified Applicants Accepted for Advanced Standing Enrolled	0	0	0	0	0	4	0	4
Total Admissions	49	55	3	61	49	54	41	312

PRACTICAL NURSING PROGRAM ADMISSION TRENDS	FY 2016- 2017	FY 2017- 2018	FY 2018- 2019	FY 2019- 2020	FY 2020- 2021
Dickinson State University	44	43	43	43	49
North Dakota State College of Science	57	73	61	51	55
Sitting Bull College	4	2	6	3	3
United Tribes Technical College	15	11	8	0*	0*
Dakota Nursing Program, Bismarck State College	36	44	49	55	61
Dakota Nursing Program, Dakota College at Bottineau	45	47	52	49	49
Dakota Nursing Program, Lake Region State College	47	56	53	61	54
Dakota Nursing Program, Williston State College	27	24	33	33	41
TOTAL	275	300	305	295	312

### ASSOCIATE DEGREE AND CERTIFICATE PRACTICAL NURSING PROGRAM ADMISSION TRENDS

\* Program closed.

ASSOCIATE DEGREE RIVINO						
ASSOCIATE DEGREE REGISTERED NURSING PROGRAM APPLICATIONS AND ADMISSIONS	Dakota Nursing Program - BSC	Dakota Nursing Program –DCB	Dakota Nursing Program-LRSC	Dakota Nursing Program- WSC	ND State College of Science	TOTAL
Total Number of Admission Slots	48	56	56	24	46	230
Total Number of Basic Applications	44	46	50	32	70	242
Total Number of Qualified Basic Applicants	38	35	44	28	43	188
Total Number of Qualified Basic Applicants Accepted	37	35	44	25	24	165
Basic Qualified Applications Not Accepted	1	0	0	3	19	23
Total Basic Qualified Applicants Who Were Accepted, declined admission	3	1	7	1	6	18
Total Basic Qualified Applicants Who Were Accepted Enrolled in the Program	34	34	37	24	24	153
Total Number of Applicants for Advanced Standing	14	19	25	3	40	101
Number of Qualified Advanced Standing Applicants to be admitted	11	10	13	2	33	69
Total Number of Qualified Advanced Standing Applicants Accepted	11	10	13	1	22	57
Total Number of Qualified Advanced Standing Applicants Not Accepted	0	0	0	1	11	12
Total Number of Qualified Advanced Standing Applicants Accepted, but declined admission	2	0	1	0	4	7
Total Number of Qualified Applicants Accepted for Advanced Standing Enrolled	9	10	12	1	22	54
Total Admissions	43	44	49	25	46	207

### ASSOCIATE DEGREE RN NURSING PROGRAM APPLICATIONS AND ADMISSIONS

ASSOCIATE DEGREE REGISTERED NURSING PROGRAMS ADMISSION TRENDS	FY 2016-17	FY 2017-18	FY 2018-19	FY 2019-20	FY 2020-21
Dakota Nursing Program, Bismarck State College	25	27	38	32	43
Dakota Nursing Program, Dakota College at Bottineau	22	36	40	41	44
Dakota Nursing Program, Lake Region State College	30	39	49	43	49
Dakota Nursing Program, Williston State College	26	18	19	21	25
North Dakota State College of Science	19	41	11	39	46
TOTAL	122	161	157	176	207

### ASSOCIATE DEGREE RN NURSING PROGRAM ADMISSION TRENDS

### BACCALAUREATE DEGREE NURSING PROGRAM APPLICATIONS AND ADMISSIONS

BACCALAUREATE DEGREE REGISTERED NURSING PROGRAM APPLICATIONS AND ADMISSIONS	Dickinson State University	University of Jamestown	Minot State University	ND State University	Rasmussen University	University of Mary	University of North Dakota	TOTAL
Total Number of Admission Slots	0	40	78	265	128	76	128	715
Total Number of Basic Applications	0	33	54	270	57	87	187	688
Total Number of Qualified Basic Applicants	0	28	49	249	57	71	175	629
Total Number of Qualified Basic Applicants Accepted	0	28	39	221	57	68	128	541
Basic Qualified Applications Not Accepted	0	5	7	28	0	3	147	190
Total Basic Qualified Applicants Who Were Accepted, declined admission	0	0	2	16	11	5	0	34
Total Basic Qualified Applicants Who Were Accepted Enrolled in the Program	0	28	39	205	46	66	128	512
Total Number of Applicants for Advanced Standing	31	0	17	50	0	54	33	185
Number of Qualified Advanced Standing Applicants to be admitted	26	0	17	45	0	52	30	170
Total Number of Qualified Advanced Standing Applicants Accepted	26	0	17	43	0	52	30	168
Total Number of Qualified Advanced Standing Applicants Not Accepted	5	0	0	2	0	2	0	9
Total Number of Qualified Advanced Standing Applicants Accepted, but declined admission	11	0	3	5	0	9	9	37
Total Number of Qualified Applicants Accepted for Advanced Standing Enrolled	15	0	14	38	0	43	21	131
Total Admissions	15	28	53	243	46	109	149	643

### BACCALAUREATE DEGREE NURSING PROGRAM ADMISSION TRENDS

BACCALAUREATE DEGREE REGISTERED NURSING PROGRAM ADMISSION TRENDS	FY 2016-17	FY 2017-18	FY 2018-19	FY 2019-20	FY 2020-21
Dickinson State University	19	16	21	23	15
University of Jamestown	22	28	21	17	28
Minot State University	60	58	64	59	53
North Dakota State University	233	222	260	249	243
Rasmussen University	0	27	34	29	46
University of Mary	126	112	119	105	109
University of North Dakota	137	110	145	149	149
TOTAL	639	612	706	671	643

### **ENROLLMENT DATA**

### ASSOCIATE DEGREE AND CERTIFICATE PRACTICAL NURSING PROGRAM ENROLLMENT HISTORY

PRACTICAL NURSING PROGRAM ENROLLMENT HISTORY	FY2016- 2017	FY2017- 2018	FY2018- 2019	FY2019- 2020	FY2020- 2021
Dickinson State University	58	70	111	76	84
North Dakota State College of Science	126	142	95	109	86
Sitting Bull College	17	14	12	13	18
United Tribes Technical College	23	22	12	0^	0^
Dakota Nursing Program, Bismarck State College	36	44	49	55	61
Dakota Nursing Program, Dakota College at Bottineau	45	47	52	49	49
Dakota Nursing Program, Lake Region State College	47	56	53	61	54
Dakota Nursing Program, Williston State College	27	24	33	33	41
TOTALS	379	419	417	396	393

^ Program closed.

### ASSOCIATE AND BACCALAUREATE DEGREE REGISTERED NURSING PROGRAM ENROLLMENT HISTORY

REGISTERED NURSING PROGRAM ENROLLMENT HISTORY	FY 2016- 2017	FY 2017- 2018	FY 2018- 2019	FY 2019- 2020	FY 2020- 2021
Dickinson State University	35	35	39	46	36
University of Jamestown	94	79	64	62	64
Minot State University	134	138	141	145	147
North Dakota State University	596	575	629	640	654
University of Mary	128	129	272	246	276
University of North Dakota	371	259	346	333	347
Dakota Nursing Program, Bismarck State College	25	27	38	32	43
Dakota Nursing Program, Dakota College at Bottineau	13	36	40	41	44
Dakota Nursing Program, Lake Region State College	30	39	49	43	49
Dakota Nursing Program, Williston State College	26	18	19	21	25
North Dakota State College of Science	19	41	28	24	24
Rasmussen University	-	27	46	43	49
TOTALS	1584	1514	1830	1797	1758

### GRADUATE LEVEL NURSING PROGRAM ENROLLMENT HISTORY

	FY 2016- 2017	FY 2017- 2018	FY 2018- 2019	FY 2019- 2020	FY 2020- 2021
North Dakota State University	47	49	50	50	52
University of Mary	77	71	67	62	72
University of North Dakota	252	253	269	400	444
TOTALS	376	373	386	512	568

### TOTAL ALL DEGREE LEVELS NURSING PROGRAM ENROLLMENT HISTORY

	FY 2016-	FY 2017-	FY 2018-	FY 2019-	FY 2020-
	2017	2018	2019	2020	2021
GRAND TOTAL (Enrollment All Programs)	2339	2306	2633	2705	2719

### DETAILED ENROLLMENT FOR ND NURSING PROGRAMS

### LADDER ENROLLMENT

	Dickinson State University	North Dakota State College of Science	Sitting Bull College	Totals
FULL-TIME	0	57	0	0
PART-TIME	0	29	0	0
TOTAL	0	86	0	0

### Total Ladder Enrollment LPN to AASPN/ASPN

	DNP Bismarck State College	DNP Dakota College at Bottineau	DNP Lake Region State College	DNP Williston State College	North Dakota State College of Science	Totals
FULL- TIME	9	10	12	1	0	32
PART- TIME	0	0	0	0	22	22
TOTAL	9	10	12	1	22	54

#### Total Ladder Enrollment LPN to ADN/ASN (RN)

	Dickinson State University	University of Jamestown	Minot State University	North Dakota State University	University of Mary	University of North Dakota	Rasmussen University	Totals
FULL TIME	26	0	0	0	38	0	4	68
PART TIME	8	0	0	57	2	0	0	67
TOTALS	34	0	0	57	40	0	4	135

### Total Ladder Enrollment- LPN to BSN (RN)

Total Ladder Enrollment- Diploma to BSN

	Dickinson State University	University of Jamestown	Minot State University	North Dakota State University	University of Mary	University of North Dakota	Rasmussen University	Totals
FULL-TIME	0	0	0	0	0	0	0	0
PART-TIME	0	0	0	0	2	0	0	2
TOTALS	0	0	0	0	2	0	0	2

### Total Ladder Enrollment ADN to BSN

	Dickinson State University	University of Jamestown	Minot State University	North Dakota State University	University of Mary	University of North Dakota	Rasmussen University	Totals
FULL TIME	0	0	4	1	3	7	0	22
PART TIME	0	0	10	29	71	21	0	144
TOTALS	0	0	14	30	74	28	0	166

### DETAILED ENROLLMENT FOR ND NURSING PROGRAMS (Includes ladder enrollees)

### **Detailed Certificate PN Program Enrollment**

	TOTAL ENROLLED		М	EN	MINC	RITY
FULL-TIME	PART-TIME	TOTAL	FT	PT	FT	PT
205	0	205	11	0	32	0

#### **Detailed AASPN/ASPN Enrollment**

		SEMES	TER 1-	2					SEMES	rer 3-4	4		
I	TOTAL ENROLLE	D	М	EN	MINOF	RITY		TOTAL ENROLLE	Ð	M	EN	MINO	RITY
FULL- TIME	PART- TIME	TOTAL	FT	PT	FT	PT	FULL- TIME	PART- TIME	TOTAL	FT	PT	FT	PT
86	14	100	5	0	24	7	53	35	88	3	3	11	2

#### DETAILED BACCALAUREATE ENROLLMENT

		SEMES	TER 1	-2					SEMES	TER 3-	4		
1	TOTAL ENROLLE						E	TOTAL ENROLLE		MEN		MINC	DRITY
FULL- TIME	PART- TIME	TOTAL	FT	PT	FT	PT	FULL TIME	PART TIME	TOTAL	FT	PT	FT	PT
6	0	6	1	0	0	0	294	2	296	37	0	34	1

		SEMES	FER 5-6	5				SEMESTER 7-8					
	TOTAL ENROLL					RITY		TOTAL ENROLLE		ME	N	MINORITY	
FULL- TIME	PART- TIME	TOTAL	FT	PT	FT		FULL- TIME	PART- TIME	TOTAL	FT	PT	FT	PT
573	86	659	70	5	60	15	491	127	618	45	16	53	22

### DETAILED ADN/ASN ENROLLMENT

		SEMES	TER 1	-2					SEMES	TER 3-	-4		
	TOTAL ENROLLED MEN MINORIT				RITY		TOTAL ENROLLI		MEN		MINC	DRITY	
FULL- TIME	PART- TIME	TOTAL	FT	PT	FT	PT	FULL TIME	PART TIME	TOTAL	FT	PT	FT	PT
24	0	24	1	0	1	0	161	0	161	6	0	20	0

		SEMES	ΓER 5-6	5					SEMES	TER 7-	8		
	TOTAL ENROLL		ME	N	MINO	RITY		TOTAL ENROLLE		ME	N	MINC	DRITY
FULL- TIME	PART- TIME	TOTAL	FT	PT	FT	PT	FULL- TIME	PART- TIME	TOTAL	FT	PT	FT	PT
0	0	0	0	0	0	0	0	0	0	0	0	0	0

### DETAILED GRADUATE ENROLLMENT GRADUATE LEVEL NURSING PROGRAMS ENROLLMENT

тот	AL ENROLLED	MI	EN	MINORITY		
FULL TIME	PART TIME	TOTAL	FT	PT	FT	PT
171	397	568	38	51	20	106

## GRADUATES

### **Certificate Practical Nurse Program Graduates**

CERTIFICATE PRACTICAL NURSING PROGRAMS	BASIC
Dakota Nursing Program, Bismarck State College	46
Dakota Nursing Program, Dakota College at Bottineau	40
Dakota Nursing Program, Lake Region State College	41
Dakota Nursing Program, Williston State College	28
TOTAL	155

Certificate Fractical Nulse Frograms Total Graduate menus							
CERTIFICATE PRACTICAL NURSING PROGRAMS	2016-2017	2017-2018	2018-2019	2019-2020	2020-2021		
Dakota Nursing Program, Bismarck State College	26	33	43	38	46		
Dakota Nursing Program, Dakota College at Bottineau	18	31	36	34	40		
Dakota Nursing Program, Lake Region State College	26	48	39	32	41		
Dakota Nursing Program, Williston State College	22	20	20	24	28		
TOTAL	92	132	138	128	155		

### **Certificate Practical Nurse Programs Total Graduate Trends**

### Basic/Educational Ladder Advancement Associate Degree Practical Nurse Graduates

ASSOCIATE DEGREE PRACTICAL NURSING PROGRAMS	AASPN-ASPN	LPN-AASPN
Dickinson State University	29	0
North Dakota State College of Science	38	0
Sitting Bull College	3	0
TOTAL	70	0

### Associate Degree Practical Nurse Programs Graduate Trends for the Last Five Years

	FY 2016-2017	FY 2017-2018	FY 2018-2019	FY 2019-2020	FY 2019-2020
Dickinson State University	10	25	26	29	29
North Dakota State College of Science	35	57	23	44	38
Sitting Bull College	3	2	4	3	3
United Tribes Technical College	7	9	8	0*	0*
TOTALS	55	93	61	76	70

\* Program closed

### Basic/Educational Ladder Advancement Associate Degree Graduates for RN Licensure

ASSOCIATE DEGREE RN NURSING PROGRAMS	ADN-ASN	LPN-AASN
Dakota Nursing Program, Bismarck State College	28	8
Dakota Nursing Program, Dakota College at Bottineau	31	9
Dakota Nursing Program, Lake Region State College	35	8
Dakota Nursing Program, Williston State College	22	1
North Dakota State College of Science	24	22
TOTAL	140	48

ASSOCIATE DEGREE RN NURSING PROGRAMS	FY 2016- 2017	FY 2017- 2018	FY 2018- 2019	FY 2019- 2020	FY 2020- 2021
					-
Dakota Nursing Program, Bismarck State College	21	24	32	30	36
Dekete Numiner Dreemen					
Dakota Nursing Program, Dakota College at Bottineau	18	28	33	37	40
Dakota Nursing Program, Lake Region State College	26	37	45	42	43
Dakota Nursing Program, Williston State College	25	18	17	19	23
North Dakota State College of Science	13	12	24	15	46
TOTAL	103	119	151	143	188

### Associate Degree (RN) Programs Graduate Trends

### Baccalaureate Program Graduates for RN Licensure

BACCALAURATE PROGRAMS	BASIC	LPN TO BSN	DIPLOMA TO BSN	ADN TO BSN	TOTAL
Dickinson State University	0	19	0	1	20
University of Jamestown	18	0	0	0	18
Minot State University	41	0	0	16	57
North Dakota State University	153	31	0	19	203
Rasmussen University	20	0	0	0	20
University of Mary	50	8	2	21	81
University of North Dakota	123	0	0	20	143
TOTALS	405	58	2	77	542

	FY 2016- 2017	FY 2017- 2018	FY 2018- 2019	FY 2019- 2020	FY 2020- 2021	
Dickinson State University	16	15	18	21	20	
University of Jamestown	38	32	19	25	18	
Minot State University	56	55	51	55	57	
North Dakota State University	144	209	214	202	203	
Rasmussen University	-	-	5	23	20	
University of Mary	60	82	71	77	81	
University of ND	136	127	154	123	143	
TOTALS	488	553	570	563	563	

### **Baccalaureate Programs Total Graduates for the Last Five Years**

### Age Trend of Graduates from Undergraduate Programs

AGES (in Years)	Certificate PN	AASPN/ ASPN	LPN to AASPN/ ASPN	ADN/ ASN	LPN To ADN/ASN	BSN BASIC	LPN- BSN	Diploma- BSN	ADN- BSN	Totals	Percentage
24 & below	76	45	0	67	15	313	16	0	20	552	58%
25-30	33	14	0	35	17	55	16	0	23	193	20%
31-40	31	9	0	25	9	29	20	0	14	137	14%
41 & above	15	2	0	13	7	8	6	2	20	73	8%
Unknown	0	0	0	0	0	0	0	0	0	0	0%
Total	155	70	0	140	48	405	58	2	77	955	100%

### Graduate-Level Program Graduate Trends

	FY 2016- 2017	FY 2017- 2018	FY 2018- 2019	FY 2019- 2020	FY 2020- 2021
North Dakota State University	11	16	15	13	15
University of Mary	22	25	23	20	17
University of North Dakota	81	89	99	109	28
TOTALS	114	130	137	142	60

### Graduate-Level Program Graduate Numbers by APRN Specialty Role

ROLE	NUMBER GRADUATED PER SPECIALTY*
Nurse Practitioner	47
Nurse Anesthetist	13
Clinical Nurse Specialist	0
Nurse Midwife	0

\* This table tracks only those specialties leading to an advanced licensure level.

### **FISCAL YEAR NCLEX-PN ® PROGRAM PASS RATES**

Associate Degree PN Programs	2016-2017	2017-2018	2018-2019	2019-2020	2020-2021
Dickinson State University	92.86%	95.83%	93.3%	91.0%	94.44%
ND State College of Science	87.88%	94.92%	95.5%	92.31%	87.50%
Sitting Bull College	93.94%	100%	100%	100%	100%
United Tribes Technical College	100%~	100%~	71.4%^	50%^	N/A^
Turtle Mountain Community College	100%*	N/A*	N/A*	N/A*	N/A*
Certificate PN Programs	2016-2017	2017-2018	2018-2019	2019-2020	2020-2021
Dakota Nursing Program (Combined four college consortium pass rate)	100%	96.22%	99.15%	98.15%	95.45%
Dakota Nursing Program, Williston State College	100%	100%	100%	100%	92.31%
Dakota Nursing Program, Bismarck State College	100%	100%	100%	97.30%	94.29%
Dakota Nursing Program, Lake Region State College	100%	93.55%	100%	100%	97.14%
Dakota Nursing Program Dakota College at Bottineau	100%	91.30%	96.6%	95.65%	96.30%
North Dakota Averages	97.73%	95.60%	96.9%	94.83%	93.58%
National Averages	83.79%	85.18%	85.39	73.34%	80.02%

\* Voluntary closure request approved for the program August 2016; Program closure effective August 26, 2016.
 ~ Conditional approval granted November 2016. Full approval reinstated October 2018.
 ^ Voluntary closure request approved for the program December 2018; Program closure effective May 10, 2019.

Baccalaureate Degree Programs	2016-2017	2017-2018	2018-2019	2019-2020	2020-2021
Baccalaureate Degree Programs	2010-2017	2017-2018	2010-2019	2019-2020	2020-2021
Dickinson State University	92.31%	100%	88.24%	81.82%	85.71%
Minot State University	87.88%	96.67%	87.1%	97.06%	95.83%
North Dakota State University	89.36%	92.82%	96.6%	92.59%	93.53%
Rasmussen University	N/A	N/A	N/A	84.62%^	100%^
University of Jamestown	83.87%	86.11%	90.48%	88.46%	82.35%
University of Mary	94.34%	94.83%	100%	96.88%	100%
University of North Dakota	94.92%	97.58%	96.9%	96.91%	86.61%
Associate Degree Programs	2016-2017	2017-2018	2018-2019	2019-2020	2020-2021
Dakota Nursing Program (Combined four college consortium pass rate)	92.56%	91.84%	92.8%	92.11%	89.67%
Dakota Nursing Program, Bismarck State College	91.30%	100%	100%	91.30%	97.06%
Dakota Nursing Program, Dakota College at Bottineau	90.48%	94.44%	94.74%	95.45%	86.79%
Dakota Nursing Program, Lake Region State College	88.46%	93.94%	84.4%	85.71%	86.89%
Dakota Nursing Program, Williston State College	100%	78.95%	100%	100%	91.67%
North Dakota State College of Science	100%	90.91%	100%	75.0%	69.05%
North Dakota Averages	93.58%	93.94%	95.3%	93.06%	90.14%
National Averages	86.22%	86.36%	86.49%	86.46%	83.46%

### FISCAL YEAR NCLEX-RN ® PROGRAM PASS RATES

\*Rasmussen University (formerly Rasmussen College) granted initial approval July 2017. First graduating cohort June 2020. Granted full approval July 2021.

### NURSING FACULTY DATA SUMMARY

### FACULTY DEGREE PREPARATION & PROGRAM PART & FULL TIME EQUIVALENTS

	TOTAL FACULTY		BACHELORS		MASTERS NURSING		MASTERS NON NSG		DOCTORAL NURSING			DOCTORAL NON NSG						
	FT	PT	FTE	FT	PT	FTE	FT	PT	FTE	FT	PT	FTE	FT	PT	FTE	FT	PT	FTE
DNP Dakota College at Bottineau	9	5	10.45	4	2	4.35	5	3	6.1	0	0	0	0	0	0	0	0	0
DNP Lake Region State College	9	6	10.6	0	3	.85	9	3	9.75	0	0	0	0	0	0	0	0	0
DNP Williston State College	4	4	4.825	1	2	1.325	3	2	3.5	0	0	0	0	0	0	0	0	0
DNP Bismarck State College	5	16	9.35	0	9	2.2	4	6	5.95	0	0	0	1	1	1.2	0	0	0
Dickinson State University	7	1.35	8.35	1	.35	1.35	5	1	6	0	0	0	1	0	1	0	0	0
Minot State University	16	7	18.08	0	0	0	14	5	15.6	0	0	0	2	1	2.4	0	1	.08
North Dakota State College of Science	12	6	15.4	2	4	4.2	10	2	11.2	0	0	0	0	0	0	0	0	0
North Dakota State University	39	9	42.01	0	0	0	22	6	23.26	1	0	1	12	3	13.75	4	0	4
Rasmussen University	2	19	5.8225	0	1	.0625	1	18	4.35	0	0	0	1	0	1.41	0	0	0
Sitting Bull College	1	4	1.94	0	2	.93	0	0	0	0	0	0	0	0	0	1	2	1.01
University of Jamestown	8	0	8	0	0	0	5	0	5	1	0	1	1	0	1	1	0	1
University of Mary	22	3.05	25.05	0	0	0.33	17	1	18.01	0	0	0	4	1.37	5.37	1	.67	1.67
University of North Dakota	41	24	47.04	0	2	.61	22	9	23.54	0	1	.2	13	9	15.73	6	3	6.96
TOTAL	175	104.4	206.9175	8	5	16.2175	103	56	132.26	2	1	2.2	35	15.37	41.86	13	6.67	14.72

### FACULTY POSITION OPENINGS

	Total Number Faculty Openings	BSN Required	Masters Required	Doctorate Required	Total actively recruited faculty vacancies
DNP Bismarck State College	0	0	0	0	0
DNP Dakota College at Bottineau	.4	0	.4	0	0
DNP Lake Region State College	0	0	0	0	0
DNP Williston State College	.5	1	1	0	0
Dickinson State University	0	0	0	0	0
Minot State University	0	0	0	0	0
North Dakota State College of Science	0	0	0	0	0
North Dakota State University	1	0	1	0	1
Rasmussen University	1	0	1	0	1
Sitting Bull College	1	0	1	0	1
University of Jamestown	0	0	0	0	0
University of Mary	0	0	0	.5	0
University of North Dakota	.4	0	.2	.2	.4
TOTALS	4.3	1	4.6	0.7	3.4

#### FACULTY DEMOGRAPHIC INFORMATION

#### FACULTY AGE GROUPS

24 and below	0
25-30	24
31-40	82
41-50	86
51-60	59
61 & above	46

#### FACULTY ETHNICITY

African American	5
Asian	1
Asian Indian	1
Other Asian	0
Caucasian	262
Hispanic	4
Native American	3
Other	0
Pacific Islander	0

#### FACULTY GENDER

Male	18
Female	279

### PROGRAMS UTILIZING FACULTY DEVELOPMENTAL PROGRAM (FDP) RULES

### Fall - October 1, 2020

	Faculty N	umbers		FTE Numbers	3
Program					FTE
		Faculty	Total FTE	FTE	Percentage
	Total Number	Participating	(FT & PT	Participating	Participating
	of Faculty	in FDP	combined)	in FDP	in FDP
University of Jamestown	8 FT & 3 PT				
	=11	1	8.98	0.29	3.23%
North Dakota State University (BSN & Graduate	38 FT & 21 PT				
Programs; 2 sites)	=59	25	44.73	4.0	8.94%
North Dakota State College of Science (PN & RN	10 FT & 6 PT				
Programs)	=16	1	12.23	0.16	1.31 %
University of North Dakota (BSN & Graduate	29 FT & 57 PT				
Programs)	=86	6	46	3.99	8.67%
Dakota Nursing Program Consortium (DCB,					
LRSC, BSC & WSC) *Four college partners, each	26 FT and 30				
with a PN & RN Program	PT = 56	6	34.95	2.375	6.795%
*DNPC Bismarck State College	5 FT and 11				
	PT = 16	2	10.45	0.60	5.74%
*DNPC Dakota College at Bottineau	8 FT and 4 PT				
	= 12	1	8.7	0.40	4.60%
*DNPC Lake Region State College	9 FT and 3 PT				
	= 12	0	10.6	0	0%
*DNPC Williston State College	3 FT and 4 PT				
_	= 7	3	5.2	1.375	26.44%
Dickinson State University	7 FT & 3 PT=				
	11	1	9	1.0	11.1%
University of Mary	22 FT & 7.62				
	PT = 29.62	1	27.36	0.33	1.20%
Totals- 10 Institutions Participating		47			

### Spring – February 1, 2021

	Faculty N	umbers		s	
Program					FTE
-		Faculty	Total FTE	FTE	Percentage
	Total Number	Participating	(FT & PT	Participating	Participating
	of Faculty	in FDP	combined)	in FDP	in FDP
North Dakota State University (BSN & Graduate	38 FT & 21				
Programs; 2 sites)	PT = 59	29	44.73	4.52	10.11%
North Dakota State College of Science (PN & RN					
Programs)	10 FT & 6 PT				
	= 16	1	12.23	.40	3.27%
University of North Dakota (BSN & Graduate	29 FT & 57				
Programs)	PT = 86	7	46	4.0	8.70%

	Faculty	FTE			
	Numbers	Numbers			
Program					FTE
		Faculty	Total FTE	FTE	Percentage
	Total Number	Participating	(FT & PT	Participating	Participating
	of Faculty	in FDP	combined)	in FDP	in FDP
Dakota Nursing Program Consortium (DCB, LRSC,					
BSC & WSC) *Four college partners, each with a	26 FT and 30				
PN & RN Program	PT = 56	6	35.275	2.775	7.867%
*DNPC Bismarck State College	5 FT and 11				
	PT = 16	2	9.4	0.40	4.26%
*DNPC Dakota College at Bottineau	8 FT and 4				
	PT = 12	1	10.05	1.0	9.95%
*DNPC Lake Region State College	9 FT and 3				
	PT = 12	0	11.0	0	0%
*DNPC Williston State College	4 FT and 4				
	PT = 8	3	4.825	1.375	28.5%
Dickinson State University	7 FT & 3 PT=				
-	11	1	9	1.0	11.1%
		50			
8 Institutions Participating		50			

### Summer – June 1, 2021

	Faculty N	umbers		FTE Numbers	S
Program					FTE
		Faculty	Total FTE	FTE	Percentage
	Total Number	Participating	(FT & PT	Participating	Participating
	of Faculty	in FDP	combined)	in FDP	in FDP
Dickinson State University (AASPN & BSN	7 FT & 3 PT=				
Programs)	11	1	9	1.0	11.10%
North Dakota State University (BSN & Graduate	38 FT & 21				
Programs; 2 sites)	PT = 59	7	44.73	1.44	3.22%
Rasmussen University (BSN Program)	2 FT &16 PT=				
	18	1	4.41	1.0	22.70%
University of Mary (BSN & DNP Programs)	22 FT & 7.62				
	PT = 29.62	2	27.36	0.33	2.23%
University of North Dakota (BSN & Graduate	29 FT & 57				
Programs)	PT = 86	1	46	0.25	0.54%
Dakota Nursing Program Consortium (DCB,					
LRSC, BSC & WSC) *Four college partners, each	26 FT and 30				
with a PN & RN Program	PT = 56	6	35.275	2.775	7.867%
*DNPC Bismarck State College	5 FT and 11				
	PT = 16	2	9.4	0.40	4.26%
*DNPC Dakota College at Bottineau	8 FT and 4				
	PT = 12	1	10.05	1.0	9.95%
*DNPC Lake Region State College	9 FT and 3	_			
	PT = 12	0	11.0	0	0%
*DNPC Williston State College	4 FT and 4	_			
	PT = 8	3	4.825	1.375	28.5%
Totals – 9 Institutions Participating		24			

## NORTH DAKOTA CLINICAL PRACTICE SITES

	Clinical Agency	City Location	Program's Utilizing the Agency	Students
1.	319 Medical Group	Grand Forks	UND	RN, NP
2.	5 <sup>th</sup> Medical Group	Grand Forks	UND	RN, NP
3.	All About Kids, Inc.	Grand Forks	UND	RN, NP
4.	Altru Health Clinic Lake Region	Devils Lake	LRSC	PN
5.	Altru Health Clinic Lake Region	Grand Forks	LRSC	PN
6.	Altru Health Systems Hospital	Grand Forks	LRSC; UND; NDSCS; NDSU	PN, RN, NP
7.	Altru Home Health	Devils Lake	LRSC	PN
8.	Altru Family YMCA	Grand Forks	UND	NP
9.	Altru Wound Clinic	Grand Forks	U of Mary	NP
10.	Anne Carlson Center	Jamestown	BSC; DCB; U of Mary; U of Jamestown; NDSCS	PN, RN
11.	Anne Carlson Center	Bismarck	U of Mary	RN
12.	ANOVA Family Health Center, Inc.	Watford City	U of Mary, NDSU	RN, NP
13.	Ashley Medical Center	Ashley	NDSU	NP
14.	Aurora Medical Park	Grand Forks	UND	RN, NP
15.	Ave Maria	Jamestown	U of Jamestown	RN
16.	Balanced Minds	Bismarck	U of Mary	RN
17.	Baptist Home	Bismarck	BSC;	PN
18.	BECEP	Bismarck	U of Mary	RN
19.	Bethany Homes	Fargo	Concordia College, Moorhead, MN; NDSU	RN
20.	Bethany Retirement Living	Fargo	NDSCS	PN
21.	Bethel Lutheran Home	Williston	WSC	PN, RN
22.	Bismarck Burleigh Detention Center	Bismarck	U of Mary	RN
23.	Bismarck Burleigh Public Health	Bismarck	U of Mary; NDSU	RN
24.	Bismarck Public Elementary Schools	Bismarck	NDSU	RN
25.	Bone & Joint Center	Bismarck	UND	NP
26.	Brookdale Brentmoor Assisted Living	Minot	MSU	RN
27.	Calvary Lutheran Church	Grand Forks	UND	RN
28.	Cass County Public Health	Fargo	NDSU	RN
29.	Cavalier County Memorial Hospital	Langdon	UND	RN, NP
30.	Central Valley Health Unit	Jamestown	U of Jamestown; NDSU	RN
31.	CHI Lisbon Health	Lisbon	NDSCS	RN
32.	CHI Oakes Community Hospital	Oakes	UND	RN, NP
33.	CHI St. Alexius Dickinson Medical Clinic	Dickinson	DSU;	PN
34.	CHI St. Alexius Health	Dickinson	DSU;	PN, RN
35.	CHI St. Alexius Health	Mandan	NDSU	RN
36.	CHI St. Alexius Home Care and Hospice	Williston	WSC	RN
37.	CHI St. Alexius Home Care and Hospice	Bismarck	U of Mary	RN
38.	CHI St. Alexius Hospital	Devils Lake	LRSC	PN, RN
39.	CHI St. Alexius Medical Center	Bismarck	BSC; NDSU; SBC; U of Mary; UND; UTTC; NDSCS	PN, RN
40.	CHI St. Joseph's Hospital and Health Center	Dickinson	U of Mary	NP
41.	CHI Partial Hospitalization	Bismarck	NDSU	RN

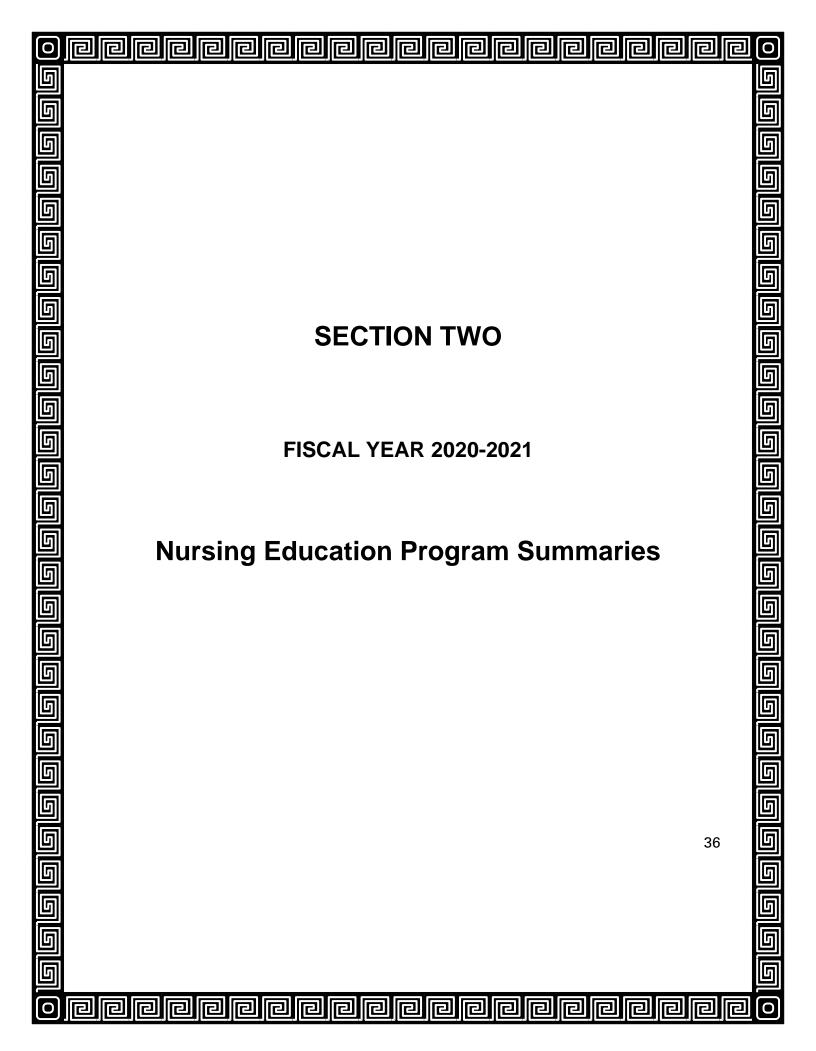
42.	CHI Washburn Family Clinic	Washburn	NDSU	RN
42.	Children's Advocacy Center	Bismarck	NDSU	RN
43.	Circle of Nations Wahpeton	Wahpeton	NDSCS	PN
44.	Indian School	Wanpeton		
45.	City & County Health Clinic	Minot	MSU	RN
46.	City County Health Department	Valley City	DCB; NDSU	PN, RN
47.	Coal Country Clinic	Beulah	BSC;	PN
48.	Coal County Community Health	2001011		
40.	Center	Hazen	NDSU	RN
49.	Community Action	Bismarck	NDSU	RN
50.	Comprehensive Pediatric Clinic	Williston	WSC	RN
51.	Cooper House, Fargo	Fargo	NDSU	RN
	Healthcare Center	U U		
52.	Craven Hagen Clinic	Williston	WSC;	PN
53.	Custer Family Health	Mandan	BSC; SBC; U of Mary; NDSU	PN, RN
54.	Dakota Alpha	Mandan	BSC; U of Mary	PN, RN
55.	Dakota Boys & Girls Ranch	Bismarck	NDSU	RN
56.	Dakota Boys & Girls Ranch	Minot	MSU	RN
57.	Dakotah Foundation	Bismarck	UTTC	PN
58.	Dakotah Recovery Center	Bismarck	NDSU	RN
59.	Devils Lake Community Clinic	Devils Lake	LRSC	PN
60.	Dickinson Public Schools	Dickinson	DSU	RN
61.	Drake Counseling Center	Grand Forks	UND	RN, NP
62.	Duane R. Dorheim Group Home	Grand Forks	UND	NP
63.	Edgewood Vista Assisted Living	Minot	MSU	RN
64.	Elbowoods Memorial Health	New Town	WSC	PN, RN
04.	Center HIS Clinic	New Yown		1 14, 1414
65.	Elim Care Center	Fargo	Concordia College, Moorhead, MN; NDSCS; NDSU	PN, RN
66.	Elm Crest Manor	New Salem	BSC	PN
67.	Essentia Health	Wahpeton	NDSCS; NDSU	PN, NP
68.	Essentia Health	Fargo	Concordia College, Moorhead, MN; NDSU; UND; NDSCS	RN, NP
69.	Essentia Health Home Care	Fargo	Concordia College, Moorhead, MN; U of Mary	RN, NP
70.	Eventide Heartland Care	Devils Lake	LRSC	RN
71.	Eventide High Acres	Jamestown	U of Jamestown	RN
72.	Eventide Nursing Home	Fargo	NDSU	RN
73.	Evergreen Assisted Living Center	Dickinson	DSU	RN
74.	Family Healthcare Center	Fargo	NDSU	NP
75	Fargo Cass Public Health	Fargo	Concordia College, Moorhead, MN; NDSU	RN
76.	Fargo Center for Dermatology	Fargo	NDSU	RN
77.	First Choice	Bismarck	U of Mary	RN
78.	First District Health Unit	Minot	MSU	RN
79.	Friendship, Inc.	Fargo	NDSCS	PN
80.	Four Seasons Wellness	Steele	NDSU	RN
81.	Ft. Yates School District	Ft. Yates	SBC	PN
82.	Garrison Memorial Hospital	Garrison	BSC	RN
83.	Good Samaritan Center	Oakes	NDSCS	PN
84.	Good Samaritan Center	Bottineau	DCB;	PN
85.	Good Samaritan Center	Devils Lake	LRSC	PN, RN
86.	Good Shepherd Home	Watford City	WSC	PN
87.	Grafton Unity Medical Center	Grafton	UND	NP
88.	Grand Forks Head Start	Grand Forks	UND	RN
89.	Grand Forks Head Start Grafton	Grafton	UND	RN
90.	Grand Forks Housing Authority	Grand Forks	UND	RN, NP
91.	Grand Forks Public Health	Grand Forks	UND	RN, NP
31.				,

92.	Grand Forks Public Schools	Grand Forks	UND	RN
92.	Grand Forks Senior Center	Grand Forks	UND	RN
94.	Great Plains Women's Health	Williston	WSC	RN
54.	Center			
95.	Harbor Health Clinic	Fargo	NDSU	RN
96.	Head Start	Devils Lake	LRSC	PN
97.	Head Start	Mayville	LRSC	PN
98.	Head Start	New Town	WSC	PN
99.	Heart of America Medical Center	Rugby	DCB	PN
100.	Heartland Care Center	Devils Lake	LRSC	PN
101.	Heartview Addiction Treatment			
100	Center	Bismarck	BSC; NDSU	RN
102.	Heritage Centre Senior Center	Jamestown	U of Jamestown	RN
103.	Hetland ENT	Bismarck	NDSU	RN
104.	Homeless Health Family Healthcare Center	Fargo	NDSU	RN
105.	Hospice of the Red River Valley	Fargo	Concordia College, Moorhead, MN; NDSU	RN
106.	Immanuel Christina Children's Center	Grand Forks	UND	RN
107.	Internal Medical Associates	Fargo	NDSU	NP
108.	Jacobson Memorial Hospital			
100	Care Center	Elgin	NDSU	RN
109.	James River Correctional Center	Jamestown	U of Jamestown	RN
110.	Jamestown Head Start	Jamestown	U of Jamestown	RN RN
111.	Jamestown Public Schools	Jamestown	U of Jamestown	RN
112.	Jamestown Regional Medical Center	Jamestown	DCB; LRSC; NDSCS; U of Mary; UND; U of Jamestown; NDSU	PN, RN, NP
113.	Jamestown Regional Medical	Jamestown	U of Jamestown	RN
110.	Center Home Health	Cambolom		
114.	Jamestown VA	Jamestown	NDSU	NP
115.	Johnson Clinic	Rugby	DCB	PN
116.	Kidder County Community Health Care	Steele	U of Mary	NP
117.	Kinder Kidz Childcare	Dickinson	DSU;	PN
118.	Knife River Care Center	Beulah	BSC;	PN
119.	Lake Region District Health Unit	Devils Lake	LRSC	PN, RN
120.	Leach Home	Wahpeton	NDSCS	PN
121.	Linton Medical Center	Linton	NDSU	NP
122.	Lifeways Clinic	Bismarck	UND	RN
123.	Lisa Watkins, Psych NP	Bismarck	NDSU	RN, NP
124.	Luther Memorial Home	Mayville	LRSC	PN, RN
125.	Lutheran Social Services of ND New American Services	Grand Forks	UND	RN
126.	Manchester House	Bismarck	BSC; UTTC	PN, RN
127.	Maple View Memory Care Assisted Living	Minot	MSU	RN
128.	Mayville Public Health	Mayville	LRSC	RN
129.	McKenzie County Healthcare System	Watford City	MSU, NDSU	RN
130.	Medical Arts Surgery Center	Bismarck	U of Mary	RN
131.	Mercy Hospital	Valley City	DCB; NDSCS	RN
132.	Mercy Medical Center of Devils Lake	Devils Lake	UND	RN
133.	Mercy Medical Center	Williston	NDSU	RN
134.	Merit Care Clinic	Valley City	DCB	PN
135.	Metro Ambulance	Mandan	NDSU	RN
	-	1	1	1

136.	MidDakota Clinic	Bismarck	U of Mary	RN
137.	Miller Pointe	Mandan	NDSU	RN
137.	Ministry on the Margins	Bismarck	U of Mary; NDSU	RN
139.	Minot AFB	Minot	MSU	RN
140.	Minot Catholic Schools	Minot	MSU	RN
141.	Minot Head Start	Minot	MSU	RN
142.	Minot Public Schools	Minot	MSU	RN
143.	Missouri Slope Lutheran Care	Bismarck	U of Mary; UTTC	PN, RN
140.	Center	Dismarok		
144.	Mountainbrooke	Grand Forks	UND	RN
145.	Mountrail Bethel Home	Stanley	WSC	PN
146.	Mountrail County Medical Center	Stanley	WSC	RN
147.	Mountrail County Rural Health Clinic	Stanley	WSC	PN
148.	MSU Clinics	Minot	MSU	RN
149.	Nedrose Public School	Minot	MSU	RN
150.	ND Department of Human Services	Bismarck	UND	RN
151.	ND School for the Deaf	Devils Lake	LRSC	RN
152.	ND Sim Truck and Simulation Center	Bismarck	NDSU	RN
153.	ND State Hospital	Jamestown	DSU; BSC; DCB; LRSC; WSC; U of Mary; U of Jamestown; NDSCS	PN, RN
154.	ND State Penitentiary	Bismarck	U of Mary; NDSU	RN
155.	ND Youth Correctional Center	Mandan	U of Mary; NDSU	RN
156.	NDSU Student Health Services	Fargo	NDSU	NP
157.	North Central Human Service Center	Minot	MSU	RN
158.	North Central Human Service Center	Minot	WSC	RN
159.	Northeast Human Service Center	Grand Forks	UND	RN
160.	Northlands Rescue Mission	Grand Forks	UND	RN
161.	Northwest Human Service Center	Williston	WSC	RN
162.	Northwood Deaconess Health			
	Center	Northwood	LRSC; UND; NDSU	PN, RN
163.	Orthopedic & Sports Medicine Specialists Fargo	Fargo	U of Mary	NP
	Parkside Lutheran Home	Lisbon	NDSCS	PN
165.	Pediatric Arts Clinic	Fargo	NDSU	NP
166.	Pembina County Memorial Hospital	Cavalier	UND	NP
167.	Pioneer House Assisted Living	Fargo	NDSCS	PN
168.	Prairie Harvest Human Services Foundation	Grand Forks	UND	RN
169.	Prairie St. Johns	Fargo	DCB; NDSCS; UND; NDSU	PN, RN, NP
170.	Pride Manchester House	Bismarck	NDSU	RN
171.	Quentin Burdick Public Health	Belcourt	DCB	RN
172.	Ransom County Public Health	Lisbon	NDSU	RN
173.	Red River Behavioral Health System	Grand Forks	UND	NP
174.	Red River Human Services	Wahpeton	NDSCS	PN
175.	REM Home for Children	Minot	MSU	RN
176.	Rivers Edge Hospice/Home Health	Fargo	NDSCS	PN
177.	Ruth Meyers Adolescent Center	Grand Forks	UND	NP
1//.	Nutri Meyers Audiescent Center			INT

178.	Rosewood on Broadway	Fargo	NDSCS; NDSU	PN, RN
179.	Sakakawea Medical Center	Hazen	BSC	PN
180.	Sanford Allergy & Immunology	Bismarck	NDSU	RN
181.	Sanford Health	Wahpeton	NDSCS	PN
182.	Sanford Health	Bismarck	BSC; NDSU; NDSCS	PN, RN, NP
183.	Sanford Health	Fargo	Concordia College, Moorhead, MN; NDSCS; NDSU; U of	PN, RN, NP
105.		i aigo	Mary; UND; U of Jamestown; NDSCS	, ,
184.	Sanford Health Dickinson Clinic	Dickinson	DSU; NDSU; UND	PN, RN, NP
185.	Sanford Health LaMoure Clinic	LaMoure	UND	RN
186.	Sanford Health Valley City Clinic	Valley City	DCB	PN, RN
187.	Sanford Health West	Bismarck	DSU; DCB; U of Mary; UND	RN
188.	Sanford Home Health and			
	Hospice	Bismarck	U of Mary; NDSU	RN
189.	Sanford Living Center	Mandan	SBC	PN
190.	Sanford Occupational Health	Minot	MSU	RN
191.	Sanford Occupational Medicine	Bismarck	NDSU	RN
192.	Sanford Pediatric Rehabilitation	Bismarck	NDSU	RN
193.	Sanford Pediatrics Castle	Bismarck	NDSU	RN
194.	Sanford Simulation Center	Bismarck	NDSU	RN
195.	Sanford Trauma Services	Bismarck	NDSU	RN
196.	SBC & Standing Rock Indian Reservation	Ft. Yates	SBC	PN
197.	SE ND Community Action	Wahpeton	NDSCS	PN
107.	Agency Head Start			
198.	Share House	Fargo	U of Mary	RN
199.	Sheyenne Care Center	Valley City	DCB	PN
200.	Southwest District Health Unit	Dickinson	DSU	RN
201.	Southwest Healthcare	Bowman	UND	RN
202.	Spirit Lake Health Center	Fort Totten	LRSC; UND	RN
203.	St. Aloisius Hospital	Harvey	BSC	PN
204.	St. Andrew's Health Center	Bottineau	DCB	PN, RN
205.	St. Annes Guest Home	Grand Forks	UND	RN
206.	St. Benedict's Health Center	Dickinson	DSU	PN
207.	St. Catherine's Living Center	Wahpeton	NDSCS	PN
208.	St. Johns Child Care	Wahpeton	NDSCS	PN
209.	St. Luke's Home	Dickinson	DSU	PN
210.	St. Vincent's Care Center	Bismarck	UTTC	PN
211.	Stadter Psychiatric Center	Grand Forks	LRSC; UND	PN, RN
212.	Stellar Health Care	Fargo	NDSU	RN
213.	Sunflake Preschool & Daycare	Grand Forks	UND	RN
214.	Sunset Drive-A Prospera	Mandan	SPC: NDSU	
215.	Community Teen Challenge	Mandan Mandan	SBC; NDSU U of Mary	PN, RN RN
215.	The Soup Café	Bismarck	NDSU	RN
217.	Thrive Anesthesia	Bismarck	NDSU	RN
217.	Tioga Long Term Care Center	Tioga	WSC	RN
219.	Tioga Medical Center	Tioga	WSC; UND	RN, PN
220.	Towner County Cando Clinic	Cando	UND	RN
221.	Traill County District Health	Hillsboro	NDSU	RN
222.	Trinity Cancer Center	Minot	WSC	RN
223.	Trinity Community Clinic	Williston	UND	RN
	Western Dakota			
224.	Trinity Health Clinics	Minot	WSC; MSU	RN
225.	Trinity Health Home Health &	Minot	MSU	RN
	Hospice			

226.	Trinity Health Kenmare	Kenmare	UND	RN
227.	Trinity Health Medical Center	Minot	DCB; WSC; MSU; UND; NDSCS	PN, RN, NP
228.	Trinity Health Velva	Velva	UND	RN
229.	Trinity Homes	Minot	MSU	RN
230.	Trinity Regional Eye Clinic	Williston	WSC	PN
231.	Tri-Valley Head Start	Grand Forks	UND	RN
232.	Truyu Grand Forks	Grand Forks	UND	RN
233.	UND Clinics	Grand Forks	UND	RN
234.	UND Family Practice	Bismarck	U of Mary	RN
235.	Underwood Clinic P.C.	Underwood	UND; NDSU	RN, NP
236.	United Day Nursing, Inc	Grand Forks	UND	RN
237.	University Counseling Center	Grand Forks	UND	RN
238.	Upper Missouri District Health	Williston	U of Mary	RN
239.	Urgent Med	Fargo	NDSU	NP
240.	Valley Community Health Care	Larimore	UND	RN
241.	Valley Community Health Care	Grand Forks	UND	RN
242.	Valley Eldercare	Grand Forks	LRSC	PN
243.	Valley Bone & Joint	Grand Forks	UND	RN
244.	Valley Health	Grand Forks	LRSC	PN
245.	Valley Memorial Homes	Grand Forks	UND	RN
246.	Veterans Affairs Medical Center	Fargo	Concordia College, Moorhead, MN; NDSU; UND	RN, NP
247.	Vibra Hospital	Mandan	BSC; U of Mary; NDSCS; NDSU	PN, RN
248.	Villa Maria	Fargo	NDSCS; NDSU	PN
249.	Viscito Family Medicine	Grand Forks	UND	RN
250.	Volunteer Caregiver Exchange	Bismarck	U of Mary	RN
251.	Walsh County Health Dept.	Grafton	UND	RN
252.	Walsh County Public Health	Grafton	LRSC	RN
253.	Washburn Clinic	Washburn	NDSU	RN
254.	WelCore Health	Grand Forks	UND	RN
255.	Wells County Health Unit	Harvey	BSC; MSU	PN, RN
256.	West Central Human Services	Diama		DN
057	Center West River Health Services Mott	Bismarck Mott	U of Mary; NDSU U of Mary	RN NP
257.	Clinic	MOLL	0 of Mary	NP
258.	West River Regional Medical	Hettinger	DSU; U of Mary; UND	PN, RN, NP
200.	Center	liotangoi		, ,
259.	Williams County Correction	Williston	WSC	RN
	Center			
260.	Wonder Years	Grand Forks	UND	NP
261.	Wishek Hospital Clinic	Wishek	U of Mary	NP
0.00	Association			DN
262.	Zion United Methodist Church	Grand Forks	UND	RN



The ND Board of Nursing requires each approved nursing education program to submit a comprehensive annual report. All annual program data submitted is reviewed and evaluated for compliance with NDAC *Article 54-03.2 Standards for Nursing Education Programs*. Required data submitted by program nurse administrators for the comprehensive annual nursing education report aligns with U.S. Department of Education requirements for ND Board of Nursing recognition as a nationally accredited agency for approval of nurse education in North Dakota.

According to *NDAC Section 54-03.2-07-09 (2a.)* ND Board of Nursing approved nursing education programs are reevaluated at a minimum of every five years to ensure compliance with the standards for nursing education. A program that holds national nursing accreditation may seek the Board's approval through a paper survey process if the program received full approval following an onsite survey of no more than five years prior, if quality indicators remain constant as evidenced by the information provided in the NDBON Annual Nursing Education Report submission, and NCLEX pass rate for first-time test takers has remained above 80% in three of the last four years. If a program does not hold national nursing accreditation, an onsite survey is required every five years. Survey information and Board related actions are described in this section of the report.

Statistical data detailed in this report includes each nursing education program's: 1) Progress toward achievement of stated program objectives 2) Qualifications and major responsibilities of the nurse administrator and each faculty member 3) Current enrollment by class and student-teacher ratios 4) Number of admissions per year for the past five years 6) Number of graduates per year for past five years 7) Curriculum plan 8) Descriptions of resources and facilities, clinical areas and contractual arrangements.

A table within this report provides comprehensive information regarding practice facilities utilized by each of the programs. Performance of students on state board examinations is monitored by the ND Board of Nursing quarterly through NCLEX® reports provided by National Council of State Boards (NCSBN®) Pearson VUE Reports. The past five-year NCLEX® statistics are included in the report. The report also includes quarterly data submitted by programs utilizing *NDAC 54-03.2-04-08.1 Faculty Developmental Program* during the fiscal year. The Faculty Developmental Program rules allow programs with Board approval to utilize baccalaureate prepared faculty who are continuously enrolled and progressing in a graduate nursing education program. Programs may have up to fifteen percent of faculty full-time equivalents or one faculty full-time equivalent for a program with seven or fewer faculty who are academically unqualified per NDAC.

Each nursing education program is required to submit a current academic year course catalog. This report includes information throughout that verifies the collection of a current academic year course catalog from each of the nursing education programs. Information verified using the course catalog and referred to within the report includes but is not limited to national nursing accreditation, student and academic policies, clinical policies including immunization, background check policies, courses, library resources and admission, progression and graduation policies and curriculum design.

A student handbook or program brochure that includes student policies for selection, progression (promotion) and graduation was provided with each program's annual report data and policies and procedures were reviewed and verified. Each program also provided an explanation of the way the program safeguards student health and safety within their report submission and procedures for the safety and wellbeing of enrolled students was reviewed and verified. Finally, each program submitted yearly fiscal budget information that was reviewed for comparison with the most recent survey report and programmatic change requests as applicable.

The following narrative includes budgetary details provided by each program and program related Board actions for the fiscal year including major programmatic changes and notifications, innovative nursing projects, program surveys and/or compliance reports. To request further information, please contact the ND Board of Nursing at <u>contactus@ndbon.org.</u>

# DAKOTA NURSING PROGRAM CONSORTIUM

**Programs:** Certificate Practical Nurse and Associate of Science Registered Nurse located at the following colleges: Bismarck State College, Bismarck, ND; Lake Region State College, Devils Lake, ND; Dakota College at Bottineau, Bottineau, ND; and Williston State College, Williston, ND.

Nurse Administrator: Julie Traynor, MS, RN, CNE

# Program Directors at Each of the Partner Institutions:

- Bismarck State College: Andrea Paulson, MSN, RN, CNE
- Lake Region State College: Karen Clementich, MS, RN
- Williston State College: Gail Raasakka, MSN, RN, CNE
- Dakota College at Bottineau: Dawn Romfo, MSN, RN (through December 15, 2020); Paige Baade, MSN, RN

# Major Programmatic Change Requests and Notifications in compliance with NDAC 54-03.2-06-02:

- January 2021 the Board approved the Dakota Nursing Program Consortium, Bismarck State College, Associate Degree Registered Nurse Program request to add the program to the existing satellite site in Ashley, ND.
- January 2021 the Board approved the Dakota Nursing Program Consortium, Williston State College, Associate Degree Nurse Program request to increase enrollment from 24 to 40 students beginning fall 2021.
- January 2021 the Board reviewed a notification from the Dakota Nursing Program Consortium, Dakota College at Bottineau, ADN and PN Programs, regarding a change in nurse administrator, Paige Baade, MSN, RN effective December 16, 2020.

# Program Survey/Compliance Reports:

• None. The most recent ND Board of Nursing program survey was an onsite survey conducted in April 2019, with the Board granting continued full program approval through April 2024. The next program survey is scheduled to be on-site in spring 2024.

**Budget Overview:** The Certificate Practical Nurse and Associate of Science Registered Nurse Program budgets for each of the partner institutions are combined for this report.

- BSC-Overall Total PN & ADN: \$772,043. Salary \$656,132. Operations \$115,543. Capital expenditures \$368.
- LRSC-Overall Total PN & ADN: \$1,154,057. Salary \$1,013,952. Operations \$140,105. No capital expenditures reported.
- DCB-Overall Total PN & ADN: \$1,000,079. Salary \$794,478. Operations \$205,601. No capital expenditures reported.
- WSC-Overall Total PN & ADN: \$684,220. Salary \$552,642. Operations \$131,578. No capital expenditures reported.

# Innovative Educational Model/Approach:

- January 2021 the Board approved the Dakota Nursing Program Consortium partner, Lake Region State College (LRSC) application for an Innovative Educational Model/Approach of a Nurse Apprenticeship Program for the Practical Nursing Certificate and Associate of Applied Science in Nursing Programs through January 2022.
- Implementation of the PN Nurse Apprenticeship Program to begin fall 2021 and the RN Apprenticeship Program to begin fall 2022.
- The programs nurse administrator was required to submit a progress report bi-annually to the NDBON for continued approval of the innovative approach providing evidence that desired outcomes are being met, and public protection was not compromised. Progress reports to

conform to the criteria set forth in the evaluation plan for the Nurse Apprenticeship Program with the first report due July 1, 2021. If a progress report indicates that students were adversely impacted by the innovation, the program will provide documentation of corrective measures undertaken and their effectiveness.

## Comments:

The Dakota Nursing Program Consortium consists of four partner institutions, Bismarck State College, Williston State College, Dakota College at Bottineau, and Lake Region State College, each which offer the certificate practical nurse and associate degree registered nurse programs at their institution. In addition to the programs being available at each of the partner institutions, Dakota Nursing Program Consortium offers the programs via satellite sites in many rural communities throughout North Dakota. The Certificate Practical Nurse Program has satellite sites in Ashley, Hazen, Harvey, Valley City, Rugby, Minot, Mayville, Grand Forks, Tioga, Garrison Fort Berthold, and Watford City. The Associate Degree Registered Nurse Program has satellite sites in Harvey, Valley City, Minot, Mayville, Grand Forks, Fort Berthold, and Garrison. During this FY Dakota Nursing Program Consortium associate degree registered nurse program added an additional program satellite site in Ashley.

# **DICKINSON STATE UNIVERSITY**

**Programs:** Associate in Applied Science in Practical Nursing (AASPN) and Bachelor of Science in Nursing Completion (practical nurse to registered nurse) located in Dickinson, ND.

Nurse Administrator: Cheryl Lantz, PhD, RN, CNE (through August 27, 2020); Mary Anne Marsh, PhD, RN

#### Major Programmatic Change Requests and Notifications in compliance with NDAC 54-03.2-06-02:

• October 2020 the Board reviewed a notification from Dickinson State University, DON, AASPN and BSN Programs, regarding a change in program administration, newly appointed nurse administrator, August 28, 2020.

**Program Survey/Compliance Reports:** None. The most recent ND Board of Nursing program survey was a paper/interim survey conducted in October 2016, with the Board granting continued full program approval through November 2021. That approval was extended through January 2022 this FY to accommodate a new Board meeting schedule. The next program survey is scheduled to be onsite fall 2021.

**Budget Overview:** The Associate in Applied Science in Practical Nursing and Bachelor of Science in Nursing Completion program budgets are combined for this report since separate budgets do not exist for the Department of Nursing.

• Overall Total: \$853,195. Salaries: \$828,457. Operations \$24,738. No capital expenditures reported.

# MINOT STATE UNIVERSITY

Program: Bachelor of Science in Nursing (BSN) located in Minot, ND.

Nurse Administrator: Nicola Roed, DNP, RN, CNE (through July 31, 2020); April Warren, DNP, NP-C

# Major Programmatic Change Requests and Notifications in compliance with NDAC 54-03.2-06-02:

- July 2020 the Board reviewed the notification from Minot State University, Department of Nursing, BSN Program, regarding a change in program administration, newly appointed nurse administrator, August 1, 2020.
- January 2021 the Board reviewed a notification from Minot State University, DON, BSN Program, regarding an accreditation change to Commission on Collegiate Nursing Education (CCNE) effective February 12, 2020.

**Program Survey/Compliance Reports:** The ND Board of Nursing conducted a paper/interim program survey in February and March 2021. The Board granted continued full program approval through April 2026 and required an onsite survey of the program February 2026.

# **Budget Overview:**

• Overall Total: \$1,243,680. Salaries: \$1,197,599. Operations \$29,896. Capital Expenditures \$16,185.

# NORTH DAKOTA STATE COLLEGE OF SCIENCE

**Programs:** Associate in Applied Science Practical Nursing (AASPN), Associate in Science in Nursing (ASN) to Registered Nurse Completion, and Associate in Applied Science (AAS) Registered Nursing located in Wahpeton, ND.

#### Nurse Administrator: Debra Smith, MSN, RNC-NIC

#### Major Programmatic Change Requests and Notifications in compliance with NDAC 54-03.2-06-02:

• July 2020 the Board approved the North Dakota State College of Science (NDSCS), Associate of Applied Science Practical Nurse Program request for a change in student learning outcomes.

## Program Survey/Compliance Reports:

• The ND Board of Nursing conducted an onsite/virtual survey of the programs in February 2021. The Board granted continued full program approval through April 2026 and required a paper/interim survey of the programs February 2026.

**Budget Overview:** The Associate in Applied Science Practical Nursing (AASPN), Associate in Science in Nursing (ASN) to Registered Nurse Completion, and Associate in Applied Science (AAS) Registered Nursing budgets are combined for this report since separate budgets do not exist for the Department of Nursing.

• Overall Total: \$1,202,372. Salaries: \$1,196,972. Operations \$5,400. No capital expenditures reported.

# NORTH DAKOTA STATE UNIVERSITY

**Program:** Bachelor of Science in Nursing (BSN), LPN to BSN, BSN to Doctor of Nursing Practice (DNP), Family Nurse Practitioner with sites located in Fargo, and Bismarck, ND.

## Nurse Administrator: Carla Gross, PhD, RN

**Bismarck Site Program Director:** Wendy Kopp, PhD, RN-BC (through January 3, 2021); Charys Kunkel, MSN, RN

#### Major Programmatic Change Request and Notifications in compliance with NDAC 54-03.2-06-02:

• January 2021 the Board reviewed the notification from North Dakota State University, College of Health Professions, School of Nursing, Bismarck site, NDSU Nursing at Sanford Health, regarding a change in nurse administrator effective January 4, 2021.

## Program Survey/Compliance Reports:

• None. The most recent ND Board of Nursing program survey was a paper/interim survey conducted in May 2017, with the Board granting continued full program approval through May 2022. That approval was extended through July 2022 this FY to accommodate a new Board meeting schedule. The next program survey is scheduled to be onsite in spring 2022.

**Budget Overview:** The Baccalaureate and Doctor of Nursing practice program budgets are combined for this report since separate budgets do not exist for the School of Nursing. The operations budget does not include student fees or development funds.

• Overall Total: \$6,246,120. Salaries: \$6,004,439. Operations \$167,877. No capital expenditures reported.

# RASMUSSEN UNIVERSITY

**Program:** Bachelor of Science in Nursing (BSN), Traditional and Second Degree Accelerated Bachelor of Science in Nursing (A-BSN) located in Fargo, ND.

#### Nurse Administrator: Audrey Charchenko, DNP, RN

# Major Programmatic Change Requests and Notifications in compliance with NDAC 54-03.2-06-02:

• None.

# Program Survey/Compliance and Progress Reports:

 October 2020 the Board found the Rasmussen College baccalaureate degree nursing education program in substantial compliance with NDAC 54-03.2. Standards for Nursing Education Programs and granted full approval of the program until October 2025 and required an onsite survey in August 2025.

## **Budget Overview:**

- Overall Total: \$650,000. Salaries: \$400,000. Operations \$200,000. Capital expenditures \$50,000.
- This is the fourth FY budget figures have been provided since the program was granted initial approval in July 2017. The program was granted full approval October 2020.

# Comments:

In January 2017 Rasmussen College, School of Nursing submitted required documentation for review in support of opening a new baccalaureate nursing education program at the College's Fargo, ND campus. An onsite survey was conducted by ND Board of Nursing staff in June 2017 and the program was granted initial approval by the Board July 2017. Compliance and progress reports submitted each FY demonstrated alignment with proposed plans and adequate resources to achieve program outcomes. An onsite survey for consideration of full approval was conducted August 2020, with full approval being granted by the NDBON October 2020.

# SITTING BULL COLLEGE

Programs: Associate of Science Practical Nurse (ASPN) located in Fort Yates, ND.

Nurse Administrator: D'Arlyn Bauer, PhD, RN (through August 12, 2020); Lindsey Helm, EdD, MSN, RN

#### Major Programmatic Change Requests and Notifications in compliance with NDAC 54-03.2-06-02:

• July 2020 the Board reviewed the notification from the Sitting Bull College, Division of Nursing, ASPN Program, regarding a change in program administration, newly appointed nurse administrator, August 13, 2020.

## Program Survey/Compliance Reports:

• The ND Board of Nursing conducted an onsite/virtual survey of the program in October 2020. The Board granted continued full program approval of the program through January 2026 with an onsite survey of the program required in October 2025.

**Budget Overview:** The ASPN program is funded primarily through grants. The Native American Career and Technical Education Program [NACTEP] grant provides most of the funding for salaries and supplies. Additional funding comes from Title II, general funds, academics, student fees, and the state of North Dakota through the Higher Education budget for the Nursing Consortium.

• Overall Total: \$180,399. Salaries: \$111,049. Operations \$69,350. No capital expenditures reported.

# **UNIVERSITY OF JAMESTOWN**

Program: Bachelor of Science in Nursing (BSN) located in Jamestown, ND.

Nurse Administrator: Kimberly Ash, DNP, MS, RN

#### Major Programmatic Change Requests and Notifications in compliance with NDAC 54-03.2-06-02:

 July 2020 the Board approved the University of Jamestown, Department of Nursing, Baccalaureate Program request for an exception to NDAC 54-03.2-04-08 Employment of Academically Unqualified Faculty, subsection 3. other circumstances as approved by the board for the 2020 fall semester that allowed the use of baccalaureate-prepared registered nurses not enrolled in a graduate program for clinical practice instruction required for course NRSG 424 child/adult health III.

## Program Survey/Compliance Reports:

• None. The most recent ND Board of Nursing program survey was a paper/interim survey conducted fall 2019, with the Board granting continued full approval through January 2025. The next program survey is scheduled to be onsite fall 2024.

## Budget Overview:

• Overall Total: \$651,564. Salaries: \$612,518. Operations \$13,583. Capital expenditures \$25,463.

## UNIVERSITY OF MARY

**Program:** Bachelor of Science in Nursing (BSN and BAN), LPN to BSN Completion, accelerated 2<sup>nd</sup> Degree BSN, BSN to Doctor of Nursing Practice (DNP), Family Nurse Practitioner located in Bismarck, ND.

Nurse Administrator: Glenda Reemts, PhD, RN

Major Programmatic Change Requests and Notifications in compliance with NDAC 54-03.2-06-02:

• None

## Program Survey/Compliance Reports:

• None. The most recent ND Board of Nursing program survey was a Paper/Interim survey conducted in January 2017, with the Board granting continued full program approval through January 2022. The next program survey is scheduled to be onsite in fall 2021.

**Budget Overview:** The budgets for the University of Mary, Division of Nursing undergraduate and graduate programs were reported separately, but historically have been reported as combined for this report. The budgets were reported separately beginning FY 2016-2017.

- Overall Undergraduate Program Total: \$1,921,039. Salaries: \$1,688,007. Operations \$233,032. No capital expenditures were reported. The North Dakota Education Consortium dollars allocated for simulation contributed to costs for warranty and equipment purchases for the simulation and skills lab.
- Overall Graduate Program Total: \$958,272. Salaries: \$908,029. Operations \$50,243. No capital expenditures were reported. Capital expenditures were taken from the simulation grant and not University monies.

# **UNIVERSITY OF NORTH DAKOTA**

**Programs:** Bachelor of Science in Nursing (BSN), Accelerated 2<sup>nd</sup> Degree BSN, Master of Science (MS), Nurse Practitioner and Post Baccalaureate to Doctor of Nursing Practice (PB-DNP) Nurse Anesthesia located in Grand Forks, ND. Three master's degree level nurse practitioner specialties are offered, the Psychiatric Mental Health Nurse Practitioner. Adult-Gerontology Primary Care Nurse Practitioner, and Family Nurse Practitioner.

Nurse Administrator: Diana Kostrzewski, PhD, RN

#### Major Programmatic Change Requests and Notifications in compliance with NDAC 54-03.2-06-02:

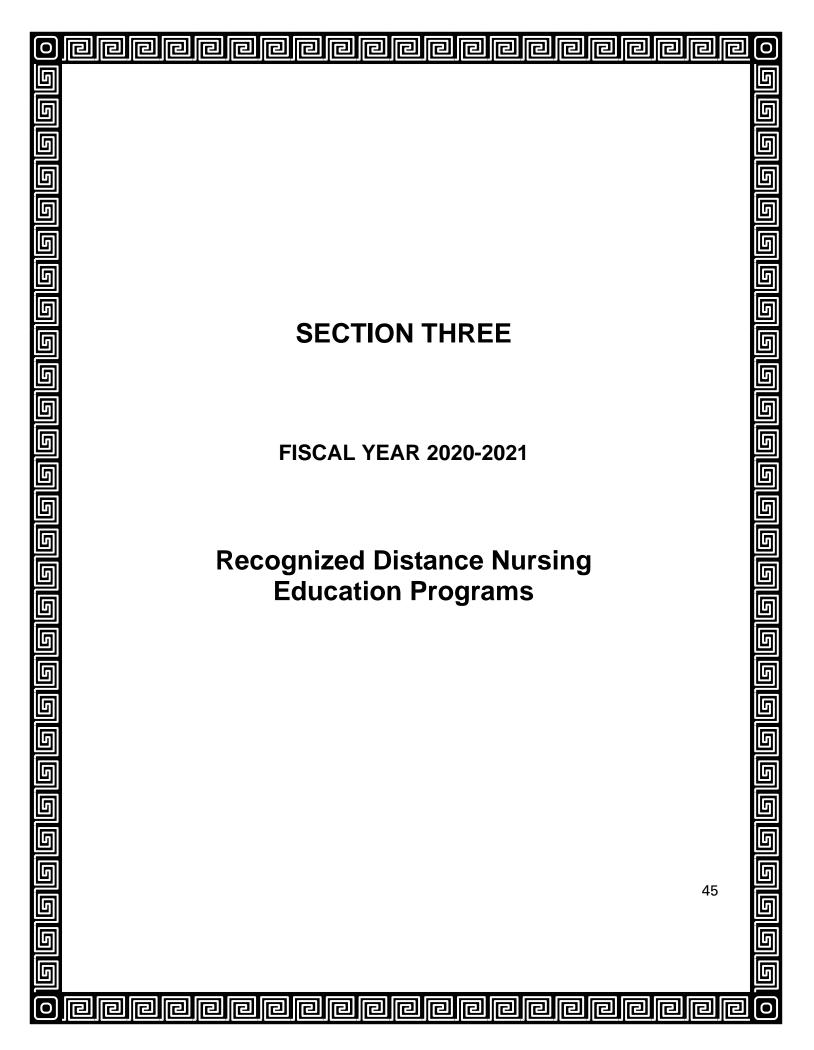
- July 2020 the Board found the progress report submitted by the University of North Dakota, CNDP, DON, post-baccalaureate Doctor of Nursing practice (PB-DNP) nurse anesthesia program nurse administrator regarding the exception to NDAC 54-03.2-04-08 Employment of Academically Unqualified Faculty met NDBON reporting requirements and continued to require master's prepared PB-DNP NA faculty to be enrolled in a doctorate program within one year of employment and the program to submit requirements Under NDAC 54-03.2-04-08.1 Faculty Developmental Program quarterly for each academically unqualified faculty member and required the nurse administrator to submit a progress report regarding the NDAC exception by July 1, 2021.
- April 2021 the Board approved the request from the University of North Dakota, CNPD, DON, Post-Baccalaureate, Doctor of Nursing Practice, Nurse Anesthesia Program, for the deletion of courses NURS 600, 601, 565, 606, and 607, the addition of course NURS 612, and a decrease from 97 to 90 in overall credit hours required for program completion.

## Program Survey/Compliance Reports:

• The ND Board of Nursing conducted an onsite/virtual survey of the programs in September and October 2020. The Board granted continued full program approval for all graduate and undergraduate nursing programs through January 2026 with a paper/interim survey required of the programs in October 2025.

**Budget Overview: Salary total includes fringe benefits.** The University of North Dakota, College of Nursing and Professional Studies undergraduate and graduate budgets are combined for this report. Salary data includes fringe benefits. The university changed budget models in 2019. This budget is consistent with previous years' reporting and does not include amounts paid for grant expenses, support unit costs and institutional contributions.

• Overall Total: \$6,901,609. Salaries: \$6,316,501. Operations \$585,108. No capital expenditures reported.



# RECOGNIZED DISTANCE NURSING EDUCATION PROGRAMS Fiscal Year 2020-2021

The following are the distance nursing education programs recognized by the ND Board of Nursing (fall, spring, and summer semesters) for the purpose of utilization of ND clinical sites and preceptors for student clinical practice experiences.

Nursing Education Program	Program Type	Officially requested recognition status and have met all Section 1 guideline requirements commensurate with degree level	Officially requested student placement in ND for clinical practice experiences and have met all Section 2 clinical practicum guideline requirements
American Sentinel	MSN Nurse		
University,	Practitioner (APRN)		
Denver, CO	programs	Х	Х
Bemidji State	BSN (RN) program		
University, Bemidji, MN		Х	Х
Bethel University,	MSN Nurse Midwifery		
St. Paul, MN	(APRN) program	Х	Х
Bradley University,	DNP & MSN Nurse		
Peoria, IL	Practitioner (APRN)		
	programs	Х	x
Chamberlain University,	MSN Nurse		
Downers Grove, IL	Practitioner (APRN)		
	programs	Х	Х
Clarkson College,	MSN & BSN to DNP		
Omaha, NE	Nurse Practitioner		
	(APRN) programs	Х	
Concordia College,	BAN (RN) Programs		
Moorhead, MN		Х	Х
Concordia University	MSN Nurse		
Wisconsin, Mequon, WI	Practitioner (APRN)		
	program	Х	х
Creighton University,	MSN and DNP Nurse		
Omaha, NE	Practitioner (APRN)		
	programs	Х	Х
Eastern Kentucky	MSN Nurse		
, University,	Practitioner (APRN)		
Richmond, KY	programs	Х	
Frontier Nursing	MSN Nurse		
<b>University</b> , Hyden, KY	Practitioner (APRN)		
- · ·	programs	Х	Х
Georgetown University,	MSN Nurse		
Washington, DC	Practitioner (APRN)		
	programs	Х	

	Practitioner (APRN)	Х	Х
	programs		
South University,	MSN Nurse		
Savannah, GA	Practitioner (APRN)		
	programs	Х	Х
Spring Arbor University,	MSN Nurse		
Spring Arbor, MI	Practitioner (APRN)		
	programs	Х	Х
Texas Wesleyan	MSN Nurse		
University,	Anesthesia (APRN)		
Ft. Worth, TX	program	Х	Х
The College of St.	BSN (RN) &		
Scholastica,	Post Grad Cert. & BS		
Duluth, MN	to DNP (APRN)		
	programs	Х	Х
University of Cincinnati,	MSN Nurse		
Cincinnati, OH	Practitioner (APRN)		
	programs	Х	Х
University of Colorado,	MSN Nurse		
Aurora, CO	Practitioner (APRN)		
	Programs		
University of	DNP Nurse		
Minnesota,	Practitioner, Nurse		
Minneapolis, MN	Midwifery, Clinical		
	Nurse Specialist		
	(APRN) and BSN and		
	MN (RN) programs	х	Х
University of Missouri -	MSN Nurse	Λ	Λ
Kansas City,	Practitioner Programs		
Kansas City, MO	(APRN)	х	Х
United States	MSN Nurse	~~~~~~~~~~~~~~~~~~~~~~~~~~~~~~~~~~~~~~~	Λ
University,	Practitioner (APRN)		
San Diego, CA (Aspen	Programs		
University, Denver, CO)		х	
Vanderbilt University,	MSN and DNP Nurse	~	
Nashville, TN	Practitioner (APRN)		
	programs	х	Х
		~	~
Walden University			
Walden University, Minneapolis, MN	MSN Nurse Practitioner (APRN)		

No out-of-state Nurse Refresher Courses requested recognition by the NDBON during FY 2020-2021 for purposes of student placement in North Dakota for clinical practice experiences.

# STUDENT PLACEMENTS FOR THE PURPOSE OF COMPLETING CLINICAL PRACTICE EXPERIENCES IN NORTH DAKOTA

Distance I	Nursing Education Program Recognition 2020-2021			Change from 2019-2020			
	Fall 2020	Spring	Summer	Total #	Percent	Total	Change
		2021	2021	of	of	2019-	in
	# of			Students	Students	2020	Student
	Students	# of	# of	2020-	Per		Numbers
		Students	Students	2021	Program		from
					Туре		2019-
							2020
Degree offered							
Diploma LPN	132	96	47	275	27.67%	388	↓113
AD, PN	0	0	0	0	0	0	No Chg
ADN RN	114	125	69	308	30.99%	382	↓74
LPN to BSN,							, , , , , , , , , , , , , , , , , , ,
RN	3	0	0	3	0.30%	5	↓2
BSN, RN	117	43	67	227	22.84%	33	194
MSN, NA	3	3	3	9	0.91%	18	↓9
MSN, APRN							
FNP/NNP							
WHNP/PMH							
AGPC	45	45	41	131	13.18%	125	16
MSN, NM	2	0	0	2	0.20%	3	↓1
DNP, FNP	3	8	8	19	1.91%	11	18↑
DNAP	4	7	7	18	1.81%	18	No Chg
DNP, NM	1	1	0	2	0.20%	1	↑1
TOTAL	487	328	242	994		984	

# **RECOGNIZED DISTANCE NURSING EDUCATION REFRESHER COURSE STUDENT PLACEMENTS**

Distance	e Education Ref	resher Cours	e Recognition		
	Fall 2020	Spring 2021	Summer 2021	Total	
		Number of Students			
LPN	0	0	0	0	
RN	0	0	0	0	
TOTAL	0	0	0	0	

#### NORTH DAKOTA BOARD OF NURSING ACTIONS RELATED TO RECOGNIZED PROGRAMS COMPLIANCE WITH NDAC FOR STUDENT PLACEMENTS

# **CONCORDIA COLLEGE**

**Program:** Traditional Bachelor of Science in Nursing BSN and Bachelor of Arts in Nursing BAN; Second Degree BSN and BAN, located in Moorhead, MN.

Nurse Administrator: Stephen Stapleton, PhD, MS, RN, CEN, FAEN

## **Programmatic Requests:**

None

## **Program Progress/Compliance Reports:**

• July 2020 the Board found the progress report submitted by the Concordia College Baccalaureate Degree Nursing Program nurse administrator met the NDBON reporting requirements and provided evidence of substantial efforts made toward program compliance with 54-03.2-04-04. Baccalaureate or master's degree nurse education program faculty qualifications and 54-03.2-04-08. Employment of academically unqualified faculty and required the nurse administrator to submit a progress report providing evidence of program compliance by July 1, 2021.

# MINNESOTA STATE UNIVERSITY MOORHEAD

Program: Traditional Bachelor of Science in Nursing (BSN) located in Moorhead, MN.

## Nurse Administrator: Carol Roth, DNP, MS, RN, PHN, CNE

#### **Programmatic Requests:**

- January 2021 the Board approved the request from the Minnesota State University Moorhead, MN, Minnesota Alliance for Nursing Education (MANE) BSN Program allowing the use of a baccalaureateprepared registered nurse enrolled and making progress in a master's program for clinical practice instruction spring 2021 semester if needed.
- April 2021 the Board approved the request from the Minnesota State University Moorhead, MN, Minnesota Alliance for Nursing Education (MANE) BSN Program allowing the use of a baccalaureateprepared registered nurse enrolled and making progress in a master's program for clinical practice instruction summer 2021 semester if needed.

#### Program Progress/ Compliance Reports: None.