# NORTH DAKOTA BOARD OF NURSING



# NURSING EDUCATION ANNUAL REPORT

FISCAL YEAR 2019-2020

The North Dakota Board of Nursing is recognized by the United States Department of Education as the state approval agency for nurse education in North Dakota.



www.ndbon.org

# FISCAL YEAR 2019-2020 ANNUAL REPORT OF NORTH DAKOTA BOARD OF NURSING APPROVED NURSING EDUCATION PROGRAMS

#### Section 1 Nursing Program Statistics

(Page 3)

#### Nursing Program Approval and Accreditation Status

#### Admissions Data

- Practical Nursing Program Application and Admissions
- Practical Nursing Program Admission Trends
- Associate Degree Nursing Program Application and Admissions
- Associate Degree Nursing Program Admission Trends
- Baccalaureate Nursing Program Applications and Admissions
- Baccalaureate Nursing Program Admission Trends

#### Enrollment History Data

- Practical Nursing Program Enrollment History
- Registered Nursing Program Enrollment History
- Master's Nursing Program Enrollment History
- Doctorate Level Nursing Program Enrollment History

#### Detailed Enrollment for ND Nursing Programs

- Ladder Enrollment
- Detailed Certificate PN Program Enrollment
- Detailed Associate Degree PN Program Enrollment
- Detailed Baccalaureate Degree Nursing Program Enrollment
- Detailed Associate Degree Nursing Program Enrollment
- Detailed Master's Degree Program Enrollment
- Detailed Doctoral Degree Program Enrollment

#### Graduates

- Certificate Practical Nurse Graduates
  - Graduation Trends
- Associate Degree Practical Nurse Program
  - Basic & LPN to AASPN
  - Five Year Graduation Trends
- Associate Degree Graduates for RN Licensure
  - LPN/AASPN-ASN
  - LPN/PN-AASN
  - Graduation Trends
- Baccalaureate Degree Graduates for RN Licensure
  - Basic
  - LPN to BSN
  - Diploma to BSN
  - ADN to BSN
  - Five Year Graduation Trends
- Age Trends of Graduates of Undergraduate Programs
- Graduate Level Program Graduates
  - Masters' Graduates per Specialty
  - Master's Program Graduation Trends
  - Doctorate Program Graduation Trends

#### • Program NCLEX® Pass Rates

- Fiscal Year PN Program First Time Candidate Pass Rates
- Fiscal Year RN Program First Time Candidate Pass Rates

### Nursing Faculty Data Summary

- Highest Level of Faculty Preparation
- Faculty Position Openings
- Faculty Demographic Information

#### Clinical Practice Sites

# Section 2 (Page 36)

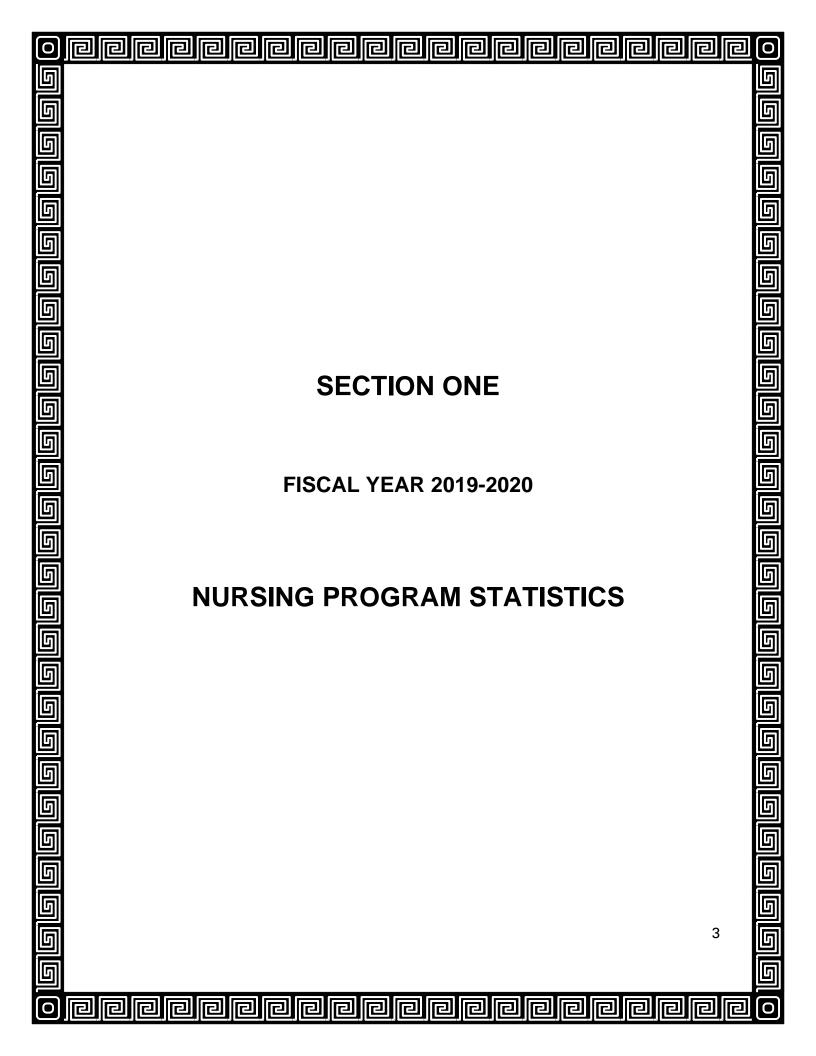
#### **Board Approved Nursing Education Programs**

- Overview of Data Collected for Report: NDAC, NDCC, USDOE Requirements
- Summary of Major Programmatic Changes
- Summary of Survey/Compliance Reports
- Budgetary Overview Summary
- Program Specific Comments

## Section 3

#### **Board Recognized Distance Nursing Education Programs**

(Page 51)



# Nursing Program Approval and Accreditation Status

| Program   | NDBON<br>Approval<br>Term  | CCNE<br>Accreditation | ACEN<br>Accreditation | Year of Initial<br>Accreditation | Most<br>Recent<br>Action | Next<br>National<br>Accreditati<br>on |
|---|--|-----------------------|-----------------------|----------------------------------|--------------------------|---------------------------------------|
| Dakota Nursing<br>Program Consortium<br>(Certificate PN) WSC,<br>LRSC, DCB, BSC | April 2019-<br>2024<br>Paper/Interim<br>Survey                               |                       |                       |                                  |                          | Evaluation                            |
| Dakota Nursing<br>Program Consortium<br>(ADN) WSC, LRSC,<br>DCB, BSC            | March 2019-<br>2024<br>Paper/Interim<br>Survey                               |                       | LRSC X<br>BSC X       | 2015<br>2015                     | 2019<br>2020             | Fall 2020<br>Fall 2020                |
| Dickinson State<br>University (AASPN)   | November<br>2016-January<br>2022<br>Onsite Survey                            |                       | Х                     | 1995                             | 2018                     | Fall 2023                             |
| Dickinson State<br>University (BSN)   | November<br>2016-January<br>2022<br>Onsite Survey                            |                       | Х                     | 1989                             | 2013                     | Spring 2021                           |
| Minot State University (BSN)  | March 2016-<br>April 2021<br>Paper/Interim<br>Survey                         |                       | Х                     | 1981                             | 2017                     | Spring 2022                           |
| North Dakota State<br>College of Science<br>(AASPN)                             | May 2016-<br>2021<br>Onsite Survey   |                       | Х                     | 1991                             | 2020                     | Fall 2027                             |
| North Dakota State<br>College of Science<br>(ASN)                               | May 2016-<br>2021<br>Onsite Survey   |                       | Х                     | 2017                             | 2018                     | Fall 2022                             |
| North Dakota State<br>University (BSN)  | May 2017-<br>July 2022<br>Onsite Survey                                      | Х                     |                       | 2006                             | 2015                     | Fall 2025                             |
| North Dakota State<br>University (DNP)  | May 2017-<br>July 2022<br>Onsite Survey                                      | Х                     |                       | 2011                             | 2015                     | Fall 2025                             |
| Rasmussen University (BSN)  | July 2019-<br>October 2020<br>Continued<br>Initial Approval<br>Onsite Survey | Х                     |                       | 2014                             | 2019                     | Spring 2029                           |
| Sitting Bull College<br>(ASPN)  | November<br>2015-<br>January 2021<br>Onsite Survey                           |                       |                       |                                  |                          |                                       |

| University of<br>Jamestown (BSN)    | November<br>2014-<br>January 2020<br>Paper/Interim | Х | 2017<br>Previously<br>accredited by<br>ACEN starting<br>1971 | 2017 | Fall 2022   |
|-------------------------------------|--|---|--|------|-------------|
| University of Mary (BSN)            | January 2017-<br>2022<br>Onsite Survey             | Х | 2003   | 2018 | Spring 2028 |
| University of Mary (DNP)            | January 2017-<br>2022<br>Onsite Survey             | Х | 2015   | 2015 | Fall 2020   |
| University of North<br>Dakota (BSN) | November<br>2015-<br>January 2021<br>Onsite Survey | Х | 2001   | 2010 | Fall 2020   |
| University of North<br>Dakota (MSN) | November<br>2015-<br>January 2021<br>Onsite Survey | Х | 2001   | 2010 | Fall 2020   |
| University of North<br>Dakota (DNP) | November<br>2015-<br>January 2021<br>Onsite Survey | Х | 2015   | 2015 | Spring 2020 |

| Minnesota Nursing Program Approval and Accreditation Status |                                  |   |  |      |      |           |  |
|---|----------------------------------|---|--|------|------|-----------|--|
| Concordia College<br>(BAN), Moorhead, MN*                   | January<br>2015-<br>August 2020* | Х |  | 2006 | 2015 | Fall 2025 |  |

<sup>\*</sup>Concordia College, Moorhead, Minnesota has sought and received in-state approval from the NDBON since 2005. The program will officially transition to NDBON Recognition as a Distance Nursing Education Program beginning Academic Year 2020-2021.

Information obtained from  $\underline{\text{http://www.aacn.nche.edu/ccne-accreditation}}$  and  $\underline{\text{http://acenursing.org/}}$  and program catalogs and handbooks. This information does not include candidacy status.

# **ADMISSIONS DATA**

# ASSOCIATE DEGREE AND CERTIFICATE PRACTICAL NURSING PROGRAM APPLICATIONS AND ADMISSIONS

| PRACTICAL NURSING PROGRAM APPLICATIONS AND ADMISSIONS                                   | Dickinson State<br>University | ND State<br>College of<br>Science | Sitting Bull<br>College | Dakota Nursing<br>Program - BSC | Dakota Nursing<br>Program –DCB | Dakota Nursing<br>Program-LRSC | Dakota Nursing<br>Program - WSC | Totals |
|---|-------------------------------|-----------------------------------|-------------------------|---------------------------------|--------------------------------|--------------------------------|---------------------------------|--------|
| Total number of admission slots   | 43                            | 64                                | 10                      | 64                              | 62                             | 56                             | 30                              | 329    |
| Basic applications received   | 90                            | 103                               | 3                       | 116                             | 123                            | 106                            | 58                              | 599    |
| Total number of qualified Applicants  | 76                            | 70                                | 3                       | 69                              | 62                             | 70                             | 39                              | 389    |
| Basic qualified applicants accepted   | 43                            | 57                                | 3                       | 66                              | 59                             | 65                             | 37                              | 330    |
| Basic qualified applicants not accepted   | 14                            | 13                                | 0                       | 3                               | 3                              | 2                              | 2                               | 37     |
| Qualified applicants accepted but declined admission                                    | 32                            | 5                                 | 0                       | 11                              | 10                             | 7                              | 4                               | 69     |
| Total number of qualified applicants who were accepted enrolled in the program          | 40                            | 51                                | 3                       | 55                              | 49                             | 58                             | 33                              | 289    |
| Number of Qualified<br>Advanced Standing<br>Applicants (paramedic to<br>certificate PN) | 0                             | 0                                 | 0                       | 0                               | 0                              | 3                              | 0                               | 3      |
| Total Number of Qualified Advanced Standing Applicants to be admitted                   | 0                             | 0                                 | 0                       | 0                               | 0                              | 3                              | 0                               | 3      |
| Total Number of Qualified<br>Advanced Standing<br>Applicants Accepted                   | 0                             | 0                                 | 0                       | 0                               | 0                              | 3                              | 0                               | 3      |
| Total Number of Qualified Advanced Standing Applicants Not Accepted                     | 0                             | 0                                 | 0                       | 0                               | 0                              | 0                              | 0                               | 0      |
| Total Number of Qualified Advanced Standing Applicants Accepted, but declined admission | 0                             | 0                                 | 0                       | 0                               | 0                              | 0                              | 0                               | 0      |
| Total Number of Qualified Applicants Accepted for Advanced Standing Enrolled            | 0                             | 0                                 | 0                       | 0                               | 0                              | 3                              | 0                               | 3      |
| Total Admissions  | 43                            | 51                                | 3                       | 55                              | 49                             | 61                             | 33                              | 295    |

# ASSOCIATE DEGREE AND CERTIFICATE PRACTICAL NURSING PROGRAM ADMISSION TRENDS

| PRACTICAL NURSING PROGRAM<br>ADMISSION TRENDS          | FY 2014-<br>2015 | FY 2015-<br>2016 | FY 2016-<br>2017 | FY 2017-<br>2018 | FY 2018-<br>2019 | FY 2019-<br>2020 |
|--|------------------|------------------|------------------|------------------|------------------|------------------|
| Dickinson State University                             | 41               | 34               | 44               | 43               | 43               | 43               |
| North Dakota State College of Science                  | 51               | 88               | 57               | 73               | 61               | 51               |
| Sitting Bull College                                   | 9                | 6                | 4                | 2                | 6                | 3                |
| Turtle Mountain Community College                      | 5                | 5                | 0*               | 0*               | 0*               | 0*               |
| United Tribes Technical College                        | 4                | 11               | 15               | 11               | 8                | 0*               |
| Dakota Nursing Program, Bismarck<br>State College      | 24               | 33               | 36               | 44               | 49               | 55               |
| Dakota Nursing Program, Dakota<br>College at Bottineau | 16               | 24               | 45               | 47               | 52               | 49               |
| Dakota Nursing Program, Lake Region<br>State College   | 39               | 38               | 47               | 56               | 53               | 61               |
| Dakota Nursing Program, Williston State College        | 34               | 28               | 27               | 24               | 33               | 33               |
| TOTAL  | 223              | 267              | 275              | 300              | 305              | 295              |

<sup>\*</sup> Program closed.

#### ASSOCIATE DEGREE RN NURSING PROGRAM APPLICATIONS AND ADMISSIONS

| <u>ASSOCIATE DEGREE RN NU</u>   | RSING P                         | ROGRAI                         | M APPLIC                       | CATIONS A                      | AND ADIV                       | IISSIONS |
|---|---------------------------------|--------------------------------|--------------------------------|--------------------------------|--------------------------------|----------|
| ASSOCIATE DEGREE<br>REGISTERED NURSING<br>PROGRAM APPLICATIONS AND<br>ADMISSIONS              | Dakota Nursing<br>Program - BSC | Dakota Nursing<br>Program –DCB | Dakota Nursing<br>Program-LRSC | Dakota Nursing<br>Program- WSC | ND State College of<br>Science | TOTAL    |
| Total Number of Admission Slots   | 40                              | 56                             | 56                             | 24                             | 24                             | 200      |
| Total Number of Basic<br>Applications   | 35                              | 36                             | 43                             | 19                             | 117                            | 250      |
| Total Number of Qualified Basic<br>Applicants   | 29                              | 34                             | 28                             | 19                             | 60                             | 170      |
| Total Number of Qualified Basic<br>Applicants Accepted  | 29                              | 31                             | 28                             | 19                             | 24                             | 131      |
| Basic Qualified Applications Not<br>Accepted  | 0                               | 3                              | 0                              | 0                              | 33                             | 36       |
| Total Basic Qualified Applicants<br>Who Were Accepted, declined<br>admission                  | 0                               | 3                              | 1                              | 0                              | 1                              | 5        |
| Total Basic Qualified Applicants Who Were Accepted Enrolled in the Program                    | 29                              | 28                             | 27                             | 19                             | 24                             | 127      |
| Total Number of Applicants for Advanced Standing  | 16                              | 29                             | 28                             | 4                              | 32                             | 109      |
| Number of Qualified Advanced Standing Applicants to be admitted                               | 3                               | 17                             | 16                             | 2                              | 22                             | 60       |
| Total Number of Qualified<br>Advanced Standing Applicants<br>Accepted                         | 3                               | 15                             | 16                             | 2                              | 22                             | 58       |
| Total Number of Qualified Advanced Standing Applicants Not Accepted                           | 0                               | 2                              | 0                              | 0                              | 0                              | 2        |
| Total Number of Qualified<br>Advanced Standing Applicants<br>Accepted, but declined admission | 0                               | 2                              | 3                              | 0                              | 4                              | 6        |
| Total Number of Qualified<br>Applicants Accepted for Advanced<br>Standing Enrolled            | 3                               | 13                             | 16                             | 2                              | 18                             | 52       |
| Total Admissions  | 32                              | 41                             | 43                             | 21                             | 39                             | 176      |

## ASSOCIATE DEGREE RN NURSING PROGRAM ADMISSION TRENDS

| ASSOCIATE DEGREE REGISTERED NURSING PROGRAMS ADMISSION TRENDS | FY<br>2015-16 | FY<br>2016-17 | FY<br>2017-18 | FY<br>2018-19 | FY<br>2019-20 |
|---|---------------|---------------|---------------|---------------|---------------|
| Dakota Nursing Program, Bismarck<br>State College             | 18            | 25            | 27            | 38            | 32            |
| Dakota Nursing Program, Dakota<br>College at Bottineau        | 23            | 22            | 36            | 40            | 41            |
| Dakota Nursing Program, Lake<br>Region State College          | 30            | 30            | 39            | 49            | 43            |
| Dakota Nursing Program, Williston<br>State College            | 20            | 26            | 18            | 19            | 21            |
| North Dakota State College of Science                         | 23            | 19            | 41            | 11            | 39            |
| TOTAL   | 114           | 122           | 161           | 157           | 176           |

# BACCALAUREATE DEGREE NURSING PROGRAM APPLICATIONS AND ADMISSIONS

| BACCALAUREATE DEGREE<br>REGISTERED NURSING PROGRAM<br>APPLICATIONS AND ADMISSIONS             | Concordia College | Dickinson State<br>University | University of<br>Jamestown | Minot State University | ND State University | Rasmussen University | University of Mary | University of North<br>Dakota | TOTAL |
|---|-------------------|-------------------------------|----------------------------|------------------------|---------------------|----------------------|--------------------|-------------------------------|-------|
| Total Number of Admission Slots   | 42                | 32                            | 40                         | 78                     | 265                 | 128                  | 74                 | 128                           | 659   |
| Total Number of Basic Applications  | 69                | 35                            | 21                         | 59                     | 282                 | 34                   | 101                | 187                           | 754   |
| Total Number of Qualified Basic<br>Applicants   | 46                | 27                            | 18                         | 51                     | 265                 | 34                   | 83                 | 168                           | 658   |
| Total Number of Qualified Basic<br>Applicants Accepted  | 39                | 27                            | 18                         | 51                     | 210                 | 34                   | 68                 | 128                           | 541   |
| Basic Qualified Applications Not Accepted   | 7                 | 8                             | 3                          | 8                      | 55                  | 0                    | 15                 | 40                            | 136   |
| Total Basic Qualified Applicants Who Were Accepted, declined admission                        | 1                 | 3                             | 1                          | 4                      | 8                   | 5                    | 4                  | 0                             | 21    |
| Total Basic Qualified Applicants Who<br>Were Accepted Enrolled in the Program                 | 38                | 23                            | 17                         | 47                     | 202                 | 29                   | 68                 | 128                           | 523   |
| Total Number of Applicants for Advanced Standing  | 0                 | 35                            | 0                          | 12                     | 52                  | 0                    | 51                 | 33                            | 148   |
| Number of Qualified Advanced Standing Applicants to be admitted                               | 0                 | 27                            | 0                          | 12                     | 50                  | 0                    | 48                 | 33                            | 143   |
| Total Number of Qualified Advanced Standing Applicants Accepted                               | 0                 | 27                            | 0                          | 12                     | 50                  | 0                    | 48                 | 33                            | 143   |
| Total Number of Qualified Advanced Standing Applicants Not Accepted                           | 0                 | 8                             | 0                          | 0                      | 0                   | 0                    | 0                  | 0                             | 0     |
| Total Number of Qualified Advanced<br>Standing Applicants Accepted, but<br>declined admission | 0                 | 3                             | 0                          | 0                      | 3                   | 0                    | 11                 | 12                            | 26    |
| Total Number of Qualified Applicants Accepted for Advanced Standing Enrolled                  | 0                 | 23                            | 0                          | 12                     | 47                  | 0                    | 37                 | 21                            | 117   |
| Total Admissions  | 40                | 23                            | 17                         | 59                     | 249                 | 29                   | 105                | 149                           | 671   |

### BACCALAUREATE DEGREE NURSING PROGRAM ADMISSION TRENDS

| BACCALAUREATE DEGREE<br>REGISTERED NURSING<br>PROGRAM ADMISSION<br>TRENDS | FY<br>2015-16 | FY<br>2016-17 | FY<br>2017-18 | FY<br>2018-19 | FY<br>2019-20 |
|---|---------------|---------------|---------------|---------------|---------------|
| Concordia College   | 33            | 42            | 39            | 42            | 40            |
| Dickinson State University  | 19            | 19            | 16            | 21            | 23            |
| University of Jamestown   | 36            | 22            | 28            | 21            | 17            |
| Minot State University  | 68            | 60            | 58            | 64            | 59            |
| North Dakota State University   | 199           | 233           | 222           | 260           | 249           |
| Rasmussen University  | 0             | 0             | 27            | 34            | 29            |
| University of Mary  | 97            | 126           | 112           | 119           | 105           |
| University of North Dakota  | 138           | 137           | 110           | 145           | 149           |
| TOTAL   | 590           | 639           | 612           | 706           | 671           |

# **ENROLLMENT DATA**

# ASSOCIATE DEGREE AND CERTIFICATE PRACTICAL NURSING PROGRAM ENROLLMENT HISTORY

| PRACTICAL NURSING PROGRAM<br>ENROLLMENT HISTORY        | FY2015-<br>2016 | FY2016-<br>2017 | FY2017-<br>2018 | FY2018-<br>2019 | FY2019-<br>2020 |
|--|-----------------|-----------------|-----------------|-----------------|-----------------|
| Dickinson State University                             | 66              | 58              | 70              | 111             | 76              |
| North Dakota State College of Science                  | 127             | 126             | 142             | 95              | 109             |
| Sitting Bull College                                   | 21              | 17              | 14              | 12              | 13              |
| Turtle Mountain Community College                      | 5               | 0^              | 0^              | 0^              | 0^              |
| United Tribes Technical College                        | 16              | 23              | 22              | 12              | 0               |
| Dakota Nursing Program, Bismarck<br>State College      | 33              | 36              | 44              | 49              | 55              |
| Dakota Nursing Program, Dakota<br>College at Bottineau | 24              | 45              | 47              | 52              | 49              |
| Dakota Nursing Program, Lake Region<br>State College   | 38              | 47              | 56              | 53              | 61              |
| Dakota Nursing Program, Williston<br>State College     | 28              | 27              | 24              | 33              | 33              |
| TOTALS   | 358             | 379             | 419             | 417             | 396             |

<sup>^</sup> Program closed

# ASSOCIATE AND BACCALAUREATE DEGREE REGISTERED NURSING PROGRAM ENROLLMENT HISTORY

| REGISTERED NURSING PROGRAM ENROLLMENT HISTORY          | FY 2015-<br>2016 | FY 2016-<br>2017 | FY 2017-<br>2018 | FY 2018-<br>2019 | FY 2019-<br>2020 |
|--|------------------|------------------|------------------|------------------|------------------|
| Concordia College                                      | 108              | 113              | 111              | 119              | 121              |
| Dickinson State University                             | 32               | 35               | 35               | 39               | 46               |
| University of Jamestown                                | 103              | 94               | 79               | 64               | 62               |
| Minot State University                                 | 157              | 134              | 138              | 141              | 145              |
| North Dakota State University                          | 535              | 596              | 575              | 629              | 640              |
| University of Mary                                     | 144              | 128              | 129              | 272              | 246              |
| University of North Dakota                             | 371              | 371              | 259              | 346              | 333              |
| Dakota Nursing Program, Bismarck<br>State College      | 18               | 25               | 27               | 38               | 32               |
| Dakota Nursing Program, Dakota<br>College at Bottineau | 23               | 13               | 36               | 40               | 41               |
| Dakota Nursing Program, Lake Region State College      | 30               | 30               | 39               | 49               | 43               |
| Dakota Nursing Program, Williston<br>State College     | 20               | 26               | 18               | 19               | 21               |
| North Dakota State College of Science                  | 23               | 19               | 41               | 28               | 24               |
| Rasmussen University                                   | -                | -                | 27               | 46               | 43               |
| TOTALS   | 1564             | 1584             | 1514             | 1830             | 1797             |

#### **GRADUATE LEVEL NURSING PROGRAM ENROLLMENT HISTORY**

|                               | FY 2015-<br>2016 | FY 2016-<br>2017 | FY 2017-<br>2018 | FY 2018-<br>2019 | FY 2019-<br>2020 |
|-------------------------------|------------------|------------------|------------------|------------------|------------------|
| North Dakota State University | 46               | 47               | 49               | 50               | 50               |
| University of Mary            | 58               | 77               | 71               | 67               | 62               |
| University of North Dakota    | 169              | 252              | 253              | 269              | 400              |
| TOTALS                        | 273              | 376              | 373              | 386              | 512              |

### TOTAL ALL DEGREE LEVELS NURSING PROGRAM ENROLLMENT HISTORY

|                                       | FY 2015- | FY 2016- | FY 2017- | FY 2018- | FY 2019- |
|---------------------------------------|----------|----------|----------|----------|----------|
|                                       | 2016     | 2017     | 2018     | 2019     | 2020     |
| GRAND TOTAL (Enrollment All Programs) | 2195     | 2339     | 2306     | 2633     | 2705     |

# DETAILED ENROLLMENT FOR ND NURSING PROGRAMS LADDER ENROLLMENT

#### **Total Ladder Enrollment LPN to AASPN/ASPN**

|           | Dickinson<br>State<br>University | North<br>Dakota<br>State<br>College of<br>Science | Sitting Bull<br>College | United<br>Tribes<br>Technical<br>College | Totals |
|-----------|----------------------------------|---|-------------------------|--|--------|
| FULL-TIME | 0                                | 0   | 0                       | 0  | 0      |
| PART-TIME | 0                                | 0   | 0                       | 0  | 0      |
| TOTAL     | 0                                | 0   | 0                       | 0  | 0      |

### Total Ladder Enrollment LPN to ADN/ASN (RN)

|               | DNP Bismarck<br>State College | DNP Dakota<br>College at<br>Bottineau | DNP Lake<br>Region State<br>College | DNP Williston<br>State College | North Dakota<br>State College of<br>Science | Totals |
|---------------|-------------------------------|---------------------------------------|-------------------------------------|--------------------------------|---|--------|
| FULL-<br>TIME | 3                             | 13                                    | 16                                  | 2                              | 0   | 34     |
| PART-<br>TIME | 0                             | 0                                     | 0                                   | 0                              | 18  | 18     |
| TOTAL         | 3                             | 13                                    | 16                                  | 2                              | 18  | 52     |

Total Ladder Enrollment- LPN to BSN (RN)

|           |                      | ta: Laaa                         | <u> </u>                   |                           | <u> </u>                            | <u> </u>              |                               |                         |        |
|-----------|----------------------|----------------------------------|----------------------------|---------------------------|-------------------------------------|-----------------------|-------------------------------|-------------------------|--------|
|           | Concordia<br>College | Dickinson<br>State<br>University | University of<br>Jamestown | Minot State<br>University | North Dakota<br>State<br>University | University of<br>Mary | University of<br>North Dakota | Rasmussen<br>University | Totals |
| FULL TIME | 0                    | 37                               | 0                          | 0                         | 3                                   | 38                    | 0                             | 0                       | 78     |
| PART TIME | 0                    | 5                                | 0                          | 0                         | 64                                  | 3                     | 0                             | 0                       | 72     |
| TOTALS    | 0                    | 42                               | 0                          | 0                         | 67                                  | 41                    | 0                             | 0                       | 150    |

**Total Ladder Enrollment- Diploma to BSN** 

|           | Concordia<br>College | Dickinson<br>State<br>University | University of<br>Jamestown | Minot State<br>University | North Dakota<br>State<br>University | University of<br>Mary | University of<br>North Dakota | Rasmussen<br>University | Totals |
|-----------|----------------------|----------------------------------|----------------------------|---------------------------|-------------------------------------|-----------------------|-------------------------------|-------------------------|--------|
| FULL-TIME | 0                    | 0                                | 0                          | 0                         | 0                                   | 0                     | 0                             | 0                       | 0      |
| PART-TIME | 0                    | 0                                | 0                          | 0                         | 0                                   | 0                     | 0                             | 0                       | 0      |
| TOTALS    | 0                    | 0                                | 0                          | 0                         | 0                                   | 0                     | 0                             | 0                       | 0      |

## Total Ladder Enrollment ADN to BSN

|           | Concordia<br>College | Dickinson<br>State<br>University | University of<br>Jamestown | Minot State<br>University | North Dakota<br>State<br>University | University of<br>Mary | University of<br>North Dakota | Rasmussen<br>University | Totals |
|-----------|----------------------|----------------------------------|----------------------------|---------------------------|-------------------------------------|-----------------------|-------------------------------|-------------------------|--------|
| FULL TIME | 0                    | 0                                | 0                          | 3                         | 3                                   | 2                     | 14                            | 0                       | 22     |
| PART TIME | 0                    | 0                                | 0                          | 9                         | 38                                  | 81                    | 16                            | 0                       | 144    |
| TOTALS    | 0                    | 0                                | 0                          | 12                        | 41                                  | 83                    | 30                            | 0                       | 166    |

## **DETAILED ENROLLMENT FOR ND NURSING PROGRAMS**

(Includes ladder enrollees)

# **Detailed Certificate PN Program Enrollment**

|           | TOTAL<br>ENROLLED |       | МІ | EN | MINC | RITY |
|-----------|-------------------|-------|----|----|------|------|
| FULL-TIME | PART-TIME         | TOTAL | FT | PT | FT   | PT   |
| 198       | 0                 | 198   | 9  | 0  | 36   | 0    |

#### **Detailed AASPN/ASPN Enrollment**

|               |                             | SEMES | TER 1- | 2  |    |      |               |                  | SEMEST | ΓER 3-4 | 4  |      |      |
|---------------|-----------------------------|-------|--------|----|----|------|---------------|------------------|--------|---------|----|------|------|
|               | TOTAL ENROLLED MEN MINORITY |       |        |    |    | RITY |               | TOTAL<br>ENROLLE | ED.    | MI      | ΞN | MINO | RITY |
| FULL-<br>TIME | PART-<br>TIME               | TOTAL | FT     | PT | FT | PT   | FULL-<br>TIME | PART-<br>TIME    | TOTAL  | FT      | PT | FT   | PT   |
| 72            | 24                          | 96    | 6      | 0  | 15 | 5    | 62            | 40               | 102    | 10      | 2  | 10   | 5    |

#### **DETAILED BACCALAUREATE ENROLLMENT**

|       |                  | SEMES | TER 1 | -2  |         |      |      | SEMESTER 3-4     |       |        |    |         |       |
|-------|------------------|-------|-------|-----|---------|------|------|------------------|-------|--------|----|---------|-------|
|       | TOTAL<br>ENROLLI |       | NA    | EN  | MINC    | DITV |      | TOTAL<br>ENROLLI |       | MEN    |    | MINIC   | DRITY |
| FULL- | PART-            | _D    | IVI   | ⊑IN | IVIIINC | KILL | FULL | PART             | ם=    | IVICIN |    | IVIIINC | וואכ  |
| TIME  | TIME             | TOTAL | FT    | PT  | FT      | PT   | TIME | TIME             | TOTAL | FT     | PT | FT      | PT    |
| 1     | 0                | 1     | 0     | 0   | 0       | 0    | 313  | 0                | 313   | 39     | 0  | 33      | 0     |

|               |                 | SEMEST | ΓER 5-6 | ;  |      |      |               |                  | SEMES | TER 7- | 8  |      |       |
|---------------|-----------------|--------|---------|----|------|------|---------------|------------------|-------|--------|----|------|-------|
|               | TOTAL<br>ENROLL |        | ME      | N  | MINO | RITY |               | TOTAL<br>ENROLLI |       | ME     | N  | MINC | DRITY |
| FULL-<br>TIME | PART-<br>TIME   | TOTAL  | FT      | PT | FT   | PT   | FULL-<br>TIME | PART-<br>TIME    | TOTAL | FT     | PT | FT   | PT    |
| 609           | 97              | 706    | 72      | 12 | 69   | 12   | 478           | 139              | 617   | 55     | 14 | 67   | 24    |

### **DETAILED ADN/ASN ENROLLMENT**

|               |               | SEMES    | TER 1 | -2  |        |      |              |              | SEMES    | STER 3- | ·4 |        |       |
|---------------|---------------|----------|-------|-----|--------|------|--------------|--------------|----------|---------|----|--------|-------|
|               | TOTAL         |          | N 41  | -NI | NAINIO | DITY |              | TOTAL        |          | NAENI   |    | NAINIC | DITV  |
|               | ENROLLI       | <u> </u> | IVI   | EN  | MINC   | RHY  | l            | ENROLLI      | <u> </u> | MEN     |    | MIINC  | DRITY |
| FULL-<br>TIME | PART-<br>TIME | TOTAL    | FT    | PT  | FT     | PT   | FULL<br>TIME | PART<br>TIME | TOTAL    | FT      | PT | FT     | PT    |
| 24            | 0             | 24       | 3     | 0   | 1      | 0    | 137          | 0            | 137      | 14      | 0  | 18     | 0     |

|               |                 | SEMESTER 5-6 |    |    |      |      |               |                  | SEMES | TER 7- | -8 |          |    |  |
|---------------|-----------------|--------------|----|----|------|------|---------------|------------------|-------|--------|----|----------|----|--|
|               | TOTAL<br>ENROLL |              | ME | N  | MINO | RITY | ı             | TOTAL<br>ENROLLE |       | ME     | :N | MINORITY |    |  |
| FULL-<br>TIME | PART-<br>TIME   | TOTAL        | FT | PT | FT   | PT   | FULL-<br>TIME | PART-<br>TIME    | TOTAL | FT     | PT | FT       | PT |  |
| 0 0 0 0 0 0   |                 |              |    |    |      | 0    | 0             | 0                | 0     | 0      | 0  | 0        | 0  |  |

# DETAILED GRADUATE ENROLLMENT GRADUATE LEVEL NURSING PROGRAMS ENROLLMENT

| ТОТ       | MI        | EN    | MINORITY |    |    |    |
|-----------|-----------|-------|----------|----|----|----|
| FULL TIME | PART TIME | TOTAL | FT       | PT | FT | PT |
| 226       | 292       | 518   | 37       | 43 | 45 | 59 |

# **GRADUATES**

## **Certificate Practical Nurse Program Graduates**

| CERTIFICATE PRACTICAL NURSING PROGRAMS                 | BASIC |
|--|-------|
| Dakota Nursing Program, Bismarck State<br>College      | 38    |
| Dakota Nursing Program, Dakota<br>College at Bottineau | 34    |
| Dakota Nursing Program, Lake Region<br>State College   | 32#   |
| Dakota Nursing Program, Williston State<br>College     | 24    |
| TOTAL  | 128   |

**Certificate Practical Nurse Programs Total Graduate Trends** 

| CERTIFICATE PRACTICAL NURSING PROGRAMS                 | 2015-2016 | 2016-2017 | 2017-2018 | 2018-2019 | 2019-2020 |
|--|-----------|-----------|-----------|-----------|-----------|
| Dakota Nursing Program, Bismarck State<br>College      | 20        | 26        | 33        | 43        | 38        |
| Dakota Nursing Program, Dakota<br>College at Bottineau | 15        | 18        | 31        | 36        | 34        |
| Dakota Nursing Program, Lake Region<br>State College   | 35        | 26        | 48        | 39        | 32        |
| Dakota Nursing Program, Williston State<br>College     | 24        | 22        | 20        | 20        | 24        |
| TOTAL  | 91        | 92        | 132       | 138       | 128       |

## **Basic/Educational Ladder Advancement Associate Degree Practical Nurse Graduates**

| ASSOCIATE DEGREE PRACTICAL NURSING PROGRAMS | AASPN-ASPN | LPN-AASPN |
|---|------------|-----------|
| Dickinson State University                  | 29         | 0         |
| North Dakota State College of Science       | 44         | 0         |
| Sitting Bull College                        | 3          | 0         |
| TOTAL                                       | 76         | 0         |

Associate Degree Practical Nurse Programs Graduate Trends for the Last Five Years

| _                                     | FY 2015-2016 | FY 2016-2017 | FY 2017-2018 | FY 2018-2019 | FY 2019-2020 |
|---------------------------------------|--------------|--------------|--------------|--------------|--------------|
| Dickinson State University            | 28           | 10           | 25           | 26           | 29           |
| North Dakota State College of Science | 39           | 35           | 57           | 23           | 44           |
| Sitting Bull College                  | 5            | 3            | 2            | 4            | 3            |
| Turtle Mountain Community College     | 3            | 0*           | 0*           | 0*           | 0*           |
| United Tribes Technical College       | 4            | 7            | 9            | 8            | 0*           |
| TOTALS                                | 79           | 55           | 93           | 61           | 76           |

<sup>\*</sup> Program closed.

#### Basic/Educational Ladder Advancement Associate Degree Graduates for RN Licensure

| ASSOCIATE DEGREE RN<br>NURSING PROGRAMS                | ADN-ASN | LPN-AASN |
|--|---------|----------|
| Dakota Nursing Program, Bismarck State<br>College      | 27      | 3        |
| Dakota Nursing Program, Dakota<br>College at Bottineau | 26      | 11       |
| Dakota Nursing Program, Lake Region State College      | 26      | 16       |
| Dakota Nursing Program, Williston State College        | 17      | 2        |
| North Dakota State College of Science                  | 0       | 15       |
| TOTAL  | 96      | 47       |

# Associate Degree (RN) Programs Graduate Trends

| ASSOCIATE DEGREE RN<br>NURSING PROGRAMS  | FY 2015-<br>2016 | FY 2016-<br>2017 | FY 2017-<br>2018 | FY 2018-<br>2019 | FY 2019-<br>2020 |
|--|------------------|------------------|------------------|------------------|------------------|
| THE TOTAL THE COLUMN CO | 2010             | 2017             | 2010             | 2010             | 2020             |
| Dakota Nursing Program,<br>Bismarck State College  | 15               | 21               | 24               | 32               | 30               |
| Dakota Nursing Program,<br>Dakota College at Bottineau   | 23               | 18               | 28               | 33               | 37               |
| Dakota Nursing Program,<br>Lake Region State College   | 27               | 26               | 37               | 45               | 42               |
| Dakota Nursing Program,<br>Williston State College   | 18               | 25               | 18               | 17               | 19               |
| North Dakota State College of Science  | 17               | 13               | 12               | 24               | 15               |
| TOTAL  | 100              | 103              | 119              | 151              | 143              |

# **Baccalaureate Program Graduates for RN Licensure**

| BACCALAURATE PROGRAMS         | BASIC | LPN TO<br>BSN | DIPLOMA TO<br>BSN | ADN TO<br>BSN | TOTAL |
|-------------------------------|-------|---------------|-------------------|---------------|-------|
| Concordia College             | 37    | 0             | 0                 | 0             | 37    |
| Dickinson State University    | 0     | 21            | 0                 | 0             | 21    |
| University of Jamestown       | 25    | 0             | 0                 | 0             | 25    |
| Minot State University        | 37    | 0             | 0                 | 18            | 55    |
| North Dakota State University | 152   | 30            | 0                 | 20            | 202   |
| Rasmussen University          | 23    | 0             | 0                 | 0             | 23    |
| University of Mary            | 34    | 18            | 0                 | 25            | 77    |
| University of North Dakota    | 113   | 0             | 0                 | 10            | 123   |
| TOTALS                        | 421   | 69            | 0                 | 73            | 563   |

**Baccalaureate Programs Total Graduates for the Last Five Years** 

|                               | FY 2015-<br>2016 | FY 2016-<br>2017 | FY 2017-<br>2018 | FY 2018-<br>2019 | FY 2019-<br>2020 |
|-------------------------------|------------------|------------------|------------------|------------------|------------------|
| Concordia College             | 35               | 38               | 33               | 38               | 37               |
| Dickinson State University    | 13               | 16               | 15               | 18               | 21               |
| University of Jamestown       | 27               | 38               | 32               | 19               | 25               |
| Minot State University        | 74               | 56               | 55               | 51               | 55               |
| North Dakota State University | 159              | 144              | 209              | 214              | 202              |
| Rasmussen University          | -                | -                | -                | 5                | 23               |
| University of Mary            | 52               | 60               | 82               | 71               | 77               |
| University of ND              | 129              | 136              | 127              | 154              | 123              |
| TOTALS                        | 489              | 488              | 553              | 570              | 563              |

**Age Trend of Graduates from Undergraduate Programs** 

| AGES<br>(in Years) | Certificate<br>PN | AASPN/<br>ASPN | LPN to<br>AASPN/<br>ASPN | ADN/<br>ASN | LPN To<br>ADN/ASN | BSN<br>BASIC | LPN-<br>BSN | Diploma-<br>BSN | ADN-<br>BSN | Totals | Percentage |
|--------------------|-------------------|----------------|--------------------------|-------------|-------------------|--------------|-------------|-----------------|-------------|--------|------------|
| 24 &<br>below      | 66                | 45             | 0                        | 43          | 17                | 327          | 7           | 0               | 2           | 507    | 56%        |
| 25-30              | 39                | 8              | 0                        | 35          | 15                | 59           | 29          | 0               | 15          | 200    | 22%        |
| 31-40              | 19                | 18             | 0                        | 14          | 9                 | 23           | 21          | 0               | 38          | 142    | 16%        |
| 41 & above         | 4                 | 5              | 0                        | 4           | 6                 | 11           | 12          | 0               | 18          | 60     | 6%         |
| Unknown            | 0                 | 0              | 0                        | 0           | 0                 | 1            | 0           | 0               | 0           | 1      | 0%         |
| Total              | 128               | 76             | 0                        | 96          | 47                | 421          | 69          | 0               | 73          | 910    | 100%       |

**Graduate-Level Program Graduate Trends** 

| Gradato Lever rogiam Gradate riendo |          |          |          |          |          |  |  |  |  |
|-------------------------------------|----------|----------|----------|----------|----------|--|--|--|--|
|                                     | FY 2015- | FY 2016- | FY 2017- | FY 2018- | FY 2019- |  |  |  |  |
|                                     | 2016     | 2017     | 2018     | 2019     | 2020     |  |  |  |  |
|                                     |          |          |          |          |          |  |  |  |  |
| North Dakota State University       | 10       | 11       | 16       | 15       | 13       |  |  |  |  |
|                                     |          |          |          |          |          |  |  |  |  |
| University of Mary                  | 8        | 22       | 25       | 23       | 20       |  |  |  |  |
|                                     |          |          |          |          |          |  |  |  |  |
| University of North Dakota          | 61       | 81       | 89       | 99       | 109      |  |  |  |  |
|                                     |          |          |          |          |          |  |  |  |  |
| TOTALS                              | 79       | 114      | 130      | 137      | 142      |  |  |  |  |

# **Graduate-Level Program Graduate Numbers by APRN Specialty Role**

| ROLE                      | NUMBER GRADUATED<br>PER SPECIALTY* |
|---------------------------|------------------------------------|
| Nurse Practitioner        | 67                                 |
| Nurse Anesthetist         | 15                                 |
| Clinical Nurse Specialist | 0                                  |
| Nurse Midwife             | 0                                  |

<sup>\*</sup> This table tracks only those specialties leading to an advanced licensure level.

#### FISCAL YEAR NCLEX-PN ® PROGRAM PASS RATES

| Associate Degree PN Programs  | 2015-2016 | 2016-2017 | 2017-2018 | 2018-2019 | 2019-2020 |
|---|-----------|-----------|-----------|-----------|-----------|
| Dickinson State University  | 93.10%    | 92.86%    | 95.83%    | 93.3%     | 91.0%     |
| ND State College of Science   | 100%      | 87.88%    | 94.92%    | 95.5%     | 92.31%    |
| Sitting Bull College  | 100%      | 93.94%    | 100%      | 100%      | 100%      |
| United Tribes Technical College                                     | 61.54%~   | 100%~     | 100%~     | 71.4%     | 50%       |
| Turtle Mountain Community College                                   | 80%^      | 100%*     | N/A*      | N/A*      | N/A*      |
| Certificate PN Programs   | 2015-2016 | 2016-2017 | 2017-2018 | 2018-2019 | 2019-2020 |
| Dakota Nursing Program (Combined four college consortium pass rate) | 93.85%    | 100%      | 96.22%    | 99.15%    | 98.15%    |
| Dakota Nursing Program,<br>Williston State College                  | 84.62%    | 100%      | 100%      | 100%      | 100%      |
| Dakota Nursing Program,<br>Bismarck State College                   | 100%      | 100%      | 100%      | 100%      | 97.30%    |
| Dakota Nursing Program, Lake Region State College                   | 96%       | 100%      | 93.55%    | 100%      | 100%      |
| Dakota Nursing Program Dakota College at Bottineau                  | 91.67%    | 100%      | 91.30%    | 96.6%     | 95.65%    |
| North Dakota Averages   | 89.66%    | 97.73%    | 95.60%    | 96.9%     | 94.83%    |
| National Averages   | 82.72%    | 83.79%    | 85.18%    | 85.39     | 73.34%    |

<sup>^</sup> Conditional approval granted March 2016.
\* Voluntary closure request approved for the program August 2016.
~ Conditional approval granted November 2016. Full approval reinstated October 2018.

#### FISCAL YEAR NCLEX-RN ® PROGRAM PASS RATES

| Baccalaureate Degree Programs                                       | 2015-2016 | 2016-2017 | 2017-2018 | 2018-2019 | 2019-2020 |
|---|-----------|-----------|-----------|-----------|-----------|
| Dickinson State University  | 88.89%    | 92.31%    | 100%      | 88.24%    | 81.82%    |
| Minot State University  | 92.59%    | 87.88%    | 96.67%    | 87.1%     | 97.06%    |
| North Dakota State University                                       | 94.74%    | 89.36%    | 92.82%    | 96.6%     | 92.59%    |
| Rasmussen University  | N/A       | N/A       | N/A       | N/A       | 84.62%^   |
| University of Jamestown   | 83.33%    | 83.87%    | 86.11%    | 90.48%    | 88.46%    |
| University of Mary  | 92.59%    | 94.34%    | 94.83%    | 100%      | 96.88%    |
| University of North Dakota  | 83.08%    | 94.92%    | 97.58%    | 96.9%     | 96.91%    |
| Concordia College, Moorhead, MN                                     | 87.50%    | 92.31%    | 93.75     | 94.44%    | 89.47%    |
| Associate Degree Programs   | 2015-2016 | 2016-2017 | 2017-2018 | 2018-2019 | 2019-2020 |
| Dakota Nursing Program (Combined four college consortium pass rate) | 93.75%    | 92.56%    | 91.84%    | 92.8%     | 92.11%    |
| Dakota Nursing Program,<br>Bismarck State College                   | 100%      | 91.30%    | 100%      | 100%      | 91.30%    |
| Dakota Nursing Program,<br>Dakota College at Bottineau              | 85.71%    | 90.48%    | 94.44%    | 94.74%    | 95.45%    |
| Dakota Nursing Program,<br>Lake Region State College                | 96.43%    | 88.46%    | 93.94%    | 84.4%     | 85.71%    |
| Dakota Nursing Program,<br>Williston State College                  | 95.45%    | 100%      | 78.95%    | 100%      | 100%      |
| Dakota Nursing Program, Fort Berthold Community College             | 50%*      | N/A       | N/A       | N/A       | N/A       |
| North Dakota State College of Science                               | 100%      | 100%      | 90.91%    | 100%      | 75.0%     |
| North Dakota Averages   | 88.57%    | 93.58%    | 93.94%    | 95.3%     | 93.06%    |
| National Averages   | 82.30%    | 86.22%    | 86.36%    | 86.49%    | 86.46%    |

<sup>\*</sup>Dakota Nursing Program, Fort Berthold Community College requested and received approval for voluntary closure of the programs July 2013. The FY 2015-2016 pass rate reflects two first-time tester graduates from 2010 and 2013. ARasmussen University (formerly Rasmussen College) granted initial approval July 2017. First graduating cohort

June 2020.

# **NURSING FACULTY DATA SUMMARY**

### HIGHEST LEVEL OF FACULTY PREPARATION

|   | TOTAL |       |         | MASTERS |      | MASTERS |         | DOCTORAL |         | DOCTORAL |         |     |         |    |       |    |    |       |
|---|-------|-------|---------|---------|------|---------|---------|----------|---------|----------|---------|-----|---------|----|-------|----|----|-------|
|   | F     | ACULT |         | BAG     | CHEL | ORS     | NURSING |          | NON NSG |          | NURSING |     | NON NSG |    |       |    |    |       |
|   | FT    | PT    | FTE     | FT      | PT   | FTE     | FT      | PT       | FTE     | FT       | PT      | FTE | FT      | PT | FTE   | FT | PT | FTE   |
| Concordia<br>College,<br>Moorhead, MN*      | 8     | 5     | 0       | 0       | 1    | 0       | 2       | 3        | 0       | 0        | 0       | 0   | 5       | 1  | 0     | 1  | 0  | 0     |
| DNP Dakota<br>College at<br>Bottineau       | 9     | 12    | 13      | 4       | 5    | 5.35    | 5       | 6        | 7.15    | 0        | 0       | 0   | 0       | 1  | .5    | 0  | 0  | 0     |
| DNP Lake<br>Region State<br>College         | 9     | 5     | 10.45   | 0       | 4    | 1.15    | 9       | 1        | 9.3     | 0        | 0       | 0   | 0       | 0  | 0     | 0  | 0  | 0     |
| DNP Williston<br>State College              | 4     | 4     | 5.025   | 1       | 2    | 1.375   | 3       | 2        | 3.65    | 0        | 0       | 0   | 0       | 0  | 0     | 0  | 0  | 0     |
| DNP Bismarck<br>State College               | 5     | 13    | 9.85    | 0       | 9    | 2.75    | 5       | 4        | 6.1     | 0        | 0       | 0   | 1       | 0  | 1     | 0  | 0  | 0     |
| Dickinson State University                  | 7     | 9     | 11.5    | 1       | 2    | 2       | 5       | 7        | 8.5     | 0        | 0       | 0   | 1       | 0  | 1     | 0  | 0  | 0     |
| Minot State<br>University                   | 17    | 5     | 18.46   | 0       | 0    | 0       | 14      | 4        | 15.26   | 0        | 1       | 0.2 | 3       | 0  | 3     | 0  | 0  | 0     |
| North Dakota<br>State College of<br>Science | 12    | 7     | 13.79   | 4       | 5    | 4.69    | 8       | 2        | 9.10    | 0        | 0       | 0   | 0       | 0  | 0     | 0  | 0  | 0     |
| North Dakota<br>State University            | 40    | 20    | 45.38   | 0       | 0    | 0       | 23      | 16       | 26.13   | 1        | 0       | 1   | 10      | 3  | 12    | 6  | 1  | 6.25  |
| Rasmussen<br>University                     | 2     | 16    | 4.41    | 0       | 1    | .25     | 1       | 15       | 4.16    | 0        | 0       | 0   | 1       | 0  | 0     | 0  | 0  | 0     |
| Sitting Bull<br>College                     | 1     | 3     | 2.23    | 0       | 1    | .85     | 1       | 0        | 1       | 0        | 0       | 0   | 0       | 0  | 0     | 0  | 2  | .38   |
| University of<br>Jamestown                  | 8     | 3     | 8.98    | 0       | 2    | .45     | 6       | 1        | 6.53    | 0        | 0       | 0   | 2       | 0  | 2     | 0  | 0  | 0     |
| University of<br>Mary                       | 22    | 17    | 25.76   | 0       | 1    | .33     | 12      | 3        | 12.92   | 0        | 0       | 0   | 4       | 8  | 6.51  | 4  | 5  | 6     |
| University of<br>North Dakota               | 30    | 28    | 46.6    | 3       | 1    | 3.2     | 12      | 11       | 18.9    | 1        | 1       | 1.2 | 10      | 11 | 17.3  | 4  | 4  | 6     |
| TOTAL                                       | 174   | 147   | 215.435 | 13      | 34   | 22.395  | 106     | 75       | 128.7   | 2        | 2       | 2.4 | 37      | 24 | 43.31 | 15 | 12 | 18.63 |

<sup>\*</sup>Concordia College, Moorhead, MN has sought and been granted full in-state approval from the NDBON for the BAN program since 2005. The program will officially transition to NDBON Recognition as a Distance Nursing Education Program beginning Academic Year 2020-2021.

### **FACULTY POSITION OPENINGS**

|  | Total Number<br>Faculty<br>Openings | BSN<br>Required | Masters<br>Required | Doctorate<br>Required | Total<br>actively<br>recruited<br>faculty<br>vacancies |
|--|-------------------------------------|-----------------|---------------------|-----------------------|--|
| Concordia College,<br>Moorhead, MN       | 0                                   | 0               | 0                   | 0                     | 0  |
| DNP Bismarck State<br>College            | 0                                   | 0               | 1                   | 0                     | 1  |
| DNP Dakota College at Bottineau          | 1.5                                 | 0               | 1.5                 | 0                     | 1.5  |
| DNP Lake Region<br>State College         | 0                                   | 0               | 0                   | 0                     | 0  |
| DNP Williston State<br>College           | 1.38                                | 0               | 1.38                | 0                     | 1.38   |
| Dickinson State University               | 2                                   | 1               | 0                   | 1                     | 2  |
| Minot State University                   | 0                                   | 0               | 1                   | 0                     | 0  |
| North Dakota State<br>College of Science | 0                                   | 0               | 0                   | 0                     | 0  |
| North Dakota State<br>University         | 0                                   | 0               | 0                   | 0                     | 0  |
| Rasmussen University                     | 0                                   | 0               | 0                   | 0                     | 0  |
| Sitting Bull College                     | 1                                   | 0               | 1                   | 0                     | 1  |
| University of<br>Jamestown               | 0                                   | 0               | 0                   | 0                     | 0  |
| University of Mary                       | 1                                   | 0               | 1                   | 0                     | 1  |
| University of North<br>Dakota            | 0                                   | 0               | 0                   | 0                     | 0  |
| TOTALS                                   | 6.88                                | 1               | 6.88                | 1                     | 7.88   |

#### FACULTY DEMOGRAPHIC INFORMATION

# FACULTY AGE GROUPS

| 24 and below | 3  |
|--------------|----|
| 25-30        | 16 |
| 31-40        | 78 |
| 41-50        | 72 |
| 51-60        | 58 |
| 61 & above   | 54 |

#### FACULTY ETHNICITY

| 0   |
|-----|
| 1   |
| 0   |
| 0   |
| 281 |
| 4   |
| 4   |
| 0   |
| 0   |
|     |

#### **FACULTY GENDER**

| Male   | 16  |
|--------|-----|
|        |     |
| Female | 272 |

# PROGRAMS UTILIZING FACULTY DEVELOPMENTAL PROGRAM (FDP) RULES

**Fall - October 1, 2019** 

|  | Faculty Numbers |               | FTE Numbers |               |               |  |
|--|-----------------|---------------|-------------|---------------|---------------|--|
| Program  |                 |               |             |               | FTE           |  |
|  |                 | Faculty       | Total FTE   | FTE           | Percentage    |  |
|  | Total Number    | Participating | (FT & PT    | Participating | Participating |  |
|  | of Faculty      | in FDP        | combined)   | in FDP        | in FDP        |  |
| University of Jamestown                        | 8 FT & 3 PT     |               |             |               |               |  |
|  | =11             | 4             | 8.98        | 0.95          | 10.58%        |  |
| North Dakota State University (BSN & Graduate  | 39 FT & 21 PT   |               |             |               |               |  |
| Programs; 2 sites)                             | =60             | 20            | 44.9        | 2.8           | 6.23%         |  |
| North Dakota State College of Science (PN & RN | 10 FT & 6 PT    |               |             |               |               |  |
| Programs)                                      | =16             | 1             | 12.23       | 0.13          | 1.06 %        |  |
| University of North Dakota (BSN & Graduate     | 29 FT & 57 PT   |               |             |               |               |  |
| Programs)                                      | =86             | 9             | 43.8        | 3.25          | 7.42%         |  |
| Dakota Nursing Program Consortium (DCB,        |                 |               |             |               |               |  |
| LRSC, BSC & WSC) *Four college partners, each  | 25 FT and 22    |               |             |               |               |  |
| with a PN & RN Program                         | PT = 47         | 4             | 36.15       | 3.7           | 10.24%        |  |
| *DNPC Bismarck State College                   | 5 FT and 11     |               |             |               |               |  |
|  | PT = 16         | 1             | 9.15        | 0.2           | 2.2%          |  |
| *DNPC Dakota College at Bottineau              | 8 FT and 4 PT   |               |             |               |               |  |
|  | = 12            | 3             | 10.6        | 2.5           | 23.58%        |  |
| *DNPC Lake Region State College                | 9 FT and 3 PT   |               |             |               |               |  |
|  | = 12            | 0             | 10.2        | 0             | 0%            |  |
| *DNPC Williston State College                  | 3 FT and 4 PT   |               |             |               |               |  |
|  | = 7             | 1             | 6.2         | 1.0           | 16.13%        |  |
| Dickinson State University                     | 7 FT & 3 PT=    |               |             |               |               |  |
| ·  | 11              | 1             | 9           | 1.0           | 11.1%         |  |
| Concordia University Moorhead, MN              | 7 FT & 6 PT=    |               |             |               |               |  |
|  | 13              | 3             | 9           | 0.17          | 1.89%         |  |

# Spring – February 1, 2020

|  | Faculty N    | umbers        |           | FTE Numbers   |               |  |  |
|--|--------------|---------------|-----------|---------------|---------------|--|--|
| Program  |              |               |           |               | FTE           |  |  |
|  |              | Faculty       | Total FTE | FTE           | Percentage    |  |  |
|  | Total Number | Participating | (FT & PT  | Participating | Participating |  |  |
|  | of Faculty   | in FDP        | combined) | in FDP        | in FDP        |  |  |
| University of Jamestown                        | 8 FT & 3 PT  |               |           |               |               |  |  |
| •  | =11          | 4             | 8.98      | 0.95          | 10.58%        |  |  |
| North Dakota State University (BSN & Graduate  | 39 FT & 21   |               |           |               |               |  |  |
| Programs; 2 sites)                             | PT =60       | 19            | 44.9      | 3.12          | 6.9%          |  |  |
| North Dakota State College of Science (PN & RN | 10 FT & 6 PT |               |           |               |               |  |  |
| Programs)                                      | =16          | 3             | 12.23     | 0.535         | 4.37%         |  |  |
| University of North Dakota (BSN & Graduate     | 29 FT & 57   |               |           |               |               |  |  |
| Programs)                                      | PT =86       | 10            | 38.1      | 3.3           | 8.7%          |  |  |
| Dakota Nursing Program Consortium (DCB, LRSC,  |              |               |           |               |               |  |  |
| BSC & WSC) *Four college partners, each with a | 26 FT and 27 |               |           |               |               |  |  |
| PN & RN Program                                | PT = 53      | 5             | 34.15     | 1.825         | 5.34%         |  |  |
| *DNPC Bismarck State College                   | 6 FT and 11  |               |           |               |               |  |  |
|  | PT = 17      | 1             | 9.3       | 0.2           | 2.2%          |  |  |
| *DNPC Dakota College at Bottineau              | 7 FT and 8   |               |           |               |               |  |  |
| _  | PT = 15      | 2             | 9.5       | 1.5           | 15.8%         |  |  |
| *DNPC Lake Region State College                | 9 FT and 4   |               |           |               |               |  |  |
|  | PT = 13      | 0             | 10.2      | 0             | 0%            |  |  |
| *DNPC Williston State College                  | 4 FT and 4   |               |           |               |               |  |  |
| _  | PT = 8       | 2             | 5.2       | 0.125         | 2.4%          |  |  |
| Concordia University Moorhead, MN              | 7 FT & 6 PT= |               |           |               |               |  |  |
|  | 13           | 1             | 9         | 0.49          | 0.54%         |  |  |

# **Summer – June 1, 2020**

|   | Faculty N    | lumbers       | FTE Numbers |               |               |
|---|--------------|---------------|-------------|---------------|---------------|
| Program                                       |              |               |             |               | FTE           |
|   |              | Faculty       | Total FTE   | FTE           | Percentage    |
|   | Total Number | Participating | (FT & PT    | Participating | Participating |
|   | of Faculty   | in FDP        | combined)   | in FDP        | in FDP        |
| North Dakota State University (BSN & Graduate | 39 FT & 21   |               |             |               |               |
| Programs; 2 sites)                            | PT =60       | 2             | 44.9        | 0.74          | 1.6%          |
| Dakota Nursing Program Consortium (DCB,       |              |               |             |               |               |
| LRSC, BSC & WSC) *Four college partners, each | 26 FT and 26 |               |             |               |               |
| with a PN & RN Program                        | PT = 52      | 5             | 33.475      | 1.825         | 5.45%         |
| *DNPC Bismarck State College                  | 6 FT and 11  |               |             |               |               |
|   | PT = 17      | 1             | 9.3         | 0.2           | 2.2%          |
| *DNPC Dakota College at Bottineau             | 7 FT and 7   |               |             |               |               |
|   | PT = 14      | 1             | 9.0         | 0.25          | 2.8%          |
| *DNPC Lake Region State College               | 9 FT and 4   |               |             |               |               |
| -   | PT = 13      | 0             | 10.15       | 0             | 0%            |
| *DNPC Williston State College                 | 4 FT and 4   |               |             |               |               |
| _   | PT = 8       | 3             | 5.025       | 1.375         | 27.4%         |

# NORTH DAKOTA CLINICAL PRACTICE SITES

|     | Clinical Agency                             | City<br>Location | Program's Utilizing the Agency              | Students   |
|-----|---|------------------|---|------------|
| 1.  | 319 Medical Group                           | Grand Forks      | UND   | RN, NP     |
| 2.  | 5 <sup>th</sup> Medical Group               | Grand Forks      | UND   | RN, NP     |
| 3.  | All About Kids, Inc.                        | Grand Forks      | UND   | RN, NP     |
| 4.  | Altru Health Clinic Lake Region             | Devils Lake      | LRSC  | PN         |
| 5.  | Altru Health Clinic Lake Region             | Grand Forks      | LRSC  | PN         |
| 6.  | Altru Health Systems Hospital               | Grand Forks      | LRSC; UND; NDSCS; NDSU                      | PN, RN, NP |
| 7.  | Altru Home Health                           | Devils Lake      | LRSC  | PN         |
| 8.  | Altru Family YMCA                           | Grand Forks      | UND   | NP         |
| 9.  | Altru Wound Clinic                          | Grand Forks      | U of Mary                                   | NP         |
| 10. | Anne Carlson Center                         | Jamestown        | BSC; DCB; U of Mary; U of Jamestown; NDSCS  | PN, RN     |
| 11. | Anne Carlson Center                         | Bismarck         | U of Mary                                   | RN         |
| 12. | ANOVA Family Health Center, Inc.            | Watford City     | U of Mary, NDSU                             | RN, NP     |
| 13. | Ashley Medical Center                       | Ashley           | NDSU  | NP         |
| 14. | Aurora Medical Park                         | Grand Forks      | UND   | RN, NP     |
| 15. | Ave Maria                                   | Jamestown        | U of Jamestown                              | RN         |
| 16. | Balanced Minds                              | Bismarck         | U of Mary                                   | RN         |
| 17. | Baptist Home                                | Bismarck         | BSC;  | PN         |
| 18. | BECEP                                       | Bismarck         | U of Mary                                   | RN         |
| 19. | Bethany Homes                               | Fargo            | Concordia College, Moorhead, MN; NDSU       | RN         |
| 20. | Bethany Retirement Living                   | Fargo            | NDSCS                                       | PN         |
| 21. | Bethel Lutheran Home                        | Williston        | WSC   | PN, RN     |
| 22. | Bismarck Burleigh Detention<br>Center       | Bismarck         | U of Mary                                   | RN         |
| 23. | Bismarck Burleigh Public Health             | Bismarck         | U of Mary; NDSU                             | RN         |
| 24. | Bismarck Public Elementary<br>Schools       | Bismarck         | NDSU  | RN         |
| 25. | Bone & Joint Center                         | Bismarck         | UND   | NP         |
| 26. | Brookdale Brentmoor Assisted Living         | Minot            | MSU   | RN         |
| 27. | Calvary Lutheran Church                     | Grand Forks      | UND   | RN         |
| 28. | Cass County Public Health                   | Fargo            | NDSU  | RN         |
| 29. | Cavalier County Memorial<br>Hospital        | Langdon          | UND   | RN, NP     |
| 30. | Central Valley Health Unit                  | Jamestown        | U of Jamestown; NDSU                        | RN         |
| 31. | CHI Lisbon Health                           | Lisbon           | NDSCS                                       | RN         |
| 32. | CHI Oakes Community Hospital                | Oakes            | UND   | RN, NP     |
| 33. | CHI St. Alexius Dickinson<br>Medical Clinic | Dickinson        | DSU;  | PN         |
| 34. | CHI St. Alexius Health                      | Dickinson        | DSU;  | PN, RN     |
| 35. | CHI St. Alexius Health                      | Mandan           | NDSU  | RN         |
| 36. | CHI St. Alexius Home Care and Hospice       | Williston        | WSC   | RN         |
| 37. | CHI St. Alexius Home Care and Hospice       | Bismarck         | U of Mary                                   | RN         |
| 38. | CHI St. Alexius Hospital                    | Devils Lake      | LRSC  | PN, RN     |
| 39. | CHI St. Alexius Medical Center              | Bismarck         | BSC; NDSU; SBC; U of Mary; UND; UTTC; NDSCS | PN, RN     |
| 40. | CHI St. Joseph's Hospital and Health Center | Dickinson        | U of Mary                                   | NP         |

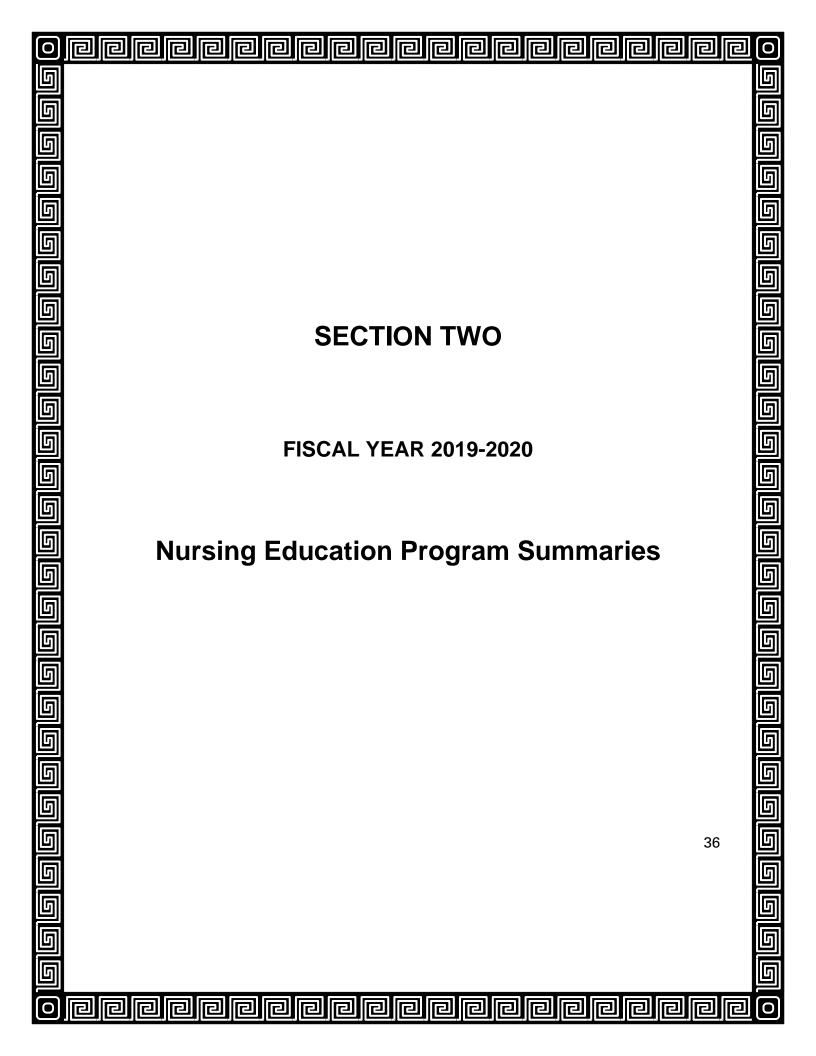
| 41.  | CHI Partial Hospitalization   | Bismarck   | NDSU  | RN   |
|--|---|--|---|--|
| 42.  | CHI Washburn Family Clinic  | Washburn   | NDSU  | RN   |
| 43.  | Children's Advocacy Center  | Bismarck   | NDSU  | RN   |
| 44.  | Circle of Nations Wahpeton  | Wahpeton   | NDSCS   | PN   |
|  | Indian School   |  |   |  |
| 45.  | City & County Health Clinic   | Minot  | MSU   | RN   |
| 46.  | City County Health Department   | Valley City  | DCB; NDSU   | PN, RN                                     |
| 47.  | Coal Country Clinic   | Beulah   | BSC;  | PN   |
| 48.  | Coal County Community Health  |  |   |  |
|  | Center  | Hazen  | NDSU  | RN   |
| 49.  | Community Action  | Bismarck   | NDSU  | RN   |
| 50.  | Comprehensive Pediatric Clinic  | Williston  | WSC   | RN   |
| 51.  | Cooper House, Fargo<br>Healthcare Center  | Fargo  | NDSU  | RN   |
| 52.  | Craven Hagen Clinic   | Williston  | WSC;  | PN   |
| 53.  | Custer Family Health  | Mandan   | BSC; SBC; U of Mary; NDSU                         | PN, RN                                     |
| 54.  | Dakota Alpha  | Mandan   | BSC; U of Mary                                    | PN, RN                                     |
| 55.  | Dakota Boys & Girls Ranch   | Bismarck   | NDSU  | RN   |
| 56.  | Dakota Boys & Girls Ranch   | Minot  | MSU   | RN   |
| 57.  | Dakotah Foundation  | Bismarck   | UTTC  | PN   |
| 58.  | Dakotah Recovery Center   | Bismarck   | NDSU  | RN   |
| 59.  | Devils Lake Community Clinic  | Devils Lake  | LRSC  | PN   |
| 60.  | Dickinson Public Schools  | Dickinson  | DSU   | RN   |
| 61.  | Drake Counseling Center   | Grand Forks  | UND   | RN, NP                                     |
| 62.  | Duane R. Dorheim Group Home   | Grand Forks  | UND   | NP   |
| 63.  | Edgewood Vista Assisted Living  | Minot  | MSU   | RN   |
| 64.  | Elbowoods Memorial Health<br>Center HIS Clinic  | New Town   | WSC   | PN, RN                                     |
| 65.  | Elim Care Center  | Fargo  | Concordia College, Moorhead, MN; NDSCS; NDSU      | PN, RN                                     |
| 66.  | Elm Crest Manor   | New Salem  | BSC   | PN   |
| 67.  | Essentia Health   | Wahpeton   | NDSCS; NDSU                                       | PN, NP                                     |
| 68.  | Essentia Health   | Fargo  | Concordia College, Moorhead, MN; NDSU; UND; NDSCS | RN, NP                                     |
| 69.  | Essentia Health Home Care   | Fargo  | Concordia College, Moorhead, MN; U of Mary        | RN, NP                                     |
| 70.  | Eventide Heartland Care   | Devils Lake  | LRSC U of Jamestown                               | RN<br>RN                                   |
| 71.  | Eventide High Acres Eventide Nursing Home   | Jamestown  | NDSU  |  |
| 72.  | Evergreen Assisted Living   | Fargo<br>Dickinson   | DSU   | RN   |
| 73.  | Center  |  |   | RN   |
| 74.  | Family Healthcare Center  | Fargo  | NDSU  | NP   |
| 75.  | Fargo Cass Public Health  | Fargo  | Concordia College, Moorhead, MN; NDSU             | RN   |
| 76.  | Fargo Center for Dermatology  | Fargo  | NDSU  | RN   |
| 77.  | First Choice  | Bismarck   | U of Mary   | RN   |
| 78.  |   |  |   |  |
|  | First District Health Unit  | Minot  | MSU   | RN   |
| 79.  | First District Health Unit Friendship, Inc.   | Minot<br>Fargo   | MSU<br>NDSCS                                      | PN   |
| 80.  | First District Health Unit Friendship, Inc. Four Seasons Wellness   | Minot<br>Fargo<br>Steele   | MSU<br>NDSCS<br>NDSU                              | PN<br>RN                                   |
| 80.<br>81.   | First District Health Unit Friendship, Inc. Four Seasons Wellness Ft. Yates School District   | Minot Fargo Steele Ft. Yates   | MSU NDSCS NDSU SBC                                | PN<br>RN<br>PN                             |
| 80.<br>81.<br>82.                                    | First District Health Unit Friendship, Inc. Four Seasons Wellness Ft. Yates School District Garrison Memorial Hospital  | Minot Fargo Steele Ft. Yates Garrison  | MSU NDSCS NDSU SBC BSC                            | PN<br>RN<br>PN<br>RN                       |
| 80.<br>81.<br>82.<br>83.                             | First District Health Unit Friendship, Inc. Four Seasons Wellness Ft. Yates School District Garrison Memorial Hospital Good Samaritan Center  | Minot Fargo Steele Ft. Yates Garrison Oakes  | MSU NDSCS NDSU SBC BSC NDSCS                      | PN<br>RN<br>PN<br>RN<br>PN                 |
| 80.<br>81.<br>82.<br>83.<br>84.                      | First District Health Unit Friendship, Inc. Four Seasons Wellness Ft. Yates School District Garrison Memorial Hospital Good Samaritan Center Good Samaritan Center  | Minot Fargo Steele Ft. Yates Garrison Oakes Bottineau  | MSU NDSCS NDSU SBC BSC NDSCS DCB;                 | PN<br>RN<br>PN<br>RN<br>PN<br>PN           |
| 80.<br>81.<br>82.<br>83.<br>84.                      | First District Health Unit Friendship, Inc. Four Seasons Wellness Ft. Yates School District Garrison Memorial Hospital Good Samaritan Center Good Samaritan Center Good Samaritan Center  | Minot Fargo Steele Ft. Yates Garrison Oakes Bottineau Devils Lake                                  | MSU NDSCS NDSU SBC BSC NDSCS DCB; LRSC            | PN<br>RN<br>PN<br>RN<br>PN<br>PN<br>PN, RN |
| 80.<br>81.<br>82.<br>83.<br>84.<br>85.               | First District Health Unit Friendship, Inc. Four Seasons Wellness Ft. Yates School District Garrison Memorial Hospital Good Samaritan Center Good Samaritan Center Good Samaritan Center Good Shepherd Home                               | Minot Fargo Steele Ft. Yates Garrison Oakes Bottineau Devils Lake Watford City                     | MSU NDSCS NDSU SBC BSC NDSCS DCB; LRSC            | PN<br>RN<br>PN<br>RN<br>PN<br>PN<br>PN, RN |
| 80.<br>81.<br>82.<br>83.<br>84.<br>85.<br>86.        | First District Health Unit Friendship, Inc. Four Seasons Wellness Ft. Yates School District Garrison Memorial Hospital Good Samaritan Center Good Samaritan Center Good Samaritan Center Good Shepherd Home Grafton Unity Medical Center  | Minot Fargo Steele Ft. Yates Garrison Oakes Bottineau Devils Lake Watford City Grafton             | MSU NDSCS NDSU SBC BSC NDSCS DCB; LRSC WSC        | PN RN PN RN PN PN PN PN, RN PN NP          |
| 80.<br>81.<br>82.<br>83.<br>84.<br>85.<br>86.<br>87. | First District Health Unit Friendship, Inc. Four Seasons Wellness Ft. Yates School District Garrison Memorial Hospital Good Samaritan Center Good Samaritan Center Good Shepherd Home Grafton Unity Medical Center Grand Forks Head Start | Minot Fargo Steele Ft. Yates Garrison Oakes Bottineau Devils Lake Watford City Grafton Grand Forks | MSU NDSCS NDSU SBC BSC NDSCS DCB; LRSC WSC UND    | PN RN PN RN PN PN PN PN, RN PN NP RN       |
| 80.<br>81.<br>82.<br>83.<br>84.<br>85.<br>86.        | First District Health Unit Friendship, Inc. Four Seasons Wellness Ft. Yates School District Garrison Memorial Hospital Good Samaritan Center Good Samaritan Center Good Samaritan Center Good Shepherd Home Grafton Unity Medical Center  | Minot Fargo Steele Ft. Yates Garrison Oakes Bottineau Devils Lake Watford City Grafton             | MSU NDSCS NDSU SBC BSC NDSCS DCB; LRSC WSC        | PN RN PN RN PN PN PN PN, RN PN NP          |

| 91.  | Grand Forks Public Health                               | Grand Forks  | UND  | RN, NP     |
|------|---|--------------|--|------------|
| 92.  | Grand Forks Public Schools                              | Grand Forks  | UND  | RN         |
| 93.  | Grand Forks Senior Center                               | Grand Forks  | UND  | RN         |
| 94.  | Great Plains Women's Health<br>Center                   | Williston    | WSC  | RN         |
| 95.  | Harbor Health Clinic                                    | Fargo        | NDSU   | RN         |
| 96.  | Head Start  | Devils Lake  | LRSC   | PN         |
| 97.  | Head Start  | Mayville     | LRSC   | PN         |
| 98.  | Head Start  | New Town     | WSC  | PN         |
| 99.  | Heart of America Medical Center                         | Rugby        | DCB  | PN         |
| 100. | Heartland Care Center                                   | Devils Lake  | LRSC   | PN         |
| 101. | Heartview Addiction Treatment Center                    | Bismarck     | BSC; NDSU  | RN         |
| 102. | Heritage Centre Senior Center                           | Jamestown    | U of Jamestown   | RN         |
| 103. | Hetland ENT   | Bismarck     | NDSU   | RN         |
| 104. | Homeless Health Family<br>Healthcare Center             | Fargo        | NDSU   | RN         |
| 105. | Hospice of the Red River Valley                         | Fargo        | Concordia College, Moorhead, MN; NDSU                  | RN         |
| 106. | Immanuel Christina Children's Center                    | Grand Forks  | UND  | RN         |
| 107. | Internal Medical Associates                             | Fargo        | NDSU   | NP         |
| 108. | Jacobson Memorial Hospital<br>Care Center               | Elgin        | NDSU   | RN         |
| 109. | James River Correctional Center                         | Jamestown    | U of Jamestown   | RN         |
| 110. | Jamestown Head Start                                    | Jamestown    | U of Jamestown   | RN         |
| 111. | Jamestown Public Schools                                | Jamestown    | U of Jamestown   | RN         |
| 112. | Jamestown Regional Medical Center                       | Jamestown    | DCB; LRSC; NDSCS; U of Mary; UND; U of Jamestown; NDSU | PN, RN, NP |
| 113. | Jamestown Regional Medical<br>Center Home Health        | Jamestown    | U of Jamestown   | RN         |
| 114. | Jamestown VA  | Jamestown    | NDSU   | NP         |
| 115. | Johnson Clinic  | Rugby        | DCB  | PN         |
| 116. | Kidder County Community Health Care                     | Steele       | U of Mary  | NP         |
| 117. | Kinder Kidz Childcare                                   | Dickinson    | DSU;   | PN         |
| 118. | Knife River Care Center                                 | Beulah       | BSC;   | PN         |
| 119. | Lake Region District Health Unit                        | Devils Lake  | LRSC   | PN, RN     |
| 120. | Leach Home  | Wahpeton     | NDSCS  | PN         |
| 121. | Linton Medical Center                                   | Linton       | NDSU   | NP         |
|      | Lifeways Clinic   | Bismarck     | UND  | RN         |
| 123. | Lisa Watkins, Psych NP                                  | Bismarck     | NDSU   | RN, NP     |
| 124. | Luther Memorial Home                                    | Mayville     | LRSC   | PN, RN     |
| 125. | Lutheran Social Services of ND<br>New American Services | Grand Forks  | UND  | RN         |
| 126. | Manchester House  | Bismarck     | BSC; UTTC  | PN, RN     |
| 127. | Maple View Memory Care<br>Assisted Living               | Minot        | MSU  | RN         |
| 128. | Mayville Public Health                                  | Mayville     | LRSC   | RN         |
| 129. | McKenzie County Healthcare<br>System                    | Watford City | MSU, NDSU  | RN         |
| 130. | Medical Arts Surgery Center                             | Bismarck     | U of Mary  | RN         |
| 131. | Mercy Hospital  | Valley City  | DCB; NDSCS   | RN         |
| 132. | Mercy Medical Center of Devils<br>Lake                  | Devils Lake  | UND  | RN         |
| 133. | Mercy Medical Center                                    | Williston    | NDSU   | RN         |
| 134. | Merit Care Clinic                                       | Valley City  | DCB  | PN         |

| 135. | Metro Ambulance                                   | Mandan      | NDSU   | RN         |
|------|---|-------------|--|------------|
| 136. | MidDakota Clinic                                  | Bismarck    | U of Mary  | RN         |
| 137. | Miller Pointe                                     | Mandan      | NDSU   | RN         |
| 138. | Ministry on the Margins                           | Bismarck    | U of Mary; NDSU  | RN         |
| 139. | Minot AFB   | Minot       | MSU  | RN         |
| 140. | Minot Catholic Schools                            | Minot       | MSU  | RN         |
| 141. | Minot Head Start                                  | Minot       | MSU  | RN         |
| 142. | Minot Public Schools                              | Minot       | MSU  | RN         |
| 143. | Missouri Slope Lutheran Care<br>Center            | Bismarck    | U of Mary; UTTC  | PN, RN     |
| 144. | Mountainbrooke                                    | Grand Forks | UND  | RN         |
| 145. | Mountrail Bethel Home                             | Stanley     | WSC  | PN         |
| 146. | Mountrail County Medical Center                   | Stanley     | WSC  | RN         |
| 147. | Mountrail County Rural Health<br>Clinic           | Stanley     | WSC  | PN         |
| 148. | MSU Clinics                                       | Minot       | MSU  | RN         |
| 149. | Nedrose Public School                             | Minot       | MSU  | RN         |
| 150. | ND Department of Human<br>Services                | Bismarck    | UND  | RN         |
| 151. | ND School for the Deaf                            | Devils Lake | LRSC   | RN         |
| 152. | ND Sim Truck and Simulation<br>Center             | Bismarck    | NDSU   | RN         |
| 153. | ND State Hospital                                 | Jamestown   | DSU; BSC; DCB; LRSC; WSC; U of Mary; U of Jamestown; NDSCS | PN, RN     |
| 154. | ND State Penitentiary                             | Bismarck    | U of Mary; NDSU  | RN         |
| 155. | ND Youth Correctional Center                      | Mandan      | U of Mary; NDSU  | RN         |
| 156. | NDSU Student Health Services                      | Fargo       | NDSU   | NP         |
| 157. | North Central Human Service<br>Center             | Minot       | MSU  | RN         |
| 158. | North Central Human Service<br>Center             | Minot       | WSC  | RN         |
| 159. | Northeast Human Service<br>Center                 | Grand Forks | UND  | RN         |
| 160. | Northlands Rescue Mission                         | Grand Forks | UND  | RN         |
| 161. | Northwest Human Service<br>Center                 | Williston   | WSC  | RN         |
| 162. | Northwood Deaconess Health<br>Center              | Northwood   | LRSC; UND; NDSU  | PN, RN     |
| 163. | Orthopedic & Sports Medicine<br>Specialists Fargo | Fargo       | U of Mary  | NP         |
| 164. | Parkside Lutheran Home                            | Lisbon      | NDSCS  | PN         |
| 165. | Pediatric Arts Clinic                             | Fargo       | NDSU   | NP         |
| 166. | Pembina County Memorial<br>Hospital               | Cavalier    | UND  | NP         |
| 167. | Pioneer House Assisted Living                     | Fargo       | NDSCS  | PN         |
| 168. | Prairie Harvest Human Services Foundation         | Grand Forks | UND  | RN         |
| 169. | Prairie St. Johns                                 | Fargo       | DCB; NDSCS; UND; NDSU                                      | PN, RN, NP |
| 170. | Pride Manchester House                            | Bismarck    | NDSU   | RN         |
| 171. | Quentin Burdick Public Health                     | Belcourt    | DCB  | RN         |
| 172. | Ransom County Public Health                       | Lisbon      | NDSU   | RN         |
| 173. | Red River Behavioral Health<br>System             | Grand Forks | UND  | NP         |
| 174. | Red River Human Services                          | Wahpeton    | NDSCS  | PN         |
| 175. | REM Home for Children                             | Minot       | MSU  | RN         |
| 176. | Rivers Edge Hospice/Home<br>Health                | Fargo       | NDSCS  | PN         |

| 177. | Ruth Meyers Adolescent Center               | Grand Forks | UND   | NP         |
|------|---|-------------|---|------------|
| 178. | Rosewood on Broadway                        | Fargo       | NDSCS; NDSU   | PN, RN     |
| 179. | Sakakawea Medical Center                    | Hazen       | BSC   | PN         |
| 180. | Sanford Allergy & Immunology                | Bismarck    | NDSU  | RN         |
| 181. | Sanford Health                              | Wahpeton    | NDSCS   | PN         |
| 182. | Sanford Health                              | Bismarck    | BSC; NDSU; NDSCS  | PN, RN, NP |
| 183. | Sanford Health                              | Fargo       | Concordia College, Moorhead, MN; NDSCS; NDSU; U of Mary; UND; U of Jamestown; NDSCS | PN, RN, NP |
| 184. | Sanford Health Dickinson Clinic             | Dickinson   | DSU; NDSU; UND  | PN, RN, NP |
| 185. | Sanford Health LaMoure Clinic               | LaMoure     | UND   | RN         |
| 186. | Sanford Health Valley City Clinic           | Valley City | DCB   | PN, RN     |
| 187. | Sanford Health West                         | Bismarck    | DSU; DCB; U of Mary; UND  | RN         |
| 188. | Sanford Home Health and                     |             |   |            |
|      | Hospice                                     | Bismarck    | U of Mary; NDSU   | RN         |
| 189. | Sanford Living Center                       | Mandan      | SBC   | PN         |
| 190. | Sanford Occupational Health                 | Minot       | MSU   | RN         |
| 191. | Sanford Occupational Medicine               | Bismarck    | NDSU  | RN         |
| 192. | Sanford Pediatric Rehabilitation            | Bismarck    | NDSU  | RN         |
| 193. | Sanford Pediatrics Castle                   | Bismarck    | NDSU  | RN         |
| 194. | Sanford Simulation Center                   | Bismarck    | NDSU  | RN         |
| 195. | Sanford Trauma Services                     | Bismarck    | NDSU  | RN         |
| 196. | SBC & Standing Rock Indian Reservation      | Ft. Yates   | SBC   | PN         |
| 197. | SE ND Community Action<br>Agency Head Start | Wahpeton    | NDSCS   | PN         |
| 198. | Share House                                 | Fargo       | U of Mary   | RN         |
| 199. | Sheyenne Care Center                        | Valley City | DCB   | PN         |
| 200. | Southwest District Health Unit              | Dickinson   | DSU   | RN         |
| 201. | Southwest Healthcare                        | Bowman      | UND   | RN         |
| 202. | Spirit Lake Health Center                   | Fort Totten | LRSC; UND   | RN         |
| 203. | St. Aloisius Hospital                       | Harvey      | BSC   | PN         |
| 204. | St. Andrew's Health Center                  | Bottineau   | DCB   | PN, RN     |
| 205. | St. Annes Guest Home                        | Grand Forks | UND   | RN         |
| 206. | St. Benedict's Health Center                | Dickinson   | DSU   | PN         |
| 207. | St. Catherine's Living Center               | Wahpeton    | NDSCS   | PN         |
| 208. | St. Johns Child Care                        | Wahpeton    | NDSCS   | PN         |
| 209. | St. Luke's Home                             | Dickinson   | DSU   | PN         |
| 210. | St. Vincent's Care Center                   | Bismarck    | UTTC  | PN         |
| 211. | Stadter Psychiatric Center                  | Grand Forks | LRSC; UND   | PN, RN     |
| 212. | Stellar Health Care                         | Fargo       | NDSU  | RN         |
| 213. | Sunflake Preschool & Daycare                | Grand Forks | UND   | RN         |
| 214. | Sunset Drive-A Prospera                     |             |   |            |
|      | Community                                   | Mandan      | SBC; NDSU   | PN, RN     |
| 215. | Teen Challenge                              | Mandan      | U of Mary   | RN         |
| 216. | The Soup Café                               | Bismarck    | NDSU  | RN         |
| 217. | Thrive Anesthesia                           | Bismarck    | NDSU  | RN         |
| 218. | Tioga Long Term Care Center                 | Tioga       | WSC   | RN         |
| 219. | Tioga Medical Center                        | Tioga       | WSC; UND  | RN, PN     |
| 220. | Towner County Cando Clinic                  | Cando       | UND   | RN         |
| 221. | Traill County District Health               | Hillsboro   | NDSU  | RN         |
| 222. | Trinity Cancer Center                       | Minot       | WSC   | RN         |
| 223. | Trinity Community Clinic Western Dakota     | Williston   | UND   | RN         |
| 224. | Trinity Health Clinics                      | Minot       | WSC; MSU  | RN         |
|      |   | •           |   | •          |

| 225. | Trinity Health Home Health & Hospice   | Minot       | MSU  | RN         |
|------|--|-------------|--|------------|
| 226. | Trinity Health Kenmare                 | Kenmare     | UND  | RN         |
| 227. | Trinity Health Medical Center          | Minot       | DCB; WSC; MSU; UND; NDSCS                  | PN, RN, NP |
| 228. | Trinity Health Velva                   | Velva       | UND  | RN         |
| 229. | Trinity Homes                          | Minot       | MSU  | RN         |
| 230. | Trinity Regional Eye Clinic            | Williston   | WSC  | PN         |
| 231. | Tri-Valley Head Start                  | Grand Forks | UND  | RN         |
| 232. | Truyu Grand Forks                      | Grand Forks | UND  | RN         |
| 233. | UND Clinics                            | Grand Forks | UND  | RN         |
| 234. | UND Family Practice                    | Bismarck    | U of Mary                                  | RN         |
| 235. | Underwood Clinic P.C.                  | Underwood   | UND; NDSU                                  | RN, NP     |
| 236. | United Day Nursing, Inc                | Grand Forks | UND  | RN         |
| 237. | University Counseling Center           | Grand Forks | UND  | RN         |
| 238. | Upper Missouri District Health         | Williston   | U of Mary                                  | RN         |
| 239. | Urgent Med                             | Fargo       | NDSU                                       | NP         |
| 240. | Valley Community Health Care           | Larimore    | UND  | RN         |
| 241. | Valley Community Health Care           | Grand Forks | UND  | RN         |
| 242. | Valley Eldercare                       | Grand Forks | LRSC                                       | PN         |
| 243. | Valley Bone & Joint                    | Grand Forks | UND  | RN         |
| 244. | Valley Health                          | Grand Forks | LRSC                                       | PN         |
| 245. | Valley Memorial Homes                  | Grand Forks | UND  | RN         |
| 246. | Veterans Affairs Medical Center        | Fargo       | Concordia College, Moorhead, MN; NDSU; UND | RN, NP     |
| 247. | Vibra Hospital                         | Mandan      | BSC; U of Mary; NDSCS; NDSU                | PN, RN     |
| 248. | Villa Maria                            | Fargo       | NDSCS; NDSU                                | PN         |
| 249. | Viscito Family Medicine                | Grand Forks | UND  | RN         |
| 250. | Volunteer Caregiver Exchange           | Bismarck    | U of Mary                                  | RN         |
| 251. | Walsh County Health Dept.              | Grafton     | UND  | RN         |
| 252. | Walsh County Public Health             | Grafton     | LRSC                                       | RN         |
| 253. | Washburn Clinic                        | Washburn    | NDSU                                       | RN         |
| 254. | WelCore Health                         | Grand Forks | UND  | RN         |
| 255. | Wells County Health Unit               | Harvey      | BSC; MSU                                   | PN, RN     |
| 256. | West Central Human Services<br>Center  | Bismarck    | U of Mary; NDSU                            | RN         |
| 257. | West River Health Services Mott Clinic | Mott        | U of Mary                                  | NP         |
| 258. | West River Regional Medical<br>Center  | Hettinger   | DSU; U of Mary; UND                        | PN, RN, NP |
| 259. | Williams County Correction<br>Center   | Williston   | WSC  | RN         |
| 260. | Wonder Years                           | Grand Forks | UND  | NP         |
| 261. | Wishek Hospital Clinic<br>Association  | Wishek      | U of Mary                                  | NP         |
| 262. | Zion United Methodist Church           | Grand Forks | UND  | RN         |



The ND Board of Nursing requires each approved nursing education program to submit a comprehensive annual report. All annual program data submitted is reviewed and evaluated for compliance with *NDAC Article 54-03.2 Standards for Nursing Education Programs*. Required data submitted by program nurse administrators for the comprehensive annual nursing education report aligns with U.S. Department of Education requirements for ND Board of Nursing recognition as a nationally accredited agency for approval of nurse education in North Dakota.

According to *NDAC Section 54-03.2-07-09 (2a.)* ND Board of Nursing approved nursing education programs are reevaluated at a minimum of every five years to ensure compliance with the standards for nursing education. A program that holds national nursing accreditation may seek the Board's approval through a paper survey process if the program received full approval following an onsite survey of no more than five years prior, if quality indicators remain constant as evidenced by the information provided in the NDBON Annual Nursing Education Report submission, and NCLEX pass rate for first-time test takers has remained above 80% in three of the last four years. If a program does not hold national nursing accreditation, an onsite survey is required every five years. Survey information and Board related actions are described in this section of the report.

Statistical data detailed in this report includes each nursing education program's: 1) Progress toward achievement of stated program objectives 2) Qualifications and major responsibilities of the nurse administrator and each faculty member 3) Current enrollment by class and student-teacher ratios 4) Number of admissions per year for the past five years 6) Number of graduates per year for past five years 7) Curriculum plan 8) Descriptions of resources and facilities, clinical areas and contractual arrangements.

A table within this report provides comprehensive information regarding practice facilities utilized by each of the programs. Performance of students on state board examinations is monitored by the ND Board of Nursing quarterly through NCLEX® reports provided by National Council of State Boards (NCSBN®) Pearson VUE Reports. The past five-year NCLEX® statistics are included in the report. The report also includes quarterly data submitted by programs utilizing NDAC 54-03.2-04-08.1 Faculty Developmental Program during the fiscal year. The Faculty Developmental Program rules allow programs with Board approval to utilize baccalaureate prepared faculty who are continuously enrolled and progressing in a graduate nursing education program. Programs may have up to fifteen percent of faculty full-time equivalents or one faculty full-time equivalent for a program with seven or fewer faculty who are academically unqualified per NDAC.

Each nursing education program is required to submit a current academic year course catalog. This report includes information throughout that verifies the collection of a current academic year course catalog from each of the nursing education programs. Information verified using the course catalog and referred to within the report includes but is not limited to national nursing accreditation, student and academic policies, clinical policies including immunization, background check policies, courses, library resources and admission, progression and graduation policies and curriculum design.

A student handbook or program brochure that includes student policies for selection, progression (promotion) and graduation was provided with each program's annual report data and policies and procedures were reviewed and verified. Each program also provided an explanation of the way the program safeguards student health and safety within their report submission and procedures for the safety and wellbeing of enrolled students was reviewed and verified. Finally, each program submitted yearly fiscal budget information that was reviewed for comparison with the most recent survey report and programmatic change requests as applicable.

The following narrative includes budgetary details provided by each program and program related Board actions for the fiscal year including major programmatic changes and notifications, innovative nursing projects, program surveys and/or compliance reports. To request further information, please contact the ND Board of Nursing at <a href="mailto:contactus@ndbon.org">contactus@ndbon.org</a>.

#### **DAKOTA NURSING PROGRAM CONSORTIUM**

**Programs:** Certificate Practical Nurse and Associate of Science Registered Nurse located at the following colleges: Bismarck State College, Bismarck, ND; Lake Region State College, Devils Lake, ND; Dakota College at Bottineau, Bottineau, ND; and Williston State College, Williston, ND.

Nurse Administrator: Julie Traynor, MS, RN, CNE

#### **Program Directors at Each of the Partner Institutions:**

- Bismarck State College: Andrea Paulson, MSN, RN, CNE
- Lake Region State College: Karen Clementich, MS, RN
- Williston State College: Gail Raasakka, MSN, RN, CNE
- Dakota College at Bottineau: Dawn Romfo, MSN, RN

## Major Programmatic Change Requests and Notifications in compliance with NDAC 54-03.2-06-02:

- October 2019 the Board approved the Dakota Nursing Program Consortium, Bismarck State College, Associate Degree Registered Nurse Program request to add the program to the existing satellite site in Garrison, ND.
- January 2020 the Board approved the Dakota Nursing Program Consortium, Williston State College, Certificate Practical Nurse Program request to add the program to a new satellite site in Watford City, ND.
- April 2020 the Board approved the Dakota Nursing Program Consortium, Dakota College at Bottineau, Certificate Practical Nurse Program request to increase enrollment at the Minot, ND satellite site beginning Fall 2020.
- April 2020 the Board reviewed a notification from the Dakota Nursing Program Consortium,
   Bismarck State College, Associate Degree Registered Nurse Program, regarding the deactivation of the program at the Harvey, ND satellite site for 1-year.

## **Program Survey/Compliance Reports:**

 None. The most recent ND Board of Nursing program survey was an onsite survey conducted in April 2019, with the Board granting continued full program approval through April 2024. The next program survey is scheduled to be on-site in spring 2024.

**Budget Overview:** The Certificate Practical Nurse and Associate of Science Registered Nurse Program budgets for each of the partner institutions are combined for this report.

- BSC-Overall Total PN & ADN: \$735,386. Salary \$601,207. Operations \$105,335. No capital expenditures reported.
- LRSC-Overall Total PN & ADN: \$1,086,034. Salary \$995,067. Operations \$90,967. No capital expenditures reported.
- DCB-Overall Total PN & ADN: \$944,717. Salary \$668,986. Operations \$275,731. No capital expenditures reported.
- WSC-Overall Total PN & ADN: \$541,971. Salary \$478,210. Operations \$63,761. No capital expenditures reported.

#### Comments:

The Dakota Nursing Program Consortium consists of four partner institutions, Bismarck State College, Williston State College, Dakota College at Bottineau, and Lake Region State College, each which offer the certificate practical nurse and associate degree registered nurse programs at their institution. In addition to the programs being available at each of the partner institutions, Dakota Nursing Program Consortium offers the programs via satellite sites in many rural communities throughout North Dakota. The Certificate Practical Nurse Program has satellite sites in Ashley, Hazen, Harvey, Valley City, Rugby, Minot, Mayville, Grand Forks, Tioga, Garrison Fort Berthold, and Watford City. The Associate Degree Registered Nurse Program

has satellite sites in Harvey, Valley City, Minot, Mayville, Grand Forks, Fort Berthold, and Garrison. During this FY Dakota Nursing Program Consortium added additional practical nurse program satellite sites in Watford City and the associate degree registered nurse program to Garrison.

#### **DICKINSON STATE UNIVERSITY**

**Programs:** Associate in Applied Science in Practical Nursing (AASPN) and Bachelor of Science in Nursing Completion (practical nurse to registered nurse) located in Dickinson, ND.

Nurse Administrator: Cheryl Lantz, PhD, RN, CNE

#### Major Programmatic Change Requests and Notifications in compliance with NDAC 54-03.2-06-02:

 October 2019 the Board approved the NDBON staff request for an extension of approval through January 2022 for the Dickinson State University, AASPN & BSN Programs to accommodate the change to quarterly Board meetings as the program has full approval and is in substantial compliance with ND Administrative Code 54-03.2. Standards for Nursing Education Programs.

**Program Survey/Compliance Reports:** None. The most recent ND Board of Nursing program survey was a paper/interim survey conducted in October 2016, with the Board granting continued full program approval through November 2021. That approval was extended through January 2022 this FY to accommodate a new Board meeting schedule. The next program survey is scheduled to be onsite fall 2021.

**Budget Overview:** The Associate in Applied Science in Practical Nursing and Bachelor of Science in Nursing Completion program budgets are combined for this report since separate budgets do not exist for the Department of Nursing.

• Overall Total: \$835,272. Salaries: \$809,232. Operations \$26,040. No capital expenditures reported.

#### MINOT STATE UNIVERSITY

**Program:** Bachelor of Science in Nursing (BSN) located in Minot, ND.

Nurse Administrator: Nicola Roed, DNP, RN, CNE

## Major Programmatic Change Requests and Notifications in compliance with NDAC 54-03.2-06-02:

 October 2019 the Board approved the NDBON staff request for an extension of approval through April 2021 for the Minot State University, BSN Program to accommodate the change to quarterly Board meetings as the program has full approval and is in substantial compliance with ND Administrative Code 54-03.2. Standards for Nursing Education Programs.

**Program Survey/Compliance Reports:** None. The most recent ND Board of Nursing program survey was an onsite survey conducted in March 2016, with the Board granting continued full program approval through March 2021. That approval was extended through April 2021 this FY to accommodate a new Board meeting schedule. The next program survey is a paper/interim survey scheduled for spring 2021.

#### **Budget Overview:**

Overall Total: \$1,506,813. Salaries: \$1,469,827. Operations \$29,896. Capital Expenditures \$7090.

#### NORTH DAKOTA STATE COLLEGE OF SCIENCE

**Programs:** Associate in Applied Science Practical Nursing (AASPN), Associate in Science in Nursing (ASN) to Registered Nurse Completion, and Associate in Applied Science (AAS) Registered Nursing located in Wahpeton, ND.

Nurse Administrator: Barbara Diederick, MSN, RN (through January 13, 2020); Debra Smith, MSN, RNC-NIC

## Major Programmatic Change Requests and Notifications in compliance with NDAC 54-03.2-06-02:

- July 2019 the Board approved the North Dakota State College of Science, Associate of Applied Science Practical Nurse Program request to add the program to the existing satellite site in Fargo, ND.
- October 2019 the Board reviewed a notification from North Dakota State College of Science, AASPN, ASN, & AAS Programs regarding a change in Nurse Administrator. Barb Diederick, current nurse administrator will retire effective January 13, 2020. Debra Smith has been selected as the next nurse administrator and succession planning has been implemented.

## **Program Survey/Compliance Reports:**

 None. The most recent ND Board of Nursing program survey was a paper/interim survey conducted in May 2016, with the Board granting continued full program approval through May 2021. The next program survey is scheduled to be onsite in spring 2021.

**Budget Overview:** The Associate in Applied Science Practical Nursing (AASPN), Associate in Science in Nursing (ASN) to Registered Nurse Completion, and Associate in Applied Science (AAS) Registered Nursing budgets are combined for this report since separate budgets do not exist for the Department of Nursing.

• Overall Total: \$1,393,788. Salaries: \$1,272,059. Operations \$85,630. Capital expenditures \$36,099.

## NORTH DAKOTA STATE UNIVERSITY

**Program:** Bachelor of Science in Nursing (BSN), LPN to BSN, BSN to Doctor of Nursing Practice (DNP), Family Nurse Practitioner with sites located in Fargo, and Bismarck, ND.

Nurse Administrator: Carla Gross, PhD, RN

Bismarck Site Program Director: Wendy Kopp, PhD, RN-BC

#### Major Programmatic Change Request and Notifications in compliance with NDAC 54-03.2-06-02:

 October 2019 the Board approved the NDBON staff request for an extension of approval through July 2022 for the North Dakota State University, BSN and DNP Programs to accommodate the change to quarterly Board meetings as the program has full approval and is in substantial compliance with ND Administrative Code 54-03.2. Standards for Nursing Education Programs.

## **Program Survey/Compliance Reports:**

 None. The most recent ND Board of Nursing program survey was a paper/interim survey conducted in May 2017, with the Board granting continued full program approval through May 2022. That approval was extended through July 2022 this FY to accommodate a new Board meeting schedule. The next program survey is scheduled to be onsite in spring 2022. **Budget Overview:** The Baccalaureate and Doctor of Nursing practice program budgets are combined for this report since separate budgets do not exist for the School of Nursing. The operations budget does not include student fees or development funds.

Overall Total: \$6,234,638. Salaries: \$5,911,906. Operations \$322,732. No capital expenditures reported.

## **RASMUSSEN UNIVERSITY**

**Program:** Bachelor of Science in Nursing (BSN), Traditional and Second Degree Accelerated Bachelor of Science in Nursing (A-BSN) located in Fargo, ND.

**Nurse Administrator:** Georgia Vest, DNP, RN (June 15, 2019 to September 30, 2019); Audrey Charchenko, DNP, RN (October 1, 2019)

## Major Programmatic Change Requests and Notifications in compliance with NDAC 54-03.2-06-02:

- July 2019 the Board reviewed a notification from Rasmussen College, School of Nursing Vice
  President, Dr. Joan Rich regarding a change in Nurse Administrator for the Baccalaureate Program,
  Fargo, ND. Dr. Erica Evans resigned her position effective June 14, 2019. Dr. Georgia Vest will
  serve as Interim Nurse Administrator until a qualified candidate is hired.
- October 2019 the Board reviewed a notification from Rasmussen College, School of Nursing, Vice President, Dr. Joan Rich regarding a change in Nurse Administrator for the Baccalaureate Program, Fargo, ND. Dr. Audrey Charchenko was appointed to the position as of October 1, 2019.
- January 2020 the Board reviewed a notification from Rasmussen College, School of Nursing Vice President, Dr. Joan Rich regarding a change to the name of the institution to Rasmussen University. The name change will be effective October 2020.

## **Program Survey/Compliance and Progress Reports:**

- July 2019 the Board found the Rasmussen College baccalaureate degree nursing education
  program in substantial compliance with NDAC 54-03.2. Standards for Nursing Education Programs
  and granted continued initial approval of the program until July 2020 and required an onsite survey
  in May 2020.
- April 2020 the Board approved the NDBON staff request for an extension of continued initial approval through October 2020 and change to the onsite survey date for the Rasmussen College, School of Nursing, Baccalaureate Degree Program due to state emergency restrictions in place related to the COVID-19 pandemic.

#### **Budget Overview:**

- Overall Total: \$563,000. Salaries: \$365,000. Operations \$188,000. Capital expenditures \$10,000.
- This is the third FY budget figures provided by the program, since the program was granted initial approval in July 2017.

#### Comments:

In January 2017 Rasmussen College, School of Nursing submitted required documentation for review in support of opening a new baccalaureate nursing education program at the College's Fargo, ND campus. An onsite survey was conducted by ND Board of Nursing staff in June 2017 and the program was granted initial approval by the Board July 2017. Compliance and progress reports submitted each FY have demonstrated alignment with proposed plans and adequate resources to achieve program outcomes. An onsite survey for continued initial approval and consideration of full approval was postponed until fall 2020 due to the pandemic.

#### SITTING BULL COLLEGE

Programs: Associate of Science Practical Nurse (ASPN) located in Fort Yates, ND.

Nurse Administrator: D'Arlyn Bauer, PhD, RN

## Major Programmatic Change Requests and Notifications in compliance with NDAC 54-03.2-06-02:

 October 2019 the Board approved the NDBON staff request for an extension of approval through January 2021 for the Sitting Bull College, ASPN Program to accommodate the change to quarterly Board meetings as the program has full approval and is in substantial compliance with ND Administrative Code 54-03.2. Standards for Nursing Education Programs.

### **Program Survey/Compliance Reports:**

- July 2019 the Board found the compliance report submitted by Sitting Bull College, Division of Nursing, associate degree practical nurse program nurse administrator addressing the issue of partial compliance with NDAC 54-03.2-02-06. Financial Support partially met the standard; and found the program in substantial compliance with NDAC 54-03.2; and continued full approval until November 2020 as granted November 19, 2015 and required an onsite survey fall 2020.
- The most recent ND Board of Nursing program survey was an onsite survey conducted in November 2015, with the Board granting continued full program approval through November 2020. That approval was extended through January 2021 this FY to accommodate a new Board meeting schedule. The next program survey is scheduled to be onsite in fall 2020.

**Budget Overview:** The ASPN program is funded primarily through grants. The Native American Career and Technical Education Program [NACTEP] grant provides most of the funding for salaries and supplies. Additional funding comes from Title II, general funds, academics, student fees, and the state of North Dakota through the Higher Education budget for the Nursing Consortium.

• Overall Total: \$131,702. Salaries: \$121,833. Operations \$9,869. No capital expenditures reported.

#### Comments:

The most recent program survey in November 2015 revealed the need for additional support staff and faculty to ensure program sustainability and promote growth. Although open positions have been advertised since fall 2016, there has been limited success with hiring additional faculty. A succession plan completed by the nurse administrator FY 2016-2017 included planned retirement dates for the current nurse administrator and faculty member. Pending retirements will require the program to secure qualified individuals by Spring 2020, or the College will face difficult decisions regarding continuation of the program in the future.

#### **UNIVERSITY OF JAMESTOWN**

Program: Bachelor of Science in Nursing (BSN) located in Jamestown, ND.

Nurse Administrator: Kimberly Ash, DNP, RN, CNE

## Major Programmatic Change Requests and Notifications in compliance with NDAC 54-03.2-06-02:

- July 2019 the Board approved the University of Jamestown, Department of Nursing,
  Baccalaureate Program request for an exception to NDAC 54-03.2-04-08 Employment of
  Academically Unqualified Faculty, subsection 3. other circumstances as approved by the board for
  the 2019 fall semester that allowed the use of baccalaureate-prepared registered nurses not
  enrolled in a graduate program for clinical practice instruction required for course NRSG 424
  child/adult health III.
- October 2019 the Board approved the NDBON staff request for an extension of approval through January 2020 for the University of Jamestown, Department of Nursing, Baccalaureate Program to accommodate the change to quarterly Board meetings as the program has full approval and is in substantial compliance with ND Administrative Code 54-03.2. Standards for Nursing Education Programs.

## **Program Survey/Compliance Reports:**

 January 2020 the Board found the University of Jamestown Baccalaureate Degree Nursing Education Program in substantial compliance with ND Administrative Code 54-03.2. Standards for Nursing Education Programs; and granted full approval until January 2025; and required an onsite survey Fall 2024.

## **Budget Overview:**

• Overall Total: \$668,074. Salaries: \$626,254. Operations \$25,835. Capital expenditures \$15,985.

#### **UNIVERSITY OF MARY**

**Program:** Bachelor of Science in Nursing (BSN), LPN to BSN Completion, accelerated 2<sup>nd</sup> Degree BSN, BSN to Doctor of Nursing Practice (DNP), Family Nurse Practitioner located in Bismarck, ND.

Nurse Administrator: Glenda Reemts, PhD, RN

## Major Programmatic Change Requests and Notifications in compliance with NDAC 54-03.2-06-02:

 July 2019 the Board approved the University of Mary, School of Health Sciences, Division of Nursing, baccalaureate program request for the addition of course NUR 361 and a change to overall credit hours from 70 to 71 in the traditional and accelerated tracks and from 60 to 61 in the LPN to BSN track.

### **Program Survey/Compliance Reports:**

• None. The most recent ND Board of Nursing program survey was a Paper/Interim survey conducted in January 2017, with the Board granting continued full program approval through January 2022. The next program survey is scheduled to be onsite in fall 2021.

**Budget Overview:** The budgets for the University of Mary, Division of Nursing undergraduate and graduate programs were reported separately, but historically have been reported as combined for this report. The budgets were reported separately beginning FY 2016-2017.

- Overall Undergraduate Program Total: \$1,806,159. Salaries: \$1,643,701. Operations \$162,458. No capital expenditures were reported. Capital expenditures were taken from the simulation grant and not University monies.
- Overall Graduate Program Total: \$965,882. Salaries: \$919,144. Operations \$46,738. No capital
  expenditures were reported. Capital expenditures were taken from the simulation grant and not
  University monies.

#### **UNIVERSITY OF NORTH DAKOTA**

**Programs:** Bachelor of Science in Nursing (BSN), Accelerated 2<sup>nd</sup> Degree BSN, Master of Science (MS), Nurse Practitioner and Post Baccalaureate to Doctor of Nursing Practice (PB-DNP) Nurse Anesthesia located in Grand Forks, ND. Three master's degree level nurse practitioner specialties are offered, the Psychiatric Mental Health Nurse Practitioner. Adult-Gerontology Primary Care Nurse Practitioner, and Family Nurse Practitioner.

Nurse Administrator: Diana Kostrzewski, PhD, RN

## Major Programmatic Change Requests and Notifications in compliance with NDAC 54-03.2-06-02:

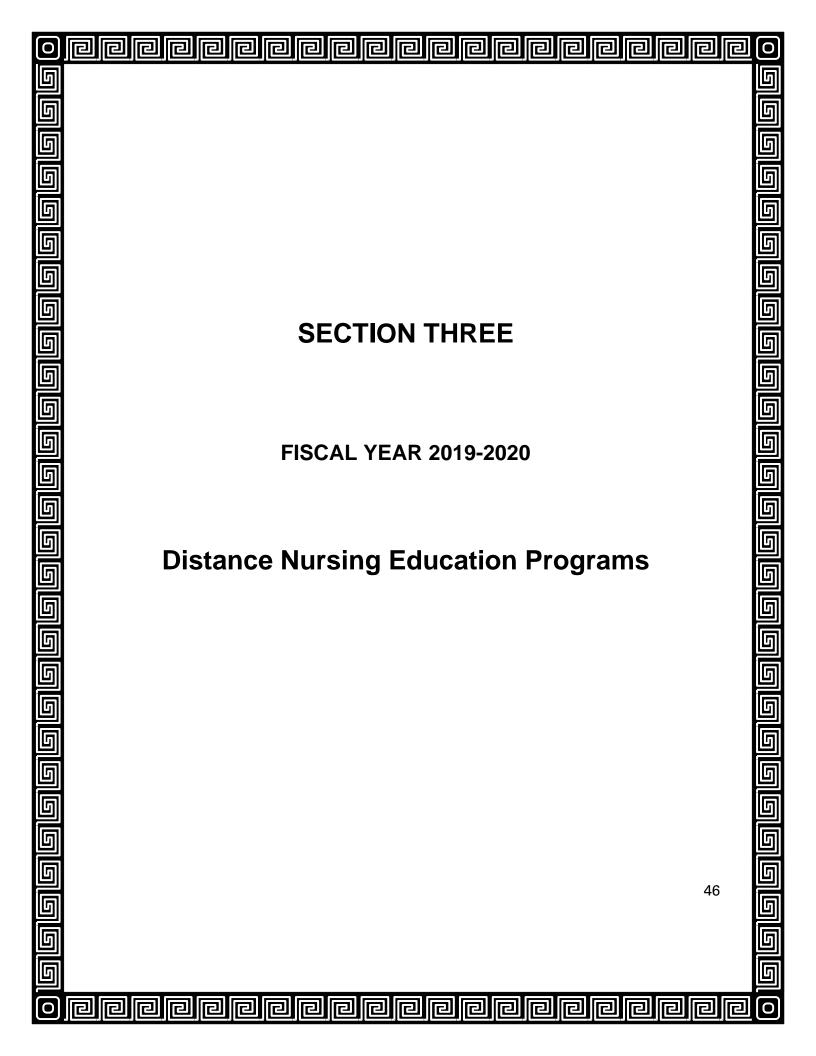
- July 2019 the Board approved the University of North Dakota, CNDP, DON, post-baccalaureate Doctor of Nursing practice (PB-DNP) nurse anesthesia program request for an exception to NDAC 54-03.2-04-08 Employment of Academically Unqualified Faculty, subsection 3. other circumstances as approved by the board for a period of no longer than five years for the allowing master's prepared certified registered nurse anesthetist (CRNA) faculty to teach for the PB-DNP program with oversight by doctorate prepared CRNA faculty and nurse administrator. Master's prepared CRNA faculty must enroll in a doctorate program within one year of employment and the program must submit all requirements under NDAC 54-03.2-04-08.1 Faculty Developmental Program quarterly for each academically unqualified faculty member to ensure compliance with the required 85% academically prepared faculty requirement for the program. The program nurse administrator will submit a compliance report by July 1, 2020.
- October 2019 the Board approved the University of North Dakota (UND) College of Nursing & Professional Disciplines, Master's degree, Nurse Practitioner Programs request for an increase in the collective annual enrollment for the master's degree, Adult Gerontological Primary Care Nurse Practitioner (AGPCNP), Family Nurse Practitioner (FNP), and Psychiatric Mental Health Nurse Practitioner (PMHNP) Programs from 138 to 294 students beginning with Spring 2020.
- October 2019 the Board approved the NDBON staff request for an extension of approval through January 2021 for the University of North Dakota, BSN, MS Nurse Practitioner, and BSN to DNP Nurse Anesthesia Program to accommodate the change to quarterly Board meetings as the program has full approval and is in substantial compliance with ND Administrative Code 54-03.2. Standards for Nursing Education Programs.
- January 2020 the Board approved the University of North Dakota (UND) College of Nursing & Professional Disciplines, Baccalaureate Degree Program request for an increase in enrollment beginning in Fall 2020, and the deletion of Anatomy 204 and Physiology 301, and the addition of BIMD 220/220L Human Anatomy and Physiology 1 and Lab, and BIMD 221/221L Human Anatomy and Physiology 2 and Lab beginning Spring 2021, and an increase of 1 credit hour for a total of 121 credit hours required for degree completion.
- January 2020 Board approved the University of North Dakota, CNPD, DON, Post-Baccalaureate Doctor of Nursing Practice Program Nurse Anesthesia Program request for an increase in enrollment in Fall 2020.

## **Program Survey/Compliance Reports:**

 None. The most recent ND Board of Nursing program survey was a paper/interim survey conducted in November 2015, with the Board granting continued full program approval through November 2020. That approval was extended through January 2021 this FY to accommodate a new Board meeting schedule. The next program survey is scheduled to be onsite in fall 2020.

**Budget Overview: Salary total includes fringe benefits.** The University of North Dakota, College of Nursing and Professional Studies undergraduate and graduate budgets are combined for this report. Salary data includes fringe benefits.

• Overall Total: \$5,594,300. Salaries: \$5,397,989. Operations \$196,311. No capital expenditures reported.



## DISTANCE NURSING EDUCATION PROGRAMS

#### CONCORDIA COLLEGE, MOORHEAD, MINNESOTA

**Program:** Bachelor of Arts with Nursing Major (BAN) ), Accelerated 2<sup>nd</sup> Degree BSN, located in Moorhead. MN.

Nurse Administrator: Jean Bokinskie, PhD, RN (through December 2019); Jack Rydell, DNP, RN

## Major Programmatic Change Requests and Notifications in compliance with NDAC 54-03.2-06-02:

January 2020 the Board reviewed a notification from Concordia College, Moorhead, MN,
Department of Nursing, BAN Program of change in program administration, interim sabbatical
coverage, and related substantive change submitted to Commission on Collegiate Nursing
Education (CCNE).

## **Program Survey/Compliance Reports:**

• January 2020 the Board accepted the Concordia College Baccalaureate Degree Nursing Program survey report and surveyors' findings; and extended approval through the end of the 2019-2020 academic year; and accepted the Nursing Education Committee's recommendation to transition the program from the in-state approval process to the out of state recognition process for student clinical practice placements in ND healthcare facilities beginning with academic year 2020-2021; and applied the in-state program approval survey fee of \$750 paid by Concordia College toward the 2020-2021 academic year recognition fee; and required the nurse administrator to provide evidence of progression with program compliance with 54-03.2-04-04. Baccalaureate or master's degree nurse education program faculty qualifications and 54-03.2-04-08. Employment of academically unqualified faculty by July 1, 2020.

#### **Budget Overview:**

Overall Total: \$ 1,031,352 Salaries: \$ 915,099. Operations \$ 80,049. Capital expenditures \$36,204.

#### Comments:

Concordia College, Moorhead, MN is a distance nursing education program that has requested and received in-state approval from the NDBON since 2005. The program has been approved by the ND Board of Nursing thus has not been required to seek Distance Nursing Education Program Recognition. As a program approved through the in-state survey process, Concordia College-Moorhead, MN has been required to submit annual program data to the ND Board of Nursing to verify continued compliance. Following the most recent onsite survey conducted fall 2019, the program will transition from the in-state approval process to the out of state recognition process for student clinical practice placements in ND healthcare facilities beginning with academic year 2020-2021. Concordia College is also approved by the Minnesota Board of Nursing.

# FISCAL YEAR 2019-2020 RECOGNIZED DISTANCE NURSING EDUCATION PROGRAM STUDENT PLACEMENTS FOR THE PURPOSE OF COMPLETING CLINICAL PRACTICE EXPERIENCES IN NORTH DAKOTA

| Distance Nu                                   | ursing Education Program Recognition 2019-2020 |                                    |                                    |  | Change from 2018-2019                               |                        |   |
|---|--|------------------------------------|------------------------------------|--|---|------------------------|---|
|   | # of<br>Students                               | Spring<br>2020<br># of<br>Students | Summer<br>2020<br># of<br>Students | Total #<br>of<br>Students<br>2019-<br>2020 | Percent<br>of<br>Students<br>Per<br>Program<br>Type | Total<br>2018-<br>2019 | Change<br>in<br>Student<br>Numbers<br>from<br>2018-<br>2019 |
| Degree<br>offered                             |  |                                    |                                    |  |   |                        |   |
| Diploma LPN                                   | 149  | 237                                | 2                                  | 388  | ↓21%  | 488                    | -100  |
| AS, PN/AAS,<br>PN                             | 0  | 0                                  | 0                                  | 0  | 0   | 0                      | 0   |
| ADN/ASN, RN                                   | 192  | 190                                | 0                                  | 382  | ↓28%  | 528                    | -146  |
| LPN to BSN, RN                                |  |                                    |                                    | _  | . 000/  |                        |   |
| 5011 511                                      | 3  | 2                                  | 0                                  | 5  | ↓82%  | 28                     | -23   |
| BSN, RN                                       | 14   | 17                                 | 2                                  | 33   | ↓21%  | 42                     | -9  |
| MSN, CRNA<br>MSN, APRN<br>FNP/NNP<br>WHNP/PMH | 6  | 6                                  | 6                                  | 18   | ↓45%  | 33                     | -15   |
| AGPC  | 46   | 48                                 | 31                                 | 125  | ↓7%   | 135                    | -10   |
| MSN, CNM                                      | 1  | 1                                  | 1                                  | 3  | ↑100%   | 0                      | +3  |
| DNP, FNP                                      | 4  | 5                                  | 2                                  | 11   | ↓35%  | 17                     | -6  |
| DNP, CRNA                                     | 6  | 6                                  | 6                                  | 18   | ↑100%   | 0                      | +18   |
| DNP, CNM                                      | 1  | 0                                  | 0                                  | 1  | ↑100%   | 0                      | +1  |
| TOTAL   | 422  | 512                                | 44                                 | 984  | ↓23%  | 1271                   | -287  |

<sup>\*</sup>Note that Concordia College, Moorhead, MN is approved by the ND Board of Nursing. Therefore, Concordia College nursing students are not included in the above figures. Also note majority of students placed were ND residents.

## RECOGNIZED DISTANCE NURSING EDUCATION REFRESHER COURSE STUDENT PLACEMENTS

| Distance Education Refresher Course Recognition 2018-2019 |              |                    |                |       |  |
|---|--------------|--------------------|----------------|-------|--|
|   | Fall<br>2019 | Spring 2020        | Summer<br>2020 | Total |  |
|   |              | Number of Students |                |       |  |
| LPN   | 0            | 0                  | 0              | 0     |  |
| RN  | 0            | 0                  | 0              | 0     |  |
| TOTAL   | 0            | 0                  | 0              | 0     |  |

## FY 2019-2020 Recognized Distance Nursing Education Programs

The following are the distance nursing education programs recognized by the ND Board of Nursing (fall, spring, and summer semesters) for the purpose of utilization of ND clinical sites and preceptors for student clinical practice experiences.

| Nursing Education<br>Program                          | Program Type                                   | Officially requested recognition status and have met all Section 1 guideline requirements commensurate with degree level | Officially requested student placement in ND for clinical practice experiences and have met all Section 2 clinical practicum guideline requirements |
|---|--|--|---|
| American Sentinel University, Denver, CO              | MSN Nurse Practitioner (APRN) programs         | X  |   |
| Ball State University,<br>Muncie, IN                  | MSN Nurse Practitioner (APRN) programs         | X  |   |
| Bemidji State<br>University,<br>Bemidji, MN           | BSN (RN) Program                               | X  | Х   |
| Bethel University,<br>St. Paul, MN                    | MSN Nurse Midwifery (APRN) program             | X  | X   |
| Bradley University,<br>Peoria, IL                     | DNP & MSN Nurse Practitioner (APRN) programs   | X  | X   |
| Chamberlain<br>University, Downers<br>Grove, IL       | MSN Nurse Practitioner (APRN) programs         | X  |   |
| Concordia University<br>Wisconsin, Mequon, WI         | MSN Nurse Practitioner (APRN) program          | X  | Х   |
| Creighton University,<br>Omaha, NE                    | MSN and DNP Nurse Practitioner (APRN) programs | X  | X   |
| Eastern Kentucky<br>University, Richmond,<br>KY       | MSN and DNP Nurse Practitioner (APRN) programs | X  |   |
| Frontier Nursing<br>University, Hyden, KY             | MSN Nurse Practitioner (APRN) programs         | X  | Х   |
| Georgetown University,<br>Washington, DC              | MSN Nurse Practitioner (APRN) programs         | x  | х   |
| Graceland University, Lamoni, Iowa & Independence, MO | MSN Nurse Practitioner (APRN) programs         | X  |   |

| Herzing University, Menomonee   | MSN Nurse Practitioner (APRN)<br>Program   | x      |   |
|---|--|--------|---|
| Falls, WI Indiana State University, Terre Haute, IN                   | MSN, Nurse Practitioner (APRN)<br>and LPN to BSN Completion<br>programs              |        | V |
| Johns Hopkins<br>University, Baltimore,<br>MD                         | MSN & DNP Nurse Practitioner<br>(APRN) programs                                      | X<br>X | X |
| Lake Area Technical<br>Institute,<br>Watertown, SD                    | Diploma (PN) program   | X      |   |
| Maryville University,<br>St. Louis, MO                                | MSN Nurse Practitioner (APRN) programs   | X      | X |
| Minnesota State Community and Technical College,                      | Diploma (PN) and ADN (RN) programs   |        |   |
| Moorhead, MN  Mount Marty College, Sioux Falls, SD                    | Doctor of Nurse<br>Anesthesia Practice and MSN Nurse<br>Practitioner (APRN) programs | X      | X |
|   |  | Х      | Χ |
| Northland Community<br>and Technical College,<br>East Grand Forks, MN | Diploma (PN) and ADN (RN) programs   |        |   |
| Presentation  | LPN to BSN (RN) and  | X      | X |
| College, Aberdeen, SD   | Baccalaureate programs   | Χ      | Χ |
| Rasmussen College,<br>Moorhead Campus,<br>Moorhead, MN                | Diploma (PN) and ADN (RN) programs   | X      | X |
| Simmons College,<br>Boston, MA  | MSN Nurse Practitioner (APRN) program  | X      | X |
| South Dakota State<br>University,<br>Brookings, SD                    | BSN (RN), MSN and DNP<br>Nurse Practitioner (APRN)<br>programs                       | X      | X |
| South University,<br>Savannah, GA                                     | MSN Nurse Practitioner (APRN) programs   | X      | X |
| Spring Arbor<br>University,<br>Spring Arbor, MI                       | MSN, Nurse Practitioner (APRN) programs  | X      |   |
| Texas Wesleyan University, Ft. Worth, TX                              | MSN Nurse Anesthesia (APRN) program  | X      | X |
| The College of St.<br>Scholastica,<br>Duluth, MN                      | BSN (RN) &<br>BSN to DNP (APRN) programs   | Х      |   |

| United States University, San Diego, CA (Aspen University, Denver, CO) | MSN Nurse Practitioner (APRN)<br>Programs   | x |   |
|--|---|---|---|
|  | MSN Nurse Practitioner (APRN) programs  | X | X |
| University of Minnesota<br>Minneapolis, MN                             | DNP Nurse Practitioner, Nurse<br>Midwifery, Clinical Nurse Specialist<br>(APRN) and BSN and MN (RN)<br>programs |   |   |
|  |   | X | X |
| University of Missouri -<br>Kansas City,<br>Kansas City, MO            | MSN Nurse Practitioner Programs (APRN)  | X | X |
| University of South<br>Alabama,<br>Mobile, AL                          | BSN to DNP and MSN Nurse<br>Practitioner (APRN) programs  | X |   |
| Vanderbilt University,<br>Nashville, TN                                | MSN and DNP Nurse Practitioner (APRN) programs  | X |   |
| Walden University,<br>Minneapolis, MN                                  | MSN Nurse Practitioner (APRN) programs  | X | X |
| Western Dakota<br>Tech, Rapid City, SD                                 | LPN to RN Bridge (RN) program   | Х | X |

No out-of-state Nurse Refresher Courses requested recognition by the NDBON during FY 2019-2020 for purposes of student placement in North Dakota for clinical practice experiences.