NORTH DAKOTA BOARD OF NURSING



NURSING EDUCATION ANNUAL REPORT

FISCAL YEAR 2018-2019

The North Dakota Board of Nursing is recognized by the United States Department of Education as the state approval agency for nurse education in North Dakota



www.ndbon.org

FISCAL YEAR 2018-2019 ANNUAL REPORT OF NORTH DAKOTA BOARD OF NURSING APPROVED NURSING EDUCATION PROGRAMS

Section 1 Nursing Program Statistics

(Page 3)

Nursing Program Approval and Accreditation Status

Admissions Data

- Practical Nursing Program Application and Admissions
- Practical Nursing Program Admission Trends
- Associate Degree Nursing Program Application and Admissions
- Associate Degree Nursing Program Admission Trends
- Baccalaureate Nursing Program Applications and Admissions
- Baccalaureate Nursing Program Admission Trends

• Enrollment History Data

- Practical Nursing Program Enrollment History
- Registered Nursing Program Enrollment History
- Master's Nursing Program Enrollment History
- Doctorate Level Nursing Program Enrollment History

Detailed Enrollment for ND Nursing Programs

- Ladder Enrollment
- Detailed Certificate PN Program Enrollment
- Detailed Associate Degree PN Program Enrollment
- Detailed Baccalaureate Degree Nursing Program Enrollment
- Detailed Associate Degree Nursing Program Enrollment
- Detailed Master's Degree Program Enrollment
- Detailed Doctoral Degree Program Enrollment

Graduates

- Certificate Practical Nurse Graduates
 - Graduation Trends
- Associate Degree Practical Nurse Program
 - Basic & LPN to AASPN
 - Five Year Graduation Trends
- Associate Degree Graduates for RN Licensure
 - LPN/AASPN-ASN
 - LPN/PN-AASN
 - Graduation Trends
- Baccalaureate Degree Graduates for RN Licensure
 - Basic
 - LPN to BSN
 - Diploma to BSN
 - ADN to BSN
 - Five Year Graduation Trends
- Age Trends of Graduates of Undergraduate Programs
- Graduate Level Program Graduates
 - Masters' Graduates per Specialty
 - Master's Program Graduation Trends
 - Doctorate Program Graduation Trends

• Program NCLEX® Pass Rates

- Fiscal Year PN Program First Time Candidate Pass Rates
- Fiscal Year RN Program First Time Candidate Pass Rates

Nursing Faculty Data Summary

- Highest Level of Faculty Preparation
- Faculty Position Openings
- Faculty Demographic Information

Clinical Practice Sites

Section 2 (Page 36)

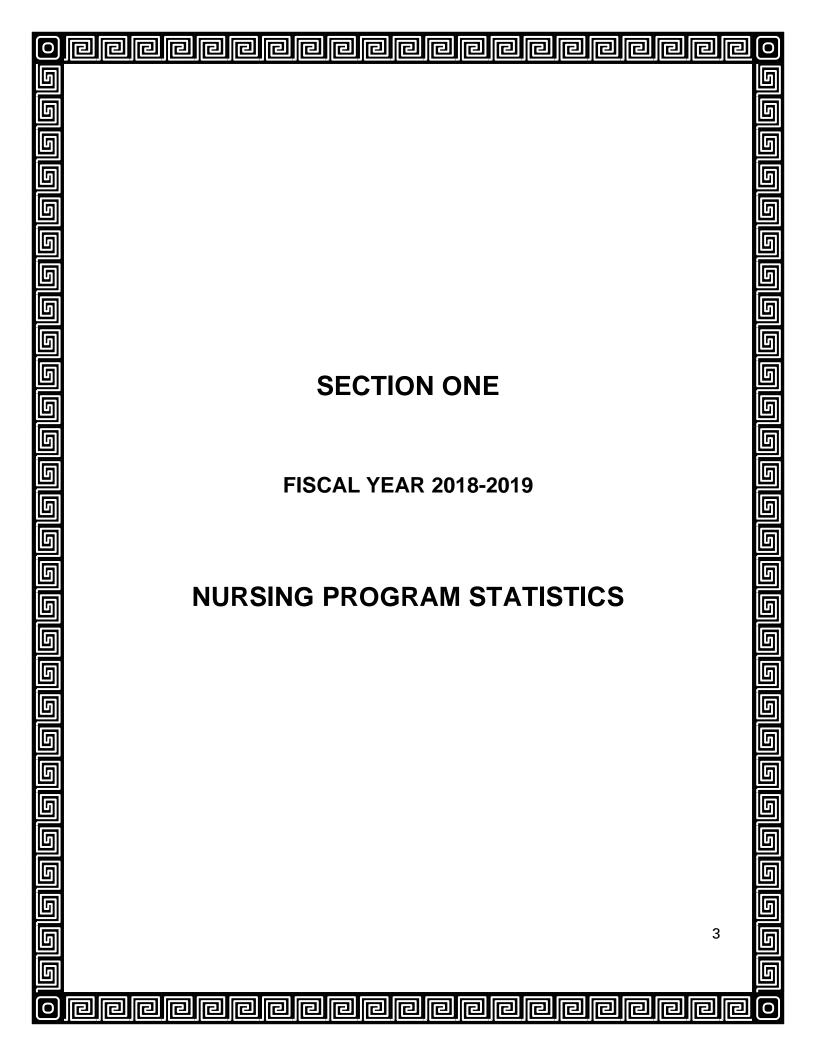
Board Approved Nursing Education Programs

- Overview of Data Collected for Report: NDAC, NDCC, USDOE Requirements
- Summary of Major Programmatic Changes
- Summary of Survey/Compliance Reports
- Budgetary Overview Summary
- Program Specific Comments

Section 3

Board Recognized Distance Nursing Education Programs

(Page 51)



Nursing Program Approval and Accreditation Status

Program	ND Board of	CCNE	ACEN	Year of Initial	Most	Next National
	Nursing Approval Term	Accreditation	Accreditation	Accreditation	Recent Action	Accreditation Evaluation
Dakota Nursing Program (Certificate PN) WSC, LRSC, DCB, BSC	April 2019- 2024					
Dakota Nursing Program (ADN) WSC, LRSC, DCB, BSC	March 2019- 2024		LRSC X BSC X	2015 2015	2016 2016	Fall 2020 Fall 2020
Dickinson State University (AASPN)	November 2016-2021		Х	1995	2018	Fall 2023
Dickinson State University (BSN)	November 2016-2021		Х	1989	2013	Spring 2021
Minot State University (BSN)	March 2016- 2021		Х	1981	2017	Spring 2022
North Dakota State College of Science (AASPN)	May 2016- 2021		Х	1991	2017	Fall 2019
North Dakota State College of Science (ASN)	May 2016- 2021		X	2017	2018	Fall 2022
North Dakota State University (BSN)	May 2017- 2022	Х		2006	2015	Fall 2025
North Dakota State University (DNP)	May 2017- 2022	X		2011	2015	Fall 2025
Rasmussen College (BSN)	July 2018-2019 Continued Initial Approval					
Sitting Bull College (ASPN)	November 2015-2020					
United Tribes Technical College (AASPN)	May 2019 Voluntary Closure					
University of Jamestown (BSN)	November 2014-2019	Х		1971	2017	Fall 2022
University of Mary (BSN)	January 2017- 2022	Х		2003	2018	Spring 2028
University of Mary (DNP)	January 2017- 2022	Х		2015	2015	Fall 2020
University of North Dakota (BSN)	November 2015-2020	Х		2001	2010	Fall 2020

Nursing Program Approval and Accreditation Status									
Program	ND Board of Nursing Approval Term	CCNE Accreditation	ACEN Accreditation	Year of Initial Accreditation	Most Recent Action	Next National Accreditation Evaluation			
University of North Dakota (MSN)	November 2015-2020	Х		2001	2010	Fall 2020			
University of North Dakota (DNP)	November 2015-2020	Х		2015	2015	Spring 2020			

Minnesota Nursing Program Approval and Accreditation Status									
Concordia College (BAN), Moorhead, MN*	January 2015-2020	Х		2006	2015	Fall 2025			

^{*}Concordia College, Moorhead, Minnesota has sought and received in-state approval from the NDBON since 2005.

Information obtained from $\underline{\text{http://www.aacn.nche.edu/ccne-accreditation}}$ and $\underline{\text{http://acenursing.org/}}$ and program catalogs and handbooks. This information does not include candidacy status.

ADMISSIONS DATA

ASSOCIATE DEGREE AND CERTIFICATE PRACTICAL NURSING PROGRAM APPLICATIONS AND ADMISSIONS

PRACTICAL NURSING PROGRAM APPLICATIONS AND ADMISSIONS	Dickinson State University	ND State College of Science	Sitting Bull College	United Tribes Technical College	Dakota Nursing Program - BSC	Dakota Nursing Program –DCB	Dakota Nursing Program-LRSC	Dakota Nursing Program - WSC	Totals
Total number of admission slots	43	64	10	18	58	48	64	32	337
Basic applications received	88	143	7	8	115	103	89	74	627
Total number of qualified Applicants	71	114	6	8	58	69	62	42	430
Basic qualified applicants accepted	43	64	6	8	58	69	62	42	352
Basic qualified applicants not accepted	28	50	0	0	0	0	0	0	78
Qualified applicants accepted but declined admission	2	10	0	0	9	17	13	9	60
Total number of qualified applicants who were accepted enrolled in the program	43	61	6	8	49	52	49	33	301
Number of Qualified Advanced Standing Applicants (paramedic to certificate PN)	0	0	0	0	0	0	11	0	11
Total Number of Qualified Advanced Standing Applicants to be admitted	0	0	0	0	0	0	6	0	6
Total Number of Qualified Advanced Standing Applicants Accepted	0	0	0	0	0	0	6	0	6
Total Number of Qualified Advanced Standing Applicants Not Accepted	0	0	0	0	0	0	0	0	0
Total Number of Qualified Advanced Standing Applicants Accepted, but declined admission	0	0	0	0	0	0	2	0	2
Total Number of Qualified Applicants Accepted for Advanced Standing Enrolled	0	0	0	0	0	0	4	0	4
Total Admissions	43	61	6	8	49	52	53	33	305

ASSOCIATE DEGREE AND CERTIFICATE PRACTICAL NURSING PROGRAM ADMISSION TRENDS

PRACTICAL NURSING PROGRAM ADMISSION TRENDS	FY 2013- 2014	FY 2014- 2015	FY 2015- 2016	FY 2016- 2017	FY 2017- 2018	FY 2018- 2019
Dickinson State University	29	41	34	44	43	43
North Dakota State College of Science	81	51	88	57	73	61
Sitting Bull College	5	9	6	4	2	6
Turtle Mountain Community College	9	5	5	0*	0*	0*
United Tribes Technical College	16	4	11	15	11	8
Dakota Nursing Program, Bismarck State College	42	24	33	36	44	49
Dakota Nursing Program, Dakota College at Bottineau	24	16	24	45	47	52
Dakota Nursing Program, Lake Region State College	23	39	38~	47~	56~	53~
Dakota Nursing Program, Williston State College	37	34	28	27	24	33
TOTAL	266	223	267	275	300	305

^{*} Program closed.
~ Includes paramedic to nurse bridge program students beginning 2015.

ASSOCIATE DEGREE RN NURSING PROGRAM APPLICATIONS AND ADMISSIONS

<u>ASSOCIATE DEGREE RN NU</u>	RSING P	ROGRAI	APPLIC	JATIONS A	AND ADM	<u>IISSIONS</u>
ASSOCIATE DEGREE REGISTERED NURSING PROGRAM APPLICATIONS AND ADMISSIONS	Dakota Nursing Program - BSC	Dakota Nursing Program –DCB	Dakota Nursing Program-LRSC	Dakota Nursing Program- WSC	ND State College of Science	TOTAL
Total Number of Admission Slots	46	48	48	24	22	188
Total Number of Basic Applications	44	41	38	19	0	142
Total Number of Qualified Basic Applicants	40	37	37	19	0	133
Total Number of Qualified Basic Applicants Accepted	40	37	37	19	0	133
Basic Qualified Applications Not Accepted	0	0	0	0	0	0
Total Basic Qualified Applicants Who Were Accepted, declined admission	7	7	4	1	0	19
Total Basic Qualified Applicants Who Were Accepted Enrolled in the Program	33	30	33	18	0	114
Total Number of Applicants for Advanced Standing	14	22	24	4	38	102
Number of Qualified Advanced Standing Applicants to be admitted	5	13	19	1	13	51
Total Number of Qualified Advanced Standing Applicants Accepted	5	13	19	1	13	51
Total Number of Qualified Advanced Standing Applicants Not Accepted	0	0	0	0	0	0
Total Number of Qualified Advanced Standing Applicants Accepted, but declined admission	0	3	3	0	2	8
Total Number of Qualified Applicants Accepted for Advanced Standing Enrolled	5	10	16	1	11	43
Total Admissions	38	40	49	19	11	157

ASSOCIATE DEGREE RN NURSING PROGRAM ADMISSION TRENDS

ASSOCIATE DEGREE REGISTERED NURSING PROGRAMS ADMISSION TRENDS	FY 2014-15	FY 2015-16	FY 2016-17	FY 2017-18	FY 2018-19
Dakota Nursing Program, Bismarck State College	25	18	25	27	38
Dakota Nursing Program, Dakota College at Bottineau	19	23	22	36	40
Dakota Nursing Program, Lake Region State College	20	30	30	39	49
Dakota Nursing Program, Williston State College	38	20	26	18	19
North Dakota State College of Science	20	23	19	41	11
TOTAL	122	114	122	161	157

BACCALAUREATE DEGREE NURSING PROGRAM APPLICATIONS AND ADMISSIONS

BACCALAUREATE DEGREE REGISTERED NURSING PROGRAM APPLICATIONS AND ADMISSIONS	Concordia College	Dickinson State University	University of Jamestown	Minot State University	ND State University	Rasmussen College	University of Mary	University of North Dakota	TOTAL
Total Number of Admission Slots	42	32	40	78	265	120	76	158	811
Total Number of Basic Applications	83	23	26	63	361	37	86	163	842
Total Number of Qualified Basic Applicants	56	21	21	59	347	37	70	153	764
Total Number of Qualified Basic Applicants Accepted	48	21	21	48	215	37	59	136	585
Basic Qualified Applications Not Accepted	5	0	5	10	132	0	11	17	180
Total Basic Qualified Applicants Who Were Accepted, declined admission	6	2	0	1	17	3	1	8	38
Total Basic Qualified Applicants Who Were Accepted Enrolled in the Program	42	21	21	48	198	34	58	128	550
Total Number of Applicants for Advanced Standing	0	0	5	16	72	0	72	27	192
Number of Qualified Advanced Standing Applicants to be admitted	0	0	0	16	70	0	69	21	176
Total Number of Qualified Advanced Standing Applicants Accepted	0	0	21	16	69	0	69	21	196
Total Number of Qualified Advanced Standing Applicants Not Accepted	0	0	0	0	1	0	0	0	1
Total Number of Qualified Advanced Standing Applicants Accepted, but declined admission	0	0	0	0	7	0	8	4	19
Total Number of Qualified Applicants Accepted for Advanced Standing Enrolled	0	0	0	15	62	0	61	17	155
Total Admissions	42	21	21	64	260	34	119	145	706

BACCALAUREATE DEGREE NURSING PROGRAM ADMISSION TRENDS

BACCALAUREATE DEGREE REGISTERED NURSING PROGRAM ADMISSION TRENDS	FY 2014-15	FY 2015-16	FY 2016-17	FY 2017-18	FY 2018-19
Concordia College	36	33	42	39	42
Dickinson State University	17	19	19	16	21
University of Jamestown	42	36	22	28	21
Minot State University	74	68	60	58	64
North Dakota State University	193	199	233	222	260
Rasmussen College	0	0	0	27	34
University of Mary	80	97	126	112	119
University of North Dakota	145	138	137	110	145
TOTAL	587	590	639	612	706

ENROLLMENT DATA

ASSOCIATE DEGREE AND CERTIFICATE PRACTICAL NURSING PROGRAM **ENROLLMENT HISTORY**

PRACTICAL NURSING PROGRAM ENROLLMENT HISTORY	FY2014- 2015	FY2015- 2016	FY2016- 2017	FY2017- 2018	FY2018- 2019
Dickinson State University	67	66	58	70	111
North Dakota State College of Science	121*	127*	126*	142*	95*
Sitting Bull College	20	21	17	14	12
Turtle Mountain Community College	5	5	0^	0^	0^
United Tribes Technical College	22	16	23	22	12
Dakota Nursing Program, Bismarck State College	24	33	36	44	49
Dakota Nursing Program, Dakota College at Bottineau	16	24	45	47	52
Dakota Nursing Program, Lake Region State College	39	38~	47~	56~	53~
Dakota Nursing Program, Williston State College	34	28	27	24	33
TOTALS	348	358	379	419	417

^{*} Admits students every January and August. About every 2-3 years there is a Fargo outreach program.

[^] Program closed ~ Includes paramedic to nurse bridge program students beginning January 2015.

ASSOCIATE AND BACCALAUREATE DEGREE REGISTERED NURSING PROGRAM ENROLLMENT HISTORY

REGISTERED NURSING PROGRAM ENROLLMENT HISTORY	FY 2014- 2015	FY 2015- 2016	FY 2016- 2017	FY 2017- 2018	FY 2018- 2019
Concordia College	116	108	113	111	119
Dickinson State University	31	32	35	35	39
University of Jamestown	105	103	94	79	64
Minot State University	172	157	134	138	141
North Dakota State University	521#	535#	596#	575#	629#
University of Mary	187	144	128	129	272
University of North Dakota	375	371	371	259	346
Dakota Nursing Program, Bismarck State College	24	18	25	27	38
Dakota Nursing Program, Dakota College at Bottineau	19	23	13	36	40
Dakota Nursing Program, Lake Region State College	20	30	30	39	49
Dakota Nursing Program, Williston State College	38	20	26	18	19
North Dakota State College of Science	20	23	19	41	28
Rasmussen College	-	-	-	27	46
TOTALS	1628	1564	1584	1514	1830

[#] Reflects combined program totals for NDSU Fargo campus and NDSU Nursing at Sanford Health Bismarck campus (formerly Sanford College of Nursing). Increase also reflects inclusion of all part-time students' which program had not previously submitted for past reports.

GRADUATE LEVEL NURSING PROGRAM ENROLLMENT HISTORY

	FY 2014- 2015	FY 2015- 2016	FY 2016- 2017	FY 2017- 2018	FY 2018- 2019
North Dakota State University	56	46	47	49	50
University of Mary	45#	58#	77	71	67
University of North Dakota	202	169	252	253	269
TOTALS	303	273	376	373	386

*NDSU FNP Program was expanded to the DNP level 02/2011. #University of Mary FNP program was expanded to the DNP level 05/2014. Total reflects inclusion of last year MSN option.

	FY 2013-	FY 2014-	FY 2015-	FY 2016-	FY 2017-
	2014	2015	2016	2017	2018
GRAND TOTAL (Enrollment All Programs)	2040	2279	2195	2339	2633

DETAILED ENROLLMENT FOR ND NURSING PROGRAMS

LADDER ENROLLMENT

Total Ladder Enrollment LPN to AASPN/ASPN

	Dickinson State University	North Dakota State College of Science	Sitting Bull College	United Tribes Technical College	Totals
FULL-TIME	0	0	0	0	0
PART-TIME	0	0	0	0	0
TOTAL	0	0	0	0	0

Total Ladder Enrollment LPN to ADN/ASN (RN)

	. Otta: _u	aaci Eilioi		10 / 12 / 17 / 10	7 1 1 1 1 1 1 1 1 1 1 1 1 1 1 1 1 1 1 1	
	DNP Bismarck State College	DNP Dakota College at Bottineau	DNP Lake Region State College	DNP Williston State College	North Dakota State College of Science	Totals
FULL- TIME	5	10	16	1	0	32
PART- TIME	0	0	0	0	11	1
TOTAL	5	10	16	1	11	43

Total Ladder Enrollment- LPN to BSN (RN)

	Concordia College	Dickinson State University	University of Jamestown	Minot State University	North Dakota State University	University of Mary	University of North Dakota	Rasmussen College	Totals
FULL TIME	0	17	0	0	0	34	0	0	51
PART TIME	0	22	0	0	74	6	0	0	102
TOTALS	0	39	0	0	74	40	0	0	153

Total Ladder Enrollment- Diploma to BSN

	Concordia College	Dickinson State University	University of Jamestown	Minot State University	North Dakota State University	University of Mary	University of North Dakota	Rasmussen College	Totals
FULL-TIME	0	0	0	0	0	0	0	0	0
PART-TIME	0	0	0	0	0	2	0	0	2
TOTALS	0	0	0	0	0	2	0	0	2

Total Ladder Enrollment ADN to BSN

	Concordia College	Dickinson State University	University of Jamestown	Minot State University	North Dakota State University	University of Mary	University of North Dakota	Rasmussen College	Totals
FULL TIME	0	1	0	5	0	2	2	0	10
PART TIME	0	0	0	31	40	89	21	0	181
TOTALS	0	1	0	36	40	91	23	0	191

DETAILED ENROLLMENT FOR ND NURSING PROGRAMS

(Includes ladder enrollees)

Detailed Certificate PN Program Enrollment

	TOTAL ENROLLED		M	EN	MINO	RITY
FULL-TIME	PART-TIME	TOTAL	FT	PT	FT	PT
183	4	187	15	1	37	0

Detailed AASPN/ASPN Enrollment

		SEMES	TER 1-	2					SEMES	ΓER 3-	4		
	TOTAL ENROLLE	D	М	EN	MINOF	RITY		TOTAL ENROLLE		МІ	ΕN	MINC	RITY
FULL- TIME	PART- TIME	TOTAL	FT	PT	FT	PT	FULL- TIME	PART- TIME	TOTAL	FT	PT	FT	PT
52	52 52 106 12 2 24 4						59	34	85	4	4	20	8

DETAILED BACCALAUREATE ENROLLMENT

		SEMES	TER 1	-2					SEMES	STER 3-	4		
	TOTAL ENROLLE		М	EN	MINC	RITY	E	TOTAL ENROLLI		MEN		MINC	DRITY
FULL- TIME	PART- TIME	TOTAL	FT	PT	FT	PT	FULL TIME	PART TIME	TOTAL	FT	PT	FT	PT
0	0	0	0	0	0	0	314	0	311	29	2	40	3

		SEMES	TER 5-6	6					SEMES	TER 7-	8		
	TOTAL ENROLL		ME	N	MINO	RITY	E	TOTAL ENROLLI		ME	Z	MINC	ORITY
FULL- TIME	PART- TIME	TOTAL	FT	PT	FT	PT	FULL- TIME	PART- TIME	TOTAL	FT	PT	FT	PT
545	112	635	70	15	65	10	512	173	664	66	15	46	28

DETAILED ADN/ASN ENROLLMENT

		SEMES	TER 1	-2					SEMES	STER 3-	·4		
	TOTAL MEN MINORIT							TOTAL		MEN		NAINIC	DITV
		<u> </u>	IVI	EIN	MINC	RIII	ENROLLED			IVIEIN		IVIIIV	DRITY
FULL- TIME	PART- TIME	TOTAL	FT	PT	FT	PT	FULL TIME	PART TIME	TOTAL	FT	PT	FT	PT
0 0 0 0 0 0					0	163	11	174	14	0	19	0	

		SEMES	TER 5-6	6					SEMES	TER 7-	8		
	TOTAL ENROLL		ME	N	MINO	RITY	E	TOTAL ENROLLI		ME	Z	MINC	DRITY
FULL- TIME	PART- TIME	TOTAL	FT	PT	FT	PT	FULL- TIME	PART- TIME	TOTAL	FT	PT	FT	PT
0	0	0	0	0	0	0	0	0	0	0	0	0	0

DETAILED GRADUATE ENROLLMENT GRADUATE LEVEL NURSING PROGRAMS ENROLLMENT

TOTAL ENROLLED			MI	ΞN	MINORITY	
FULL TIME	PART TIME	TOTAL	FT	PT	FT	PT
307	146	453	57	25	54	36

GRADUATES

Certificate Practical Nurse Program Graduates

CERTIFICATE PRACTICAL NURSING PROGRAMS	BASIC
Dakota Nursing Program, Bismarck State College	43
Dakota Nursing Program, Dakota College at Bottineau	36
Dakota Nursing Program, Lake Region State College	39#
Dakota Nursing Program, Williston State College	20
TOTAL	138

#Includes paramedic to nurse bridge program students.

Certificate Practical Nurse Programs Total Graduate Trends

CERTIFICATE PRACTICAL NURSING PROGRAMS	2014-15	2015-16	2016-17	2017-18	2018-19
Dakota Nursing Program, Bismarck State College	30	20	26	33	43
Dakota Nursing Program, Dakota College at Bottineau	21	15	18	31	36
Dakota Nursing Program, Lake Region State College	18	35#	26#	48#	39#
Dakota Nursing Program, Williston State College	28	24	22	20	20
TOTAL	97	91	92	132	138

[#] Includes paramedic to nurse bridge students beginning January 2015.

Basic/Educational Ladder Advancement Associate Degree Practical Nurse Graduates

ASSOCIATE DEGREE PRACTICAL NURSING PROGRAMS	AASPN-ASPN	LPN-AASPN
Dickinson State University	26	0
North Dakota State College of Science	23	0
Sitting Bull College	4	0
United Tribes Technical College	8	0
TOTAL	61	0

Associate Degree Practical Nurse Programs Graduate Trends for the Last Five Years

About date Degree 1 ratioal at transcription of addate 11 chapter the Last 1110 1 care						
	FY 2014-2015	FY 2015-2016	FY 2016-2017	FY 2017-2018	FY 2018-2019	
Dickinson State University	18	28	10	25	26	
North Dakota State College of Science	34	39	35	57	23	
Sitting Bull College	5	5	3	2	4	
Turtle Mountain Community College	5	3	0*	0*	0*	
United Tribes Technical College	16	4	7	9	8	
TOTALS	78	79	55	93	61	

^{*} Program closed.

Basic/Educational Ladder Advancement Associate Degree Graduates for RN Licensure

ASSOCIATE DEGREE RN NURSING PROGRAMS	ADN-ASN	LPN-AASN
Dakota Nursing Program, Bismarck State College	28	4
Dakota Nursing Program, Dakota College at Bottineau	26	7
Dakota Nursing Program, Lake Region State College	33	12
Dakota Nursing Program, Williston State College	16	1
North Dakota State College of Science	16	8
TOTAL	119	32

Associate Degree (RN) Programs Graduate Trends

ASSOCIATE DEGREE RN NURSING PROGRAMS	FY 2014- 2015	FY 2015- 2016	FY 2016- 2017	FY 2017- 2018	FY 2018- 2019
Dakota Nursing Program, Bismarck State College	24	15	21	24	32
Dakota Nursing Program, Dakota College at Bottineau	17	23	18	28	33
Dakota Nursing Program, Lake Region State College	15	27	26	37	45
Dakota Nursing Program, Williston State College	34	18	25	18	17
North Dakota State College of Science	16	17	13	12	24
TOTAL	106	100	103	119	151

Baccalaureate Program Graduates for RN Licensure

BACCALAURATE PROGRAMS	BASIC	LPN TO BSN	DIPLOMA TO BSN	ADN TO BSN	TOTAL
Concordia College	38	0	0	0	38
Dickinson State University	0	17	0	1	18
University of Jamestown	19	0	0	0	19
Minot State University	36	0	0	15	51
North Dakota State University	166	31	0	17	214
Rasmussen College	5	0	0	0	5
University of Mary	36	11	1	23	71
University of North Dakota	143	0	0	11	154
TOTALS	443	59	1	67	570

Baccalaureate Programs Total Graduates for the Last Five Years

	FY 2014- 2015	FY 2015- 2016	FY 2016- 2017	FY 2017- 2018	FY 2018- 2019
Concordia College	41	35	38	33	38
Dickinson State University	14	13	16	15	18
University of Jamestown	36	27	38	32	19
Minot State University	58	74	56	55	51
North Dakota State University	131#	159	144	209	214
Rasmussen College	-	-	-	-	5
University of Mary	57	52	60	82	71
University of ND	134	129	136	127	154
TOTALS	471	489	488	553	570

[#] Substantial increase in graduate numbers for FY 2014-15 result of NDSU acquisition of Sanford College of Nursing program July 2014.Reflects combined program totals for NDSU Fargo campus and NDSU Nursing at Sanford Health Bismarck campus (formerly Sanford College of Nursing).

Age Trend of Graduates from Undergraduate Programs

AGES (in Years)	Certificate PN	AASPN/ ASPN	LPN to AASPN/ ASPN	ADN/ ASN	LPN To ADN/ASN	BSN BASIC	LPN- BSN	Diploma- BSN	ADN- BSN	Totals	Percentage
24 & below	69	34	0	56	10	355	5	0	8	537	58.69%
25-30	34	18	0	26	14	60	23	0	21	193	21.09%
31-40	28	9	0	32	5	20	25	0	26	144	15.74%
41 & above	7	0	0	5	3	8	6	1	12	41	4.48%
Unknown	0	0	0	0	0	0	0	0	0	0	0.00%
Total	138	61	0	119	32	443	59	1	67	915	100.00%

Graduate-Level Program Graduate Trends

	FY 2014- 2015	FY 2015- 2016	FY 2016- 2017	FY 2017- 2018	FY 2018- 2019
North Dakota State University	24	10	11	16	15
University of Mary	16	8	22	25	23
University of North Dakota	57	61	81	89	99
TOTALS	97	79	114	130	137

NDSU FNP Program was expanded to the DNP level 02/2011. Numbers include both MSN and DNP graduates through FY 2014-15.

Graduate Program by Role

ROLE	NUMBER GRADUATED PER SPECIALTY*
Nurse Practitioner	73
Nurse Anesthetist	15
Clinical Nurse Specialist	0
Nurse Midwife	0

^{*} This table tracks only those specialties leading to another (advanced) licensure level.

FISCAL YEAR NCLEX-PN ® PROGRAM PASS RATES

Associate Degree PN Programs	2014-2015	2015-2016	2016-2017	2017-2018	2018-2019
Dickinson State University	95.45%	93.10%	92.86%	95.83%	93.3%
ND State College of Science	90.91%	100%	87.88%	94.92%	95.5%
Sitting Bull College	100%	100%	93.94%	100%	100%
United Tribes Technical College	94.12%	61.54%~	100%~	100%~	71.4%
Turtle Mountain Community College	60%	80%^	100%*	N/A*	N/A*
Certificate PN Programs	2014-2015	2015-2016	2016-2017	2017-2018	2018-2019
Dakota Nursing Program (Combined four college consortium pass rate)	97.18%	93.85%	100%	96.22%	99.15%
Dakota Nursing Program, Williston State College	100%	84.62%	100%	100%	100%
Dakota Nursing Program, Bismarck State College	90.48%	100%	100%	100%	100%
Dakota Nursing Program, Lake Region State College	100%	96%	100%	93.55%	100%
Dakota Nursing Program Dakota College at Bottineau	100%	91.67%	100%	91.30%	96.6%
North Dakota Averages	94.08%	89.66%	97.73%	95.60%	96.9%
National Averages	84.27%	82.72%	83.79%	85.18%	85.39

[^] Conditional approval granted March 2016.
* Voluntary closure request approved for the program August 2016.
~ Conditional approval granted November 2016.

FISCAL YEAR NCLEX-RN ® PROGRAM PASS RATES

Baccalaureate Degree Programs	2014-2015	2015-2016	2016-2017	2017-2018	2018-2019
Dickinson State University	100%	88.89%	92.31%	100%	88.24%
Minot State University	95.76%	92.59%	87.88%	96.67%	87.1%
North Dakota State University	92.86%*	94.74%*	89.36%*	92.82%*	96.6%
University of Jamestown	82.05%	83.33%	83.87%	86.11%	90.48%
University of Mary	91.23%	92.59%	94.34%	94.83%	100%
University of North Dakota	94.74%	83.08%	94.92%	97.58%	96.6%
Concordia College, Moorhead, MN	94.12% (as reported by MN BON)	87.5% (as reported by MN BON)	92.31% (as reported by MN BON)	93.75% (as reported by MN BON)	94.44% (as reported by MN BON)
Associate Degree Programs	2014-2015	2015-2016	2016-2017	2016-2017	2018-2019
Dakota Nursing Program (Combined four college consortium pass rate)	89%	93.75%	92.56%	91.84%	92.8%
Dakota Nursing Program, Bismarck State College	93.75%	100%	91.30%	100%	100%
Dakota Nursing Program, Dakota College at Bottineau	80%	85.71%	90.48%	94.44%	100%
Dakota Nursing Program, Lake Region State College	90.48%	96.43%	88.46%	93.94%	84.4%
Dakota Nursing Program, Williston State College	92.11%	95.45%	100%	78.95%	100%
Dakota Nursing Program, Fort Berthold Community College	N/A	50%**	N/A	N/A	N/A
North Dakota State College of Science	93.75%	100%	100%	90.91%	100%
North Dakota Averages	92.26%	88.57%	93.58%	93.94%	95.3%
National Averages	82.53%	82.30%	86.22%	86.36%	86.49%

^{*} NDSU acquisition of Sanford College of Nursing program July 2014.Reflects combined program pass rates for NDSU Fargo campus and NDSU Nursing at Sanford Health Bismarck.

[~]Dakota Nursing Program, Fort Berthold Community College requested and received approval for voluntary closure of the PN & RN programs July 2013.

^{**}Dakota Nursing Program, Fort Berthold Community College had one 2010 graduate first-time tester & one 2013 graduate first-time tester during fiscal year.

NURSING FACULTY DATA SUMMARY

HIGHEST LEVEL OF FACULTY PREPARATION

	TOTAL FACULTY				MASTERS NON NSG			DOCTORAL NURSING			OCTOR ON NS							
	FT	PT	FTE	FT	PT	FTE	FT	PT	FTE	FT	PT	FTE	FT	PT	FTE	FT	PT	FTE
Concordia College, Moorhead, MN*	7	8	7	0	0	0	1	7	1	0	0	0	5	1	5	1	0	1
DNP Dakota College at Bottineau	11	6	12.15	7	1	7.15	4	4	4.95	0	0	0	0	1	.5	0	0	0
DNP Lake Region State College	10	6	11.62	0	4	1.2	10	2	10.42	0	0	0	0	0	0	0	0	0
DNP Williston State College	3	7	4.95	0	1	.3	3	6	4.65	0	0	0	0	0	0	0	0	0
DNP Bismarck State College	5	15	9.6	0	10	3.1	4	5	5.5	0	0	0	1	0	1	0	0	0
Dickinson State University	8	4	8	1	2	2	5	2	6	0	0	0	2	0	0	0	0	0
Minot State University	17	5	18.4	0	0	0	14	3	15	0	2	.4	2	0	2	1	0	1
North Dakota State College of Science	10	8	12.21	1	6	2.07	9	2	10.14	0	0	0	0	0	0	0	0	0
North Dakota State University	39	21	44.9	0	0	0	22	14	25.15	1	0	1	12	4	14.12	4	3	4.63
Rasmussen College	17	16	33	0	0	0	12	13	25	0	0	0	5	3	8	0	0	0
Sitting Bull College	1	2	1.5	0	1	.25	1	0	1	0	0	0	0	0	0	0	1	.25
United Tribes Technical College	6.75	1	7.75	1	1	2	4.75	0	4.75	0	0	0	0	0	0	1	0	1
University of Jamestown	8	0	8	0	0	0	7	0	7	0	0	0	1	0	1	0	0	0
University of Mary	22	7.62	27.36	0	1	.17	13	2	13.57	0	0	0	6	2.95	8.95	3	1.67	4.67
University of North Dakota	25	47	47.78	0	12	4.93	12	19	22.22	0	1	.2	9	13	15.7	4	2	4.73
TOTAL	189.75	153.62	254.22	10	39	23.17	121.75	79	156.35	1	3	1.6	43	24.95	56.27	14	7.67	17.28

^{*}Concordia College, Moorhead, MN has sought dual approval from the NDBON and MN BON since 2005. NDBON has granted full in-state approval of the BAN program since 2005.

FACULTY POSITION OPENINGS

	Total Number Faculty Openings	BSN Required	Masters Required	Doctorate Required	Total actively recruited faculty vacancies
Concordia College, Moorhead, MN	0	0	0	0	0
DNP Bismarck State College	0	0	0	0	.2
DNP Dakota College at Bottineau	0	0	0	0	2.25
DNP Lake Region State College	0	0	0	0	0
DNP Williston State College	0	0	0	0	0
Dickinson State University	1	0	1	0	0
Minot State University	0	0	1	0	0
North Dakota State College of Science	2	2	0	0	0
North Dakota State University	0	0	0	0	0
Rasmussen College	0	0	0	0	0
Sitting Bull College	2	0	2	0	0
United Tribes Technical College	0	0	0	0	0
University of Jamestown	0	0	0	0	0
University of Mary	0	0	0	0	0
University of North Dakota	7	0	3	4	4.93
TOTALS	12	2	7	4	7.38

FACULTY DEMOGRAPHIC INFORMATION

FACULTY AGE GROUPS

24 and below	0
25-30	31
31-40	78
41-50	110
51-60	67
61 & above	66

FACULTY ETHNICITY

African American	2
Asian	4
Asian Indian	0
Other Asian	0
Caucasian	314
Hispanic	8
Native American	6
Other	1
Pacific Islander	17

FACULTY GENDER

Male	19
Female	333

PROGRAMS UTILIZING FACULTY DEVELOPMENTAL PROGRAM (FDP) RULES

Fall - October 1, 2018

	Faculty N	umbers	FTE Numbers			
Program					FTE	
		Faculty	Total FTE	FTE	Percentage	
	Total Number	Participating	(FT & PT	Participating	Participating	
	of Faculty	in FDP	combined)	in FDP	in FDP	
	8 FT & 3 PT					
University of Jamestown	=11	3	8.98	1.0	11.14%	
North Dakota State University (BSN & Graduate	35 FT & 13 PT					
Programs; 2 sites)	=48	17	40.16	2.38	5.93%	
North Dakota State College of Science (PN & RN	10 FT & 6 PT					
Programs)	=16	1	12.23	0.14	1.44 %	
University of North Dakota (BSN & Graduate	29 FT & 57 PT					
Programs)	=86	15	48.1	5.25	10.91%	
Dakota Nursing Program Consortium (DCB,						
LRSC, BSC & WSC) *Four college partners, each	25 FT and 22					
with a PN & RN Program	PT = 47	4	31.28	1.95	6.23%	
	5 FT and 11					
*DNPC Bismarck State College	PT = 16	2	8.18	0.45	5.5%	
	8 FT and 4 PT					
*DNPC Dakota College at Bottineau	= 12	2	9.25	1.5	16.22%	
	9 FT and 3 PT					
*DNPC Lake Region State College	= 12	0	9.9	0	0%	
	3 FT and 4 PT					
*DNPC Williston State College	= 7	0	3.95	0	0%	
	7 FT & 3 PT=					
Dickinson State University	10	1	8.5	1.0	11.76%	
_	7 FT & 6 PT=					
Concordia College, Moorhead, MN	13	1	9	0.2	2.22%	
	16 FT & 3 PT=					
Minot State University	19	1	17	1.0	5.88%	
Totals		47	206.53	14.87	7.2%	
1 0 1 4 1 0						

Spring – February 1, 2019

	Faculty N	umbers	FTE Numbers			
Program					FTE	
		Faculty	Total FTE	FTE	Percentage	
	Total Number	Participating	(FT & PT	Participating	Participating	
	of Faculty	in FDP	combined)	in FDP	in FDP	
	8 FT & 3 PT					
University of Jamestown	=11	1	8.98	0.5	5.6%	
North Dakota State University (BSN & Graduate	38 FT & 21PT					
Programs; 2 sites)	=59	22	44.73	3.87	8.7%	
North Dakota State College of Science (PN & RN	10 FT & 6 PT					
Programs)	=16	3	12.23	1.12	9.2 %	
	29 FT & 57 PT					
University of North Dakota (BSN & Graduate Programs)	=86	13	40	4.75	11.8%	
Dakota Nursing Program Consortium (DCB,						
LRSC, BSC & WSC) *Four college partners, each	25 FT and 22					
with a PN & RN Program	PT = 47	6	35.89	3.7	10.3%	
	5 FT and 11					
*DNPC Bismarck State College	PT = 16	2	8.35	0.45	5.5%	
	10 FT and 3					
*DNPC Dakota College at Bottineau	PT = 13	4	12.37	3.25	26.3%	
*DNPC Lake Region State College	9 FT and 3 PT = 12	0	9.9	0	0%	
DNPC Lake Region State College	3 FT and 4 PT	U	9.9	U	U 70	
*DNPC Williston State College	= 7	0	3.95	0	0%	
Dickinson State University	7 FT & 4 PT=	0	3.93	0	U /0	
Dickinson state oniversity	11	1	9	1.0	11.1%	
Concordia College, Moorhead, MN	7 FT & 6 PT=			-		
	13	1	9	0.2	2.22%	
Minot State University	16 FT & 3					
·	PT=19	1	17	1.0	5.88%	
University of Mary	21 FT & 17					
	PT= 38	1	26.34	0.21	0.8%	
Totals		55	235.51	16.35	6.17%	

Summer – June 1, 2019

	Faculty N	umbers		FTE Number	s
Program	1				FTE
1 1 2 3 2 2		Faculty	Total FTE	FTE	Percentage
	Total Number	Participating	(FT & PT	Participating	Participating
	of Faculty	in FDP	combined)	in FDP	in FDP
	7 FT & 6 PT=		,		
Concordia College, Moorhead, MN	13	1	9	0.2	2.22%
	7 FT & 4 PT=				
Dickinson State University	11	1	9	1.0	11.1%
Dakota Nursing Program Consortium (DCB,					
LRSC, BSC & WSC) *Four college partners,	25 FT and 22				
each with a PN & RN Program	PT = 47	4	34.10	2.45	7.2%
	5 FT and 11				
*DNPC Bismarck State College	PT = 16	2	7.8	0.45	5.8%
	10 FT and 3				
*DNPC Dakota College at Bottineau	PT = 13	2	11.15	2.0	18%
	9 FT and 3 PT				
*DNPC Lake Region State College	= 12	0	9.9	0	0%
	3 FT and 4 PT	_		_	
*DNPC Williston State College	= 7	0	3.95	0	0%
North Dakota State College of Science (PN & RN	10 FT & 6 PT	_			
Programs)	=16	1	12.23	0.11	0.9 %
North Dakota State University (BSN & Graduate	38 FT & 21PT		44.70	0.00	0.00/
Programs; 2 sites)	=59	2	44.73	0.28	0.6%
University of Ismantown	8 FT & 3 PT =11	4	9.00	0.5	E 60/
University of Jamestown	=11 21 FT & 17	1	8.98	0.5	5.6%
University of Mary	PT= 38	1	26.34	0.17	0.6%
Offiver Sity Of Ivially	F 1= 30	ı	20.0 4	0.17	0.0 /0
T. 4.1		15	444.20	4 74	3 30/
Totals		15	144.38	4.71	3.3%

CLINICAL PRACTICE SITES

	Clinical Agency	City Location	Program's Utilizing the Agency	Students
1.	319 Medical Group	Grand Forks	UND	RN, NP
2.	5 th Medical Group	Grand Forks	UND	RN, NP
3.	All About Kids, Inc.	Grand Forks	UND	RN, NP
4.	Altru Health Clinic Lake Region	Devils Lake	LRSC	PN
5.	Altru Health Clinic Lake Region	Grand Forks	LRSC	PN
6.	Altru Health Systems Hospital	Grand Forks	LRSC; UND; NDSCS	PN, RN, NP
7.	Altru Home Health	Devils Lake	LRSC	PN
8.	Altru Family YMCA	Grand Forks	UND	NP
9.	Altru Wound Clinic	Grand Forks	U of Mary	NP
10.	Anne Carlson Center	Jamestown	BSC; DCB; U of Mary; U of Jamestown; NDSCS	PN, RN
11.	Anne Carlson Center	Bismarck	U of Mary	RN
12.	ANOVA Family Health Center, Inc.	Watford City	U of Mary	NP
13.	Ashley Medical Center	Ashley	NDSU	NP
14.	Aurora Medical Park	Grand Forks	UND	RN, NP
15.	Ave Maria	Jamestown	U of Jamestown	RN
16.	Balanced Minds	Bismarck	U of Mary	RN
17.	Baptist Home	Bismarck	BSC;	PN
18.	BECEP	Bismarck	U of Mary	RN
19.	Bethany Homes	Fargo	Concordia College, Moorhead, MN; NDSU	RN
20.	Bethany Retirement Living	Fargo	NDSCS	PN
21.	Bethel Lutheran Home	Williston	WSC	PN, RN
22.	Bismarck Burleigh Detention Center	Bismarck	U of Mary	RN
23.	Bismarck Burleigh Public Health	Bismarck	U of Mary	RN
24.	Bone & Joint Center	Bismarck	UND	NP
25.	Brookdale Brentmoor Assisted Living	Minot	MSU	RN
26.	Calvary Lutheran Church	Grand Forks	UND	RN
27.	Cavalier County Memorial Hospital	Langdon	UND	RN, NP
28.	Central Valley Health Unit	Jamestown	U of Jamestown	RN
29.	CHI Lisbon Health	Lisbon	NDSCS	RN
30.	CHI Oakes Community Hospital	Oakes	UND	RN, NP
31.	CHI St. Alexius Dickinson Medical Clinic	Dickinson	DSU;	PN
32.	CHI St. Alexius Health	Dickinson	DSU;	PN, RN
33.	CHI St. Alexius Home Care and Hospice	Williston	WSC	RN
34.	CHI St. Alexius Home Care and Hospice	Bismarck	U of Mary	RN
35.	CHI St. Alexius Hospital	Devils Lake	LRSC	PN, RN
36.	CHI St. Alexius Medical Center	Bismarck	BSC; NDSU; SBC; U of Mary; UND; UTTC; NDSCS	PN, RN
37.	CHI St. Joseph's Hospital and Health Center	Dickinson	U of Mary	NP
38.	Circle of Nations Wahpeton Indian School	Wahpeton	NDSCS	PN
39.	City & County Health Clinic	Minot	MSU	RN

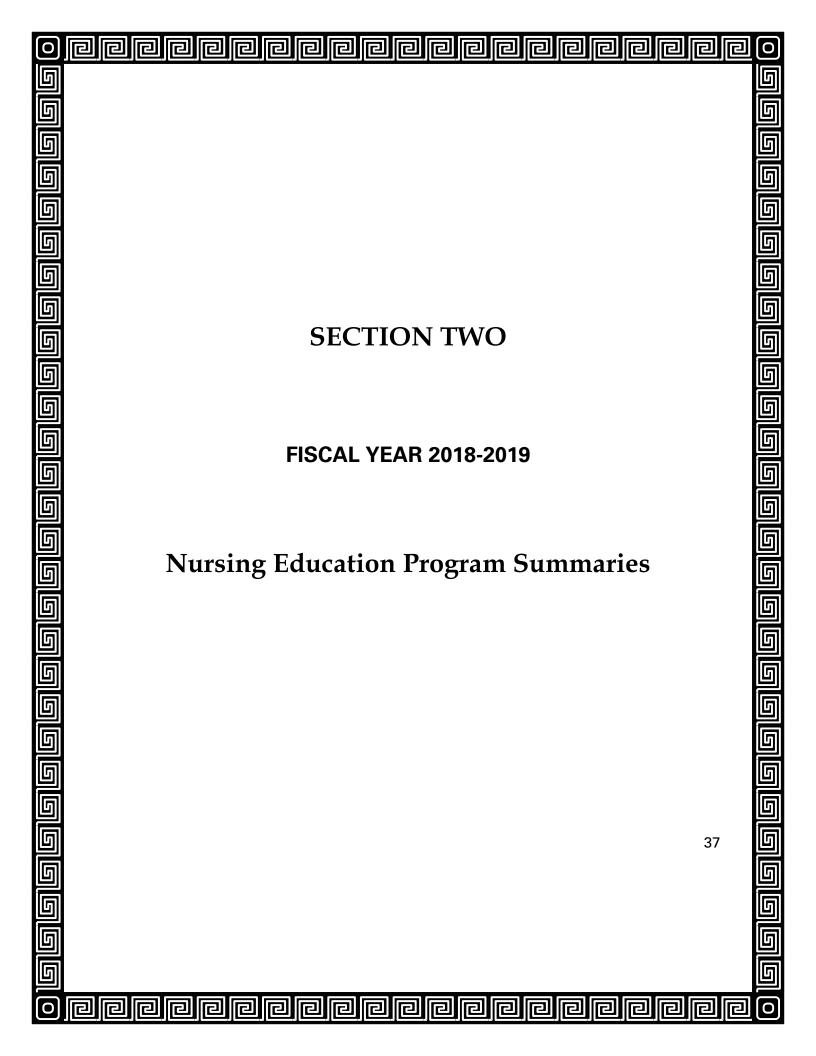
40.	City County Health Department	Valley City	DCB	PN, RN
41.	Coal Country Clinic	Beulah	BSC;	PN
42.	Community Action	Bismarck	NDSU	RN
43.	Comprehensive Pediatric Clinic	Williston	WSC	RN
44.	Cooper House, Fargo	Fargo	NDSU	RN
	Healthcare Center	_		
45.	Craven Hagen Clinic	Williston	WSC;	PN
46.	Custer Family Health	Mandan	BSC; SBC; U of Mary	PN, RN
47.	Dakota Alpha	Mandan	BSC; U of Mary	PN, RN
48.	Dakota Boys & Girls Ranch	Minot	MSU	RN
49.	Dakotah Foundation	Bismarck	UTTC	PN
50.	Dakotah Recovery Center	Bismarck	NDSU	RN
51.	Devils Lake Community Clinic	Devils Lake	LRSC	PN
52.	Dickinson Public Schools	Dickinson	DSU	RN
53.	Drake Counseling Center	Grand Forks	UND	RN, NP
54.	Duane R. Dorheim Group Home	Grand Forks	UND	NP
55.	Edgewood Vista Assisted Living	Minot	MSU	RN
56.	Elbowoods Memorial Health	New Town	WSC	PN, RN
	Center HIS Clinic	Forgo	Canaardia Callaga, Maarhaad, MN: NDCCC, NDCL	PN, RN
57.	Elim Care Center	Fargo New Salem	Concordia College, Moorhead, MN; NDSCS; NDSU	PN, RN PN
58.	Elm Crest Manor		BSC NDCC NDCU	
59.	Essentia Health Essentia Health	Wahpeton	NDSCS; NDSU	PN, NP RN, NP
60.		Fargo	Concordia College, Moorhead, MN; NDSU; UND; NDSCS	
61.	Essentia Health Home Care	Fargo	Concordia College, Moorhead, MN; U of Mary	RN, NP
62.	Eventide Heartland Care	Devils Lake	LRSC	RN
63.	Eventide High Acres	Jamestown	U of Jamestown DSU	RN RN
64.	Evergreen Assisted Living Center	Dickinson		
65.	Family Healthcare Center	Fargo	NDSU	NP
66.	Fargo Cass Public Health	Fargo	Concordia College, Moorhead, MN; NDSU	RN
67.	First Choice	Bismarck	U of Mary	RN
68.	First District Health Unit	Minot	MSU	RN
69.	Friendship, Inc.	Fargo	NDSCS	PN
70.	Ft. Yates School District	Ft. Yates	SBC	PN
71.	Garrison Memorial Hospital	Garrison	BSC	RN
72.	Good Samaritan Center	Oakes	NDSCS	PN
73.	Good Samaritan Center	Bottineau	DCB;	PN
74.	Good Samaritan Center	Devils Lake	LRSC	PN, RN
75.		Watford City	WSC	PN
76.	Grafton Unity Medical Center	Grafton	UND	NP
77.	Grand Forks Head Start	Grand Forks	UND	RN
78.	Grand Forks Head Start Grafton	Grafton	UND	RN
79.	Grand Forks Housing Authority	Grand Forks	UND	RN, NP
80.	Grand Forks Public Health	Grand Forks	UND	RN, NP
81.	Grand Forks Public Schools	Grand Forks	UND	RN
82.	Grand Forks Senior Center	Grand Forks	UND	RN
83.	Great Plains Women's Health Center	Williston	WSC	RN
84.	Head Start	Devils Lake	LRSC	PN
85.	Head Start	Mayville	LRSC	PN
86.	Head Start	New Town	WSC	PN
87.	Heart of America Medical Center	Rugby	DCB	PN
07.	Heart of America Medical Center			
88.	Heartland Care Center	Devils Lake	LRSC	PN
			LRSC BSC	PN RN

90.	Heritage Centre Senior Center	Jamestown	U of Jamestown	RN
91.	Homeless Health Family	Fargo	NDSU	RN
92.	Healthcare Center Hospice of the Red River Valley	Fargo	Concordia College, Moorhead, MN; NDSU	RN
93.	Immanuel Christina Children's Center	Grand Forks	UND	RN
94.	Internal Medical Associates	Fargo	NDSU	NP
95.	James River Correctional Center	Jamestown	U of Jamestown	RN
96.	Jamestown Head Start	Jamestown	U of Jamestown	RN
97.	Jamestown Public Schools	Jamestown	U of Jamestown	RN
98.	Jamestown Regional Medical Center	Jamestown	DCB; LRSC; NDSCS; U of Mary; UND; U of Jamestown	PN, RN, NP
99.	Jamestown Regional Medical Center Home Health	Jamestown	U of Jamestown	RN
100.	Jamestown VA	Jamestown	NDSU	NP
101.	Johnson Clinic	Rugby	DCB	PN
102.	Kidder County Community Health Care	Steele	U of Mary	NP
103.	Kinder Kidz Childcare	Dickinson	DSU;	PN
104.	Knife River Care Center	Beulah	BSC;	PN
105.	Lake Region District Health Unit	Devils Lake	LRSC	PN, RN
106.	Leach Home	Wahpeton	NDSCS	PN
107.	Linton Medical Center	Linton	NDSU	NP
108.	Lifeways Clinic	Bismarck	UND	RN
109.	Luther Memorial Home	Mayville	LRSC	PN, RN
110.	Lutheran Social Services of ND	Grand Forks	UND	RN
111	New American Services Manchester House	Bismarck	BSC; UTTC	PN, RN
111. 112.	Maple View Memory Care	Minot	MSU	RN
112.	Assisted Living	WIIIIOt	IMSO	IXIN
113.	Mayville Public Health	Mayville	LRSC	RN
114.	McKenzie County Healthcare System	Watford City	MSU	RN
115.	Medical Arts Surgery Center	Bismarck	U of Mary	RN
116.	Mercy Hospital	Valley City	DCB; NDSCS	RN
117.	Mercy Medical Center of Devils Lake	Devils Lake	UND	RN
118.	Merit Care Clinic	Valley City	DCB	PN
119.	MidDakota Clinic	Bismarck	U of Mary	RN
120.	Ministry on the Margins	Bismarck	U of Mary	RN
121.	Minot AFB	Minot	MSU	RN
122.	Minot Catholic Schools	Minot	MSU	RN
123.	Minot Head Start	Minot	MSU	RN
124.	Minot Public Schools	Minot	MSU	RN
125.	Missouri Slope Lutheran Care Center	Bismarck	U of Mary; UTTC	PN, RN
126.	Mountainbrooke	Grand Forks	UND	RN
127.	Mountrail Bethel Home	Stanley	WSC	PN
128.	Mountrail County Medical Center	Stanley	WSC	RN
129.	Mountrail County Rural Health Clinic	Stanley	WSC	PN
130.	MSU Clinics	Minot	MSU	RN
131.	Nedrose Public School	Minot	MSU	RN
132.	ND Department of Human Services	Bismarck	UND	RN
133.	ND School for the Deaf	Devils Lake	LRSC	RN

135. N	ID State Hospital	Jamestown		
1 1		Jamestown	DSU; BSC; DCB; LRSC; WSC; U of Mary; U of Jamestown; NDSCS	PN, RN
136. NI	ID State Penitentiary	Bismarck	U of Mary	RN
	ID Youth Correctional Center	Mandan	U of Mary	RN
138. NI	IDSU Student Health Services	Fargo	NDSU	NP
139. No	lorth Central Human Service Center	Minot	MSU	RN
	lorth Central Human Service Center	Minot	WSC	RN
	lortheast Human Service Center	Grand Forks	UND	RN
142. No	lorthlands Rescue Mission	Grand Forks	UND	RN
	lorthwest Human Service Center	Williston	WSC	RN
	lorthwood Deaconess Health Center	Northwood	LRSC; UND	PN, RN
	Orthopedic & Sports Medicine specialists Fargo	Fargo	U of Mary	NP
	arkside Lutheran Home	Lisbon	NDSCS	PN
147. Pe	ediatric Arts Clinic	Fargo	NDSU	NP
	embina County Memorial Iospital	Cavalier	UND	NP
	ioneer House Assisted Living	Fargo	NDSCS	PN
150. Pr	rairie Harvest Human Services oundation	Grand Forks	UND	RN
	rairie St. Johns	Fargo	DCB; NDSCS; UND	PN, RN, NP
	ride Manchester House	Bismarck	NDSU	RN
153. Q	Quentin Burdick Public Health	Belcourt	DCB	RN
154. Re	led River Behavioral Health System	Grand Forks	UND	NP
	Red River Human Services	Wahpeton	NDSCS	PN
156. RI	EM Home for Children	Minot	MSU	RN
	livers Edge Hospice/Home lealth	Fargo	NDSCS	PN
158. R	tuth Meyers Adolescent Center	Grand Forks	UND	NP
	losewood on Broadway	Fargo	NDSCS; NDSU	PN, RN
160. Sa	akakawea Medical Center	Hazen	BSC	PN
161. Sa	anford Health	Wahpeton	NDSCS	PN
162. Sa	anford Health	Bismarck	BSC; NDSU; NDSCS	PN, RN, NP
163. Sa	anford Health	Fargo	Concordia College, Moorhead, MN; NDSCS; NDSU; U of Mary; UND; U of Jamestown; NDSCS	PN, RN, NP
	anford Health Dickinson Clinic	Dickinson	DSU; NDSU; UND	PN, RN, NP
	anford Health LaMoure Clinic	LaMoure	UND	RN
	anford Health Valley City Clinic	Valley City	DCB	PN, RN
	anford Health West	Bismarck	DSU; DCB; U of Mary; UND	RN
H	anford Home Health and lospice	Bismarck	U of Mary	RN
	anford Living Center	Mandan	SBC	PN
	anford Occupational Health	Minot	MSU	RN
	anford Trauma Services	Bismarck	NDSU	RN
172. SI	BC & Standing Rock Indian Reservation	Ft. Yates	SBC	PN
	E ND Community Action gency Head Start	Wahpeton	NDSCS	PN
174. Si	hare House	Fargo	U of Mary	RN

175.	Sheyenne Care Center	Valley City	DCB	PN
176.	Southwest District Health Unit	Dickinson	DSU	RN
177.	Southwest Healthcare	Bowman	UND	RN
178.	Spirit Lake Health Center	Fort Totten	LRSC; UND	RN
179.	St. Aloisius Hospital	Harvey	BSC	PN
180.	St. Andrew's Health Center	Bottineau	DCB	PN, RN
181.	St. Annes Guest Home	Grand Forks	UND	RN
182.	St. Benedict's Health Center	Dickinson	DSU	PN
183.	St. Catherine's Living Center	Wahpeton	NDSCS	PN
184.	St. Johns Child Care	Wahpeton	NDSCS	PN
185.	St. Luke's Home	Dickinson	DSU	PN
186.	St. Vincent's Care Center	Bismarck	UTTC	PN
187.	Stadter Psychiatric Center	Grand Forks	LRSC; UND	PN, RN
188.	Sunflake Preschool & Daycare	Grand Forks	UND	RN
189.	Sunset Drive-A Prospera	Mandan	SBC	PN
100.	Community			
190.	Teen Challenge	Mandan	U of Mary	RN
191.	Tioga Long Term Care Center	Tioga	WSC	RN
192.	Tioga Medical Center	Tioga	WSC; UND	RN, PN
193.	Towner County Cando Clinic	Cando	UND	RN
194.	Trinity Cancer Center	Minot	WSC	RN
195.	Trinity Community Clinic Western Dakota	Williston	UND	RN
196.	Trinity Health Clinics	Minot	WSC; MSU	RN
197.	Trinity Health Home Health &	Minot	MSU	RN
	Hospice			
198.	Trinity Health Kenmare	Kenmare	UND	RN
199.	Trinity Health Medical Center	Minot	DCB; WSC; MSU; UND; NDSCS	PN, RN, NP
200.	Trinity Health Velva	Velva	UND	RN
201.	Trinity Homes	Minot	MSU	RN
202.	Trinity Regional Eye Clinic	Williston	WSC	PN
203.	Tri-Valley Head Start	Grand Forks	UND	RN
204.	Truyu Grand Forks	Grand Forks	UND	RN
205.	UND Clinics	Grand Forks	UND	RN
206.	UND Family Practice	Bismarck	U of Mary	RN
207.	Underwood Clinic P.C.	Underwood	UND	RN, NP
208.	United Day Nursing, Inc	Grand Forks	UND	RN
209.	University Counseling Center	Grand Forks	UND	RN
210.	Upper Missouri District Health	Williston	U of Mary	RN
211.	Urgent Med	Fargo	NDSU	NP
212.	Valley Community Health Care	Larimore	UND	RN
213.	Valley Community Health Care	Grand Forks	UND	RN
214.	Valley Eldercare	Grand Forks	LRSC	PN
215.	Valley Bone & Joint	Grand Forks	UND	RN
216.	Valley Health	Grand Forks	LRSC	PN
217.	Valley Memorial Homes	Grand Forks	UND	RN
218.	Veterans Affairs Medical Center	Fargo	Concordia College, Moorhead, MN; NDSU; UND	RN, NP
219.	Vibra Hospital	Mandan	BSC; U of Mary; NDSCS	PN, RN
220.	Villa Maria	Fargo	NDSCS; NDSU	PN
221.	Viscito Family Medicine	Grand Forks	UND	RN
222.	Volunteer Caregiver Exchange	Bismarck	U of Mary	RN
223.	Walsh County Health Dept.	Grafton	UND	RN
224.	Walsh County Public Health	Grafton	LRSC	RN
225.	WelCore Health	Grand Forks	UND	RN
226.	Wells County Health Unit	Harvey	BSC; MSU	PN, RN

227.	West Central Human Services	Bismarck	U of Mary	RN
222	Center	N.A. 11	III. (AA.	ND
228.	West River Health Services Mott	Mott	U of Mary	NP
	Clinic			
229.	West River Regional Medical	Hettinger	DSU; U of Mary; UND	PN, RN, NP
	Center	_	·	
230.	Williams County Correction	Williston	WSC	RN
	Center			
231.	Wonder Years	Grand Forks	UND	NP
232.	Wishek Hospital Clinic	Wishek	U of Mary	NP
	Association		,	
233.	Zion United Methodist Church	Grand Forks	UND	RN



The ND Board of Nursing requires each approved nursing education program to submit a comprehensive annual report. All annual program data submitted is reviewed and evaluated for compliance with NDAC Article 54-03.2 Standards for Nursing Education Programs. Required data submitted by program nurse administrators for the comprehensive annual nursing education report aligns with U.S. Department of Education requirements for ND Board of Nursing recognition as a nationally accredited agency for approval of nurse education in North Dakota.

According to *NDAC Section 54-03.2-07-09 (2a.)* ND Board of Nursing approved nursing education programs are reevaluated at a minimum of every five years to ensure compliance with the standards for nursing education. A program that holds national nursing accreditation may seek the Board's approval through a paper survey process if the program received full approval following an onsite survey of no more than five years prior, if quality indicators remain constant as evidenced by the information provided in the NDBON Annual Nursing Education Report submission, and NCLEX pass rate for first-time test takers has remained above 80% in three of the last four years. If a program does not hold national nursing accreditation, an onsite survey is required every five years. Survey information and Board related actions are described in this section of the report.

Statistical data detailed in this report includes each nursing education program's: 1) Progress toward achievement of stated program objectives 2) Qualifications and major responsibilities of the nurse administrator and each faculty member 3) Current enrollment by class and student-teacher ratios 4) Number of admissions per year for the past five years 6) Number of graduates per year for past five years 7) Curriculum plan 8) Descriptions of resources and facilities, clinical areas and contractual arrangements.

A table within this report provides comprehensive information regarding practice facilities utilized by each of the programs. Performance of students on state board examinations is monitored by the ND Board of Nursing quarterly through NCLEX® reports provided by National Council of State Boards (NCSBN®) Pearson VUE Reports. The past five-year NCLEX® statistics are included in the report. The report also includes quarterly data submitted by programs utilizing NDAC 54-03.2-04-08.1 Faculty Developmental Program during the fiscal year. The Faculty Developmental Program rules allow programs with Board approval to utilize baccalaureate prepared faculty who are continuously enrolled and progressing in a graduate nursing education program. Programs may have up to fifteen percent of faculty full-time equivalents or one faculty full-time equivalent for a program with seven or fewer faculty who are academically unqualified per NDAC.

Each nursing education program is required to submit a current academic year course catalog. This report includes information throughout that verifies the collection of a current academic year course catalog from each of the nursing education programs. Information verified using the course catalog and referred to within the report includes but is not limited to: national nursing accreditation, student and academic policies, clinical policies including immunization, background check policies, courses, library resources and admission, progression and graduation policies and curriculum design.

A student handbook or program brochure that includes student policies for selection, progression (promotion) and graduation was provided with each program's annual report data and policies and procedures were reviewed and verified. Each program also provided an explanation of the way the program safeguards student health and safety within their report submission and procedures for the safety and wellbeing of enrolled students was reviewed and verified. Finally, each program submitted yearly fiscal budget information that was reviewed for comparison with the most recent survey report and programmatic change requests as applicable.

The following narrative includes budgetary details provided by each program and program related Board actions for the fiscal year including major programmatic changes and notifications, innovative nursing projects, program surveys and/or compliance reports. To request further information, please contact the ND Board of Nursing at contactus@ndbon.org.

DAKOTA NURSING PROGRAM CONSORTIUM

Programs: Certificate Practical Nurse and Associate of Science Registered Nurse located at the following colleges: Bismarck State College, Bismarck, ND; Lake Region State College, Devils Lake, ND; Dakota College at Bottineau, Bottineau, ND; and Williston State College, Williston, ND.

Nurse Administrator: Julie Traynor, MS, RN Site Program Directors:

- Bismarck State College: Andrea Paulson, MSN, RN, CNE
- Lake Region State College: Karen Clementich, MS, RN
- Williston State College: Gail Raasakka, MSN, RN, CNE
- Dakota College at Bottineau: Dawn Romfo, MSN, RN

Major Programmatic Change Requests and Notifications in compliance with NDAC 54-03.2-06-02:

- October 2018 the Board approved Dakota Nursing Program Consortium, Bismarck State College, Certificate Practical Nurse Program request to add a program site in Hettinger, ND.
- January 2019 the Board approved the staff request for an extension of approval of the Dakota Nursing Program consortium, certificate practical nurse and associate degree registered nurse programs through July 2019 to accommodate 2018-2019 board meeting schedule changes.
- April 2019 the Board reviewed a notification of the fall 2019 planned resumption of a program satellite site previously established in Rugby, ND from Dakota Nursing Program (DNP) Consortium, Dakota College at Bottineau (DCB), Certificate Practical Nurse Program.

Program Survey/Compliance Reports:

 April 2019 the Board found the Dakota Nursing Program Consortium, Certificate Practical Nurse and Associate Degree Registered Nurse Education Programs in substantial compliance with NDAC 54-03.2. Standards for Nursing Education Programs; and granted full approval through April 2024; and required an onsite survey of the Dakota Nursing Program Consortium, Certificate Practical Nurse and Associate Degree Registered Nurse Education Programs Spring 2024.

Budget Overview: The certificate practical nurse and associate of science nurse budgets for each partner college are combined for this report.

- BSC-Overall Total PN & ADN: \$613,425. Salary \$508,090. Operations \$105,335. No capital expenditures reported.
- LRSC-Overall Total PN & ADN: \$1,078,174. Salary \$944,004. Operations \$133,456. No capital expenditures reported.
- DCB-Overall Total PN & ADN: \$1,059,239. Salary \$752,983. Operations \$306,256. No capital expenditures reported.
- WSC-Overall Total PN & ADN: \$501,333. Salary \$422,713. Operations \$60,189. No capital expenditures reported.

Comments: Dakota Nursing Program Consortium consists of four college partners that each have a certificate practical nurse and associate degree registered nurse program at their institution for a total of eight nursing education programs. In addition to the programs being available in each of the partner College communities, Dakota Nursing Program Consortium offers their programs via satellite sites in many rural communities throughout the state. The practical nurse program has satellite sites in Ashley, Hazen, Harvey, Valley City, Rugby, Minot, Mayville, Grand Forks, Tioga, Garrison and Fort Berthold. The Associate degree program has satellite sites in Harvey, Valley City, Minot, Mayville, Grand Forks and Fort Berthold. During this FY Dakota Nursing Program Consortium added additional practical nurse program satellite sites in Hettinger and Rugby (resumption).

DICKINSON STATE UNIVERSITY

Programs: Associate in Applied Science in Practical Nursing (AASPN) and Bachelor of Science in Nursing Completion (practical nurse to registered nurse) located in Dickinson, ND.

Nurse Administrator: Cheryl Lantz, PhD, RN, CNE

Major Programmatic Change Requests and Notifications in compliance with NDAC 54-03.2-06-02:

- October 2018 the Board reviewed a notification from Dickinson State University, Provost/ Vice President of Academic Affairs-Student Affairs, Dr. Carmen Wilson regarding a change in Department of Nursing, Associate Practical and Baccalaureate Nurse Programs administration. Dr. Mary Anne Marsh, Chair of the Department of Nursing retired from the position of the programs' Nurse Administrator as of June 30, 2018. Dr. Cheryl Lantz was appointed to the position on July 16, 2018.
- April 2019 the Board approved the request for deletion of course NURS298a for Dickinson State University (DSU), Department of Nursing, Associate of Applied Science Practical Nurse Program.
- April 2019 the Board approved the request for a change to end of Program Student Learning Outcomes (EPSLOS) for the Dickinson State University (DSU), Department of Nursing (DON), Baccalaureate (BSN) Program.

Program Survey/Compliance Reports: None. The most recent ND Board of Nursing program survey was a paper/interim survey conducted in October 2016, with the Board granting program approval through November 2021. The next program survey is scheduled to be on-site in fall 2021.

Budget Overview: The associate in applied science in practical nursing and Bachelor of Science completion program budgets are combined for this report since separate budgets do not exist for the Department of Nursing.

• Overall Total: \$863,335. Salaries: \$834,295. Operations \$29,040. No capital expenditures reported.

MINOT STATE UNIVERSITY

Program: Bachelor of Science in Nursing located in Minot, ND.

Nurse Administrator: Nicola Roed, DNP, RN, CNE

Major Programmatic Change Requests and Notifications in compliance with NDAC 54-03.2-06-02:

None

Program Survey/Compliance Reports: None. The most recent ND Board of Nursing program survey was an on-site survey conducted in March 2016, with the Board granting program approval through March 2021. The next program survey is a paper/interim survey scheduled to be in January 2021.

Budget Overview:

Overall Total: \$1,210,551. Salaries: \$1,184,655. Operations \$25,896. No capital expenditures reported.

NORTH DAKOTA STATE COLLEGE OF SCIENCE

Programs: Associate in Applied Science Practical Nursing (AASPN) and Associate in Science in Nursing (ASN) Completion located in Wahpeton, ND.

Nurse Administrator: Barbara Diederick, MSN, RN

Major Programmatic Change Requests and Notifications in compliance with NDAC 54-03.2-06-02:

 April 2019 the Board approved a request for an enrollment increase from 0 to 24 students beginning Fall 2019 for the North Dakota State College of Science (NDSCS), Associate of Applied Science Registered Nurse Program.

Program Survey/Compliance Reports:

 None. The most recent ND Board of Nursing program survey was a paper/interim survey conducted in May 2016, with the Board granting program approval through May 2021. The next program survey is scheduled to be on-site in spring 2021.

Budget Overview: The associate in applied science practical nursing and associate in science nursing completion program budgets are combined for this report since separate budgets do not exist for the Department of Nursing.

Overall Total: \$1,268,092. Salaries: \$1,129,332. Operations \$86,760. Capital expenditures \$52,000.

NORTH DAKOTA STATE UNIVERSITY

Program: Bachelor of Science in Nursing (BSN), LPN to BSN, BSN to Doctor of Nursing Practice (DNP), Family Nurse Practitioner with sites located in Fargo, and Bismarck, ND.

Nurse Administrator: Carla Gross, PhD, RN

Bismarck Site Program Director: Wendy Kopp, PhD, RN-BC

Major Programmatic Change Request and Notifications in compliance with NDAC 54-03.2-06-02:

None

Program Survey/Compliance Reports:

 None. The most recent ND Board of Nursing program survey was a paper/interim survey conducted in May 2017, with the Board granting program approval through May 2022. The next program survey is scheduled to be on-site in spring 2022.

Budget Overview: The baccalaureate and Doctor of Nursing practice program budgets are combined for this report since separate budgets do not exist for the School of Nursing. The operations budget does not include student fees or development funds.

Overall Total: \$5,906,920. Salaries: \$5,425,675. Operations \$481,245. No capital expenditures reported.

RASMUSSEN COLLEGE

Program: Bachelor of Science in Nursing (BSN), Traditional and Second Degree Accelerated Bachelor of Science in Nursing (A-BSN) located in Fargo, ND.

Nurse Administrator: Robert Muster, PhD, RN through August 10, 2018; Allyson Hopperstad, DNP, RN through December 3, 2018; Erica Evans, DNP, RN

Major Programmatic Change Requests and Notifications in compliance with NDAC 54-03.2-06-02:

- October 2018 the Board reviewed a notification from Rasmussen College, School of Nursing Vice President, Dr. Joan Rich and Interim Regional Dean of Nursing, Ms. Alexandra Torres regarding a change in Nurse Administrator for the Baccalaureate Program, Fargo, ND site. Dr. Robert Muster resigned from his position at the College effective August 10, 2018. Dr. Allyson Hopperstad was appointed as Interim Dean of Nursing/Fargo site Nurse Administrator effective August 13, 2018. Dr. Hopperstad will be responsible for Program administration until Ms. Erica Evans doctorate degree is conferred at which time, she will assume the Dean of Nursing/Nurse Administrator position permanently for the Fargo, ND site.
- October 2018 the Board approved a request from Rasmussen College, Baccalaureate Program for a Change in Overall Credit Hours for Program Completion and Overall Curriculum Design Revisions.
- January 2019 the Board reviewed a notification from Rasmussen College, School of Nursing Vice President, Dr. Joan Rich regarding a change in Nurse Administrator for the Baccalaureate Program, Fargo, ND site. Dr. Erica Evans has been appointed Associate Dean of Nursing/ Fargo site Nurse Administrator effective December 3, 2018 replacing Dr. Allyson Hopperstad, Interim Dean of Nursing/Fargo site Nurse Administrator.

Program Survey/Compliance and Progress Reports:

- July 2018 the Board found the Rasmussen College baccalaureate degree nursing education
 program in substantial; granted continued initial approval of the program until July 2019; required an
 onsite survey in May 2019; required a progress report by December 21, 2018 demonstrating
 continued alignment of implementation plans.
- January 2019 the Board Found the progress report submitted by Rasmussen College, School of Nursing, baccalaureate degree nursing education program nurse administrator addressing issues of met progressing with NDAC 54-03.2 Standards for nursing education programs: Section 54-03.2-02-05. Nursing education program evaluation. Section 54-03.2-04-01. Faculty responsibilities. Section 54-03.2-04-02. Faculty policies. Section 54-03.2-05-01. Student policies. continue to be met progressing; and found the program to continue to be in substantial compliance with NDAC 54-03.2; and next follow-up of NDBON approved program implementation plans to be the May 2019 onsite survey required for continued initial approval.

Budget Overview:

- Overall Total: \$495,000. Salaries: \$300,000. Operations \$113,000. Capital expenditures \$82,000.
- This is the second FY budget figures provided by the program, since the program was granted initial approval in July 2017.

Comments: In January 2017 Rasmussen College, SON submitted NDBON required documents for review in support of opening a new baccalaureate nursing education program at the College's Fargo, ND campus. An onsite survey was conducted by Board staff in June 2017 and the program was granted initial approval by the Board July 2017. Compliance and progress reports submitted during FY 2017-2018 and FY 2018-2019 have demonstrated alignment with proposed plans and adequate resources to achieve program outcomes. An onsite survey for continued initial approval was conducted in May 2019. Survey findings will be brought to the Board for review and consideration of continued initial approval.

SITTING BULL COLLEGE

Programs: Associate of Science Practical Nurse (ASPN) located in Fort Yates, ND.

Nurse Administrator: D'Arlyn Bauer, PhD, RN

Major Programmatic Change Requests and Notifications in compliance with NDAC 54-03.2-06-02:

 January 2019 the Board approved the request for the addition of a new course, and deletion of current course for Sitting Bull College, Division of Nursing, associate degree practical nurse program.

Program Survey/Compliance Reports:

- July 2018 the Board found the compliance report submitted by Sitting Bull College associate degree
 practical nurse program addressing the issues of partial compliance to be partially met; found
 program in substantial compliance; continued full approval until November 2020; required onsite
 survey Fall 2020; and required a compliance report by July 10, 2019 to address issue of partial
 compliance.
- The most recent ND Board of Nursing program survey was an onsite survey conducted in November 2015, with the Board granting program approval through November 2020. The next program survey is scheduled to be on-site in fall 2019.

Budget Overview: The ASPN program is funded primarily through grants. The Native American Career and Technical Education Program [NACTEP] grant provides most of the funding for salaries and supplies. Additional funding comes from Title II, general funds, academics, student fees, and the state of North Dakota through the Higher Education budget for the Nursing Consortium.

Overall Total: \$128,019. Salaries: \$115,625. Operations \$12,394. No capital expenditures reported.

Comments: The most recent program survey in November 2015 revealed the need for additional support staff and faculty to ensure program sustainability and promote growth. Although open positions have been advertised since fall 2016, there has been limited hiring success. A succession plan completed by the nurse administrator FY 2016-2017 included planned retirement dates for the current nurse administrator and faculty member. Pending retirements will require the program to secure qualified individuals by fall 2019, or the College will face difficult decisions regarding continuation of the program in the future.

UNITED TRIBES TECHNICAL COLLEGE

Programs: Associate of Applied Science (AASPN) located in Bismarck, ND.

Nurse Administrator: Jan Lynch, MSN, RN through December 2018; Interim D'Arlyn Bauer, PhD, RN through May 10, 2019

Major Programmatic Change Requests and Notifications in compliance with NDAC 54-03.2-06-02:

- December 2018 the Board approved the notification and plan from United Tribes Technical College for voluntary closure of the associate degree practical nurse program effective May 10, 2019 upon graduation of the last class enrolled; and approved the use of baccalaureate prepared nurse faculty to complete teach-out plan if needed in accordance with NDAC. If a qualified nurse administrator and sufficient qualified faculty are unable to be secured to ensure the last class enrolled is able to complete degree requirements for graduation, UTTC will provide the NDBON with the plan to transfer those students to other board-approved nursing education programs according to NDAC no later than January 17, 2019.
- April 2019 the Board reviewed an update from Dr. D'Arlyn Bauer regarding the teach-out plan for United Tribes Technical College, Department of Nursing, Associate Degree Practical Nursing Program.

Program Survey/Compliance Reports:

- October 2018 the Board found the United Tribes Technical College associate degree practical nurse education program in substantial compliance; granted full approval through October 2023; required an onsite survey fall 2023.
- January 2019 the Board found the report provided by United Tribes Technical College, Department of Nursing, associate degree practical nurse program as a condition of the request for voluntary closure addressed all mandatory requirements and conditions related to NDAC; found the program in substantial compliance with NDAC; continued approval of the United Tribes Technical College, Department of Nursing, associate degree practical nurse program until May 10, 2019; required the program's nurse administrator and college administrative officials to continue to meet the requirements and conditions outlined in the December 27, 2018 letter during the teach out phase of the program closure.

Budget Overview:

Overall Total: \$268,376. Salaries: \$261,122. Operations \$7,254. No capital expenditures reported.

Comments: United Tribes Technical College, AASPN program was placed on conditional approval status in November 2016 following completion of the Paper/Interim program Survey. Board surveyors completed an onsite survey of the program in April 2017 and in May 2017 the Board granted the program continued conditional approval through July of 2017, requiring a compliance report due July 2017. The Board granted the program continued conditional approval through September 2018 with an onsite focused survey conducted in August 2018. The program was granted full approval in October 2018. In December 2018 the Board was notified of the College Board's desire to seek voluntary closure of the program. The program ceased operation after May 10, 2019.

UNIVERSITY OF JAMESTOWN

Program: Bachelor of Science in Nursing (BSN) located in Jamestown, ND.

Nurse Administrator: Kimberly Ash, MS, RN, CNE

Major Programmatic Change Requests and Notifications in compliance with NDAC 54-03.2-06-02:

- July 2018 the Board reviewed the notification from the University of Jamestown, Department of Nursing, Baccalaureate Program Nurse Administrator Dr. Jacqueline Mangnall and University of Jamestown Provost Dr. Paul Olson regarding a change in program administration. Dr. Mangnall retired from the position of Nurse Administrator and Ms. Kimberly Ash was appointed to the position on June 1, 2018. Ms. Ash has been accepted to a Doctor of Nursing Practice program and will begin fall 2018.
- October 2018 the Board reviewed the notification from the University of Jamestown, Department of Nursing (DON), Baccalaureate Program Nurse Administrator regarding the Commission on Collegiate Nursing Education (CCNE) action granting continued accreditation through June 30, 2023 as a result of the September 2017 onsite visit which identified no compliance concerns. The decision was made by the Commission at their May 2018 meeting.
- January 2019 the Board reviewed the notification from the University of Jamestown, Department of Nursing (DON), Baccalaureate Program Nurse Administrator regarding the voluntary withdrawal from the Accreditation Commission for Education in Nursing (ACEN) effective November 23, 2018. The University sought and was granted continued accreditation by the Commission on Collegiate Nursing Education (CCNE) through June 30, 2023 following the September 2017 onsite visit.
- April 2019 the Board reviewed the notification regarding the national nursing accreditation update from University of Jamestown, Department of Nursing (DON), Baccalaureate Program.

Program Survey/Compliance Reports: None. The most recent ND Board of Nursing program survey was an on-site focused survey conducted in March 2015, following an onsite survey conducted in November 2014. The Board granted program approval through November 2019 following the onsite survey and reaffirmed that approval after the March 2015 focused survey. The next program survey is a paper/interim survey scheduled to be in fall 2019.

Budget Overview:

• Overall Total: \$694,293. Salaries: \$634,634. Operations \$18,969. Capital expenditures reported at \$40.690.

UNIVERSITY OF MARY

Program: Bachelor of Science in Nursing (BSN), LPN to BSN Completion, accelerated 2nd Degree BSN, BSN to Doctor of Nursing Practice (DNP), Family Nurse Practitioner located in Bismarck, ND.

Nurse Administrator: Glenda Reemts, PhD, RN

Major Programmatic Change Requests and Notifications in compliance with NDAC 54-03.2-06-02:

- January 2019 the Board approved the request for overall curriculum design revisions for University of Mary, School of Health Sciences, Division of Nursing, Doctor of Nursing Practice, Family Nurse Practitioner Program.
- April 2019 the Board approved the request for a change to overall credit hours from 127 to 128 and for overall curriculum design revisions for University of Mary, School of Health Sciences, Division of Nursing, Baccalaureate Programs.

Program Survey/Compliance Reports:

 None. The most recent ND Board of Nursing program survey was a Paper/Interim survey conducted in January 2017, with the Board granting program approval through January 2022. The next program survey is scheduled to be on-site in fall 2021.

Budget Overview: The budgets for the University of Mary, Division of Nursing undergraduate and graduate programs were reported separately, but historically have been reported as combined for this report. The budgets were reported separately beginning FY 2016-2017.

- Overall Undergraduate Program Total: \$1,577,207. Salaries: \$1,424,254. Operations \$152,953. No capital expenditures were reported. Capital expenditures were taken from the simulation grant and not University monies.
- Overall Graduate Program Total: \$946,221. Salaries: \$896,435. Operations \$49,786. No capital
 expenditures were reported. Capital expenditures were taken from the simulation grant and not
 University monies

UNIVERSITY OF NORTH DAKOTA

Programs: Bachelor of Science in Nursing (BSN), Accelerated 2nd Degree BSN, Master of Science in Nursing (MSN), and Doctor of Nursing Practice (DNP) located in Grand Forks, ND. One MSN prelicensure specialty is offered, the Psychiatric Mental Health Nurse Practitioner. Three DNP prelicensure specialties are offered including, Adult-Gerontology Primary Care Nurse Practitioner, Nurse Anesthesia, and Family Nurse Practitioner.

Nurse Administrator: Gayle Roux, PhD, NP-C, FAAN through December 31, 2018; Diana Kostrzewski, PhD, RN

Major Programmatic Change Requests and Notifications in compliance with NDAC 54-03.2-06-02:

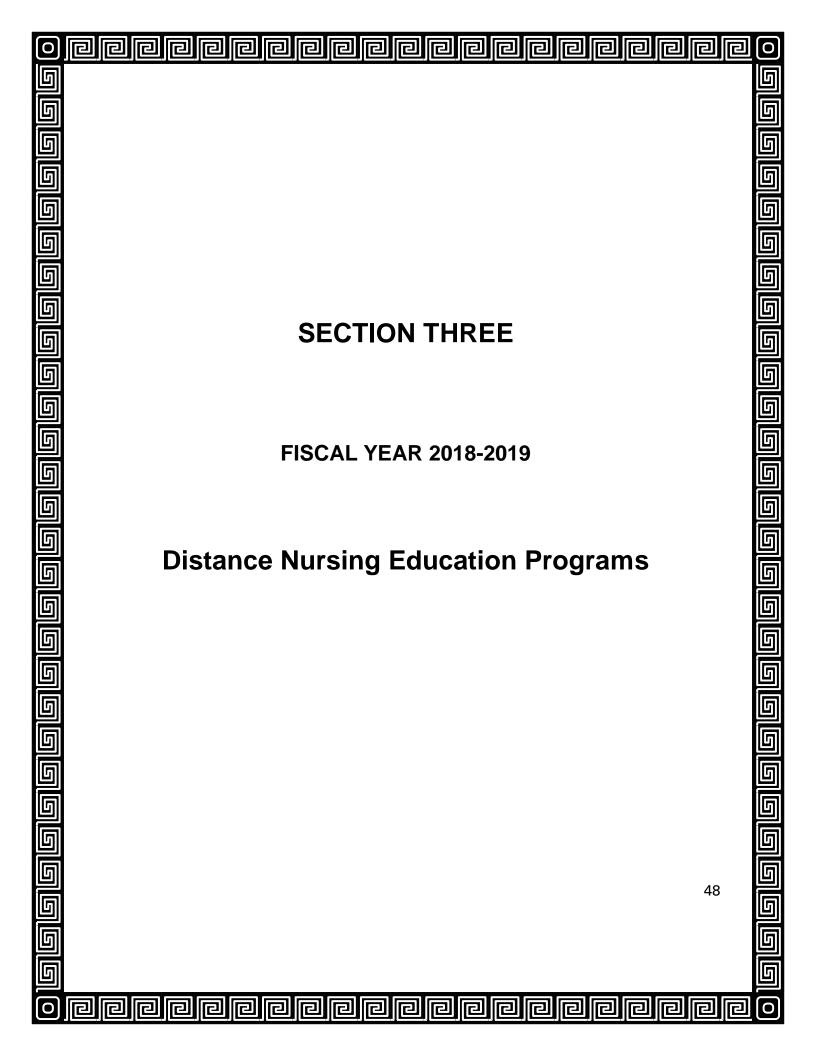
- January 2019 the Board reviewed the notification from the University of North Dakota, CNPD, Dean
 and Program Nurse Administrator Dr. Gayle Roux and Provost and VP for Academic Affairs Dr.
 Thomas DiLorenzo regarding a change in Nurse Administrator for the Baccalaureate, Masters, and
 Doctorate Degree Nursing Programs. Dr. Diana Kostrzewski has been appointed Interim Dean of
 the CNPD effective January 1, 2019.
- April 2019 the Board approved the request for enrollment increases for the Adult Gerontological Primary Care Nurse Practitioner (AGPCNP) Program from 13 to 24 students; for the Family Nurse Practitioner (FNP) Program from 42 to 66 students; for the Psychiatric Mental Health Nurse Practitioner (PMHNP) Program from 32 to 48 students beginning Fall 2019 for the University Of North Dakota (UND) College of Nursing & Professional Disciplines, Master's Degree, Nurse Practitioner Programs.

Program Survey/Compliance Reports:

• The most recent ND Board of Nursing program survey was a paper/interim survey conducted in November 2015, with the Board granting program approval through November 2020. The next program survey is scheduled to be onsite in fall 2019.

Budget Overview: Salary total includes fringe benefits. The University of North Dakota, College of Nursing and Professional Studies undergraduate and graduate budgets are combined for this report. Salary data includes fringe benefits.

• Overall Total: \$5,797,566. Salaries: \$5,526,756. Operations \$270,810. No capital expenditures reported.



DISTANCE NURSING EDUCATION PROGRAMS

CONCORDIA COLLEGE, MOORHEAD, MINNESOTA

Program: Bachelor of Arts with Nursing Major (BAN) located in Moorhead, MN.

Nurse Administrator: Jean Bokinskie, PhD, RN

Major Programmatic Change Requests and Notifications in compliance with NDAC 54-03.2-06-02:

October 2018 the Board reviewed a notification from Concordia College, Moorhead, MN,
Department of Nursing (DON), Baccalaureate Program Nurse Administrator regarding the
Commission on Collegiate Nursing Education (CCNE) action taken in August 2018 regarding
continued compliance concerns identified in the compliance report submitted in April 2017. The
Program is required to submit a follow-up report to CCNE by February 1, 2019. The Program has
continued accreditation by CCNE through June 30, 2026.

Program Survey/Compliance Reports: None. The most recent ND Board of Nursing program survey was a paper/interim survey conducted in January 2015, with the Board granting program approval through January 2020. The next program survey is scheduled to be on-site in fall 2019.

Budget Overview:

• Overall Total: \$849,767.67 Salaries: \$791,217.20 Operations \$58,550.47. No capital expenditures reported.

Comments: Concordia College, Moorhead, MN is a distance nursing education program that has requested and received in-state approval from the NDBON since 2005. The program is currently approved by the ND Board of Nursing thus is not required to seek Distance Nursing Education Program Recognition. As an approved program, Concordia College-Moorhead, MN is required to submit annual program data to the ND Board of Nursing to verify continued compliance. Concordia College is also approved by the Minnesota Board of Nursing.

FISCAL YEAR 2018-2019 RECOGNIZED DISTANCE NURSING EDUCATION PROGRAM STUDENT PLACEMENTS FOR THE PURPOSE OF COMPLETING CLINICAL PRACTICE EXPERIENCES IN NORTH DAKOTA

Dist	ance Nursing	e Nursing Education Program Recognition 2018-19		Change from 2017- 18			
	Fall 2018	Spring	Summer	Total # of	Percent of	Total	Change in
		2019	2019	Students	Students	2017-	Student
	# of			2018-2019	Per	2018	Numbers
	Students	# of	# of		Program		from 2017-
		Students	Students		Type		2018
Degree offered							
Diploma LPN	187	257	44	488	38%	529	- 41
AS, PN/AAS,PN	0	0	0	0	0%	0	No change
ADN/ASN, RN	118	274	136	528	42%	487	+41
LPN to BSN, RN							
	20	5	3	28	2.2%	28	No change
BSN, RN	22	12	8	42	3.3%	23	+19
MSN, CRNA	11	11	11	33	2.6%	36	- 3
MSN, APRN							
FNP/NNP							
WHNP/PMH							
AGPC	37	46	52	135	11%	87	+48
MSN, CNM	0	0	0	0	0%	5	- 5
DNP, FNP	4	6	7	17	1.3%	11	+6
TOTAL	394	611	250	1271		1216	+55

^{*}Note that Concordia College, Moorhead, MN is approved by the ND Board of Nursing. Therefore, Concordia College nursing students are not included in the above figures. Also note majority of students placed were ND residents.

RECOGNIZED DISTANCE NURSING EDUCATION REFRESHER COURSE STUDENT PLACEMENTS

Distance	Education Refres	her Course Recogr	nition 2018-2019				
	Fall 2018	Spring 2019	Summer 2019	Total			
		Number of Students					
LPN	0	0	0	0			
RN	0	0	0	0			
TOTAL	0	0	0	0			

FY 2018-2019 Distance Nursing Education Program Recognitions

The following are the distance nursing education programs recognized by the ND Board of Nursing for **FY 2018-2019** (fall, spring, and summer semesters) for the purpose of utilization of ND clinical sites and preceptors for student clinical practice experiences.

- 1. Ball State University, Muncie, IN: MSN Nurse Practitioner (APRN) programs
- 2. Bethel University, Arden Hills, MN: MSN Nurse Midwife (APRN) program
- 3. Bemidji State University, Bemidji, MN: BSN (RN) program
- 4. Bradley University, Peoria, IL: MSN Nurse Practitioner (APRN) programs
- 5. Chamberlain University, Downers Grove, IL: MSN Nurse Practitioner (APRN) programs
- 6. Concordia University Wisconsin, Mequon, WI: MSN Nurse Practitioner (APRN) program
- 7. Creighton University, Omaha, NE: MSN Nurse Practitioner (APRN) programs
- 8. East Carolina University, Greenville, NC: MSN and DNP Nurse Practitioner (APRN) programs
- 9. Eastern Kentucky University, Richmond, KY: MSN and DNP Nurse Practitioner (APRN) programs
- 10. Frontier Nursing University, Hyden, KY: MSN Nurse Practitioner (APRN) programs
- 11. Georgetown University, Washington, DC: MSN Nurse Practitioner (APRN) programs
- 12. Graceland University, Lamoni, IA & Independence, MO: MSN Nurse Practitioner (APRN) programs
- 13. Indiana State University, Terre Haute, IN: BSN (RN) programs
- 14. Johns Hopkins University, Baltimore, MD: MSN and DNP Nurse Practitioner programs
- 15. Lake Area Technical Institute, Watertown, SD: Diploma (PN) program
- 16. Maryville University, St. Louis, MO: MSN Nurse Practitioner (APRN) programs
- 17. Minnesota State Community and Technical College, Moorhead, MN: Diploma Practical Nurse (PN) and Associate Degree (ADN) (RN) programs
- 18. Mount Marty College, Sioux Falls, SD: MSN Nurse Anesthesia (CRNA) and Nurse Practitioner (APRN) programs
- 19. Northland Community and Technical College, East Grand Forks, MN: Diploma (PN) and ADN (RN) programs
- 20. Presentation College, Aberdeen, SD: LPN to BSN (RN) and Baccalaureate programs
- 21. Rasmussen College, Moorhead Campus, Moorhead, MN: PN and ADN (RN) programs
- 22. Rush University, Chicago, IL: DNP Clinical Nurse Specialist and Nurse Practitioner (APRN) programs
- 23. Simmons College, Boston, MA: MSN Nurse Practitioner (APRN) program
- 24. South Dakota State University, Brookings, SD: BSN (RN) program
- 25. South University, Savannah, GA: MSN, Nurse Practitioner (APRN) program
- 26. Spring Arbor University, Spring Arbor, MI: MSN Nurse Practitioner (APRN) programs
- 27. Texas Wesleyan University, Ft. Worth, TX: MSN Nurse Anesthesia (APRN) program
- 28. The College of St. Scholastica, Duluth, MN: BSN (RN) and MSN Nurse Practitioner (APRN) programs
- 29. University of Cincinnati, Cincinnati, OH: MSN Nurse Practitioner (APRN) programs
- University of Minnesota, Minneapolis, MN: DNP Nurse Practitioner (APRN) and BSN (RN) programs
- 31. University of Missouri, Kansas City, Kansas City, MS: MSN Nurse Practitioner (APRN) programs
- 32. University of South Alabama, Mobile, AL: BSN to DNP and MSN Nurse Practitioner (APRN) programs
- 33. Vanderbilt University, Nashville, TN: MSN Nurse Practitioner (APRN) programs
- 34. Walden University, Minneapolis, MN: MSN Nurse Practitioner (APRN) programs

There were no distance nursing refresher courses recognized by the ND Board of Nursing for FY 2018-2019.